# CITY OF SANTA BARBARA



## **RECOMMENDED**

# SCHEDULE OF CITY PENALTIES, FEES AND SERVICE CHARGES

Fiscal Year 2026



## **CITY OF SANTA BARBARA**

## **RECOMMENDED**

# SCHEDULE OF PENALTIES, FEES AND SERVICES CHARGES

## Fiscal Year 2026

## TABLE OF CONTENTS

Airport	1
Community Development	5
Fire Department	27
Library	37
Parks and Recreation	41
Police Department	78
PW - Downtown Parking Fees	93
PW - Engineering Land Development & Real Property Fees	97
PW - Sewer Rates and Fees	108
PW - Water Rates and Fees	118
PW - Water / Wastewater Capacity Charges & Policies	136
Sustainability & Resilience	141
Waterfront	146
Other City Fees	
Commercial Cannabis Businesses	157
City Clerk Fees	158
City TV Video Duplication Fees	160
Finance Administrative Fees	161
Human Resources Fees	163

# AIRPORT COMMERCIAL GROUND TRANSPORTATION PROGRAM FEE SCHEDULE

The Santa Barbara Airport Commercial Ground Transportation Program, as set forth in SBMC Chapter 18.08.065, was adopted by City Council on July 25, 2017. The program establishes a permitting system, with associated rules, regulations, fees, and procedures for all types of commercial ground transportation operators that serve the Airport.

Ground Transportation Providers have the option to pay Annual, 30-Day or Daily Permit Fees.

The fee schedule for the Commercial Ground Transportation Program shall be as follows:

Туре	Annual Permit	30-day Permit	Daily Permit Fee	Permit Replacement fee	Pickup or Drop-off Fee <sup>1</sup> < 10 Passengers	Pickup or Drop-off Fee <sup>1</sup> 10-24 Passengers	Pickup or Drop-off Fee <sup>1</sup> or > 24 Passengers	AVI <sup>2</sup>
On-demand Taxi	\$1275/ vehicle <sup>3</sup>	\$110	\$50.00	\$25.00	n/a	n/a	n/a	At Cost
Prearranged Taxi, Bus, Shuttle, Limo, Courtesy Vehicle	\$150/ company + \$75 for each additional vehicle	\$110	\$50.00	\$25.00	\$3.50	\$5.50	\$8.25	At Cost
Courier	\$150/ company + \$75 for each additional	\$110	\$50.00	\$25.00	n/a	n/a	n/a	At Cost
Rideshare (Uber/Lyft)	\$150/ company	n/a	n/a	n/a	\$3.50	n/a	n/a	

 $<sup>^1\</sup>mathrm{Per}$  prearranged passenger pick or drop-off at the Airline Terminal assessed on all operators except ondemand taxicabs.

**Commented [KV1]:** No Airport Department Fee Schedule Changes for FY2026

<sup>&</sup>lt;sup>2</sup>Automatic Vehicle Identification (AVI) system that may be required to track vehicles on Airport roadways and parking facilities.

<sup>&</sup>lt;sup>3</sup>Annual fee may be paid quarterly in the amount of \$318.75 per vehicle.

#### **AIRPORT PARKING FEES**

The Airport is an Enterprise Fund, generating revenue from user fees and property rentals for the operation and maintenance of the Airport. Revenues from the public parking facilities at the Airport contribute to the revenue base of the Airport to defray operating expenses.

The rates for public parking facilities at the Santa Barbara Municipal Airport shall be as follows:

SHORT-T	ERM LOT
0-15 minutes	Free
16 minutes – 1 hour	\$3.00
Each additional hour or fraction thereof	\$3.00
Maximum – 24 hours	\$30.00

LONG-TERM LOT		ECONOMY/OVERFLOW LOT		
0-1 hour	\$3.00	0-1 hour	\$3.00	
Each additional hour or fraction thereof	\$3.00	Each additional hour or fraction thereof	\$3.00	
Maximum 24 hours	\$21.00	Maximum 24 hours	\$18.00	

Signs shall be posted reflecting these rates.

#### Airport Department Permit Fees

The SBMC Chapter 18.08.030 states that It is unlawful for any person to engage in any business or commercial activity or provide any service on the Airport unless such person has a fixed place of business or a specific operating area assigned by the Airport Director on the Airport which is occupied by virtue of a lease, operating permit, license or rental agreement with the City of Santa Barbara permitting such activity, as recommended by the Airport Commission, and as required and approved, if necessary, by the City Council. (Ord. 5557, 2011; Ord. 5203, 2001; Ord. 4242, 1983; Ord. 3480 §2,1971)

The fee schedule for the Airport Permits shall be as follows:

Type	Annual Permit	Daily Permit
Special Event <sup>1</sup>	N/A	\$300
Aviation Commercial Activity Permit <sup>2</sup>	\$650	N/A
Aviation Non-commercial Activity Permit <sup>3</sup>	\$650	N/A

<sup>&</sup>lt;sup>1</sup> A Special Event is defined as meeting any of the following criteria:

- Road closures, use of airport streets
- Tickets for entry or participant fees
- Requiring security or law enforcement
- 75 or more attendees
- Erection of fencing, tents, stages, barricades, booths, or other structures
- Use of sound amplification equipment
- · Service of alcoholic beverages
- Use of any facilities on Airport Property

#### <sup>2</sup> An Aviation Commercial Activity is defined as:

 An Aeronautical Activity conducted by an entity or person for the purpose of securing earnings, income, compensation, or profit, whether or not such objective(s) is accomplished. (Examples include but are not limited to; Independent Flight Training Operator, Independent Aircraft Detailer or Washer, Independent Aircraft Maintenance or GSE Operator, Independent Avionics or Instrument Maintenance Operator, etc.)

 An Aeronautical Activity conducted by an entity or person that is not for profit. (Examples include but are not limited to Fly-ins, Flying Clubs, Air Shows, etc.)

<sup>&</sup>lt;sup>3</sup> An Aviation Non-commercial Activity is defined as:

Commercial Filming/Photoshoot)			
Type Daily Permit			
Feature/TV/Commercial/Movie Filming (1-20 cast & crew)	\$1,300.00		
Feature/TV/Commercial/Movie Filming (21+ cast & crew)	\$2,500.00		
Commercial Photoshoot	\$1,200.00		
Monitoring Fee⁴	\$113.00/hour		

<sup>&</sup>lt;sup>4</sup> Based on security requirements as determined by the scope of the permit application. The monitoring fee shall be added for the duration of the filming/photoshoot hours that are in the Air Operations Area (AOA).

#### COMMUNITY DEVELOPMENT DEPARTMENT PLANNING, AND BUILDING AND SAFETY FEES

The increased fees and charges, set forth in Sections 1, 2 and 3 hereof, shall become effective not less than sixty (60) days after final adoption of the resolution approving such fees and charges.

The City's Community Development Department provides important services to the public in the areas of construction safety, planning, housing, and land use. The department has four divisions: Planning, Building and Safety, Housing and Human Services, and Administration, as well as numerous boards and committees.

The Community Development Director, or staff designee, will make the final calculation and determination of required fees specific to each project. Some services are charged based on hourly rates with a required deposit. For site development, activities areas, or combination of structures and/or site changes, the fee per square footage is not limited to the building area, and may involve the site area as determined by staff.

In addition to the base fee amounts listed below, there are additional fees that are applied. A Cashier Services fee is applied to transactions of more than \$200, a Records Management fee is applied to most fees listed in Section 1 (Planning Division Fees) and Section 2 (Building and Safety Fees), a Technology Fee is applied to building permit fees, and a Growth Management fee is applied to building projects that create new square footage or the demolition and rebuilding of existing square footage. The current fee amounts for these items can be found in Section 3 (Other Fees).

#### **SECTION 1. PLANNING DIVISION FEES**

#### **GENERAL INFORMATION**

- In addition to the base fees listed below, a Cashier Services fee of \$17 is applied to each transaction of more than \$200, and a 7% Records Management fee is applied to most Planning Division fees
- Fees for projects involving alterations and additions are calculated by determining the alteration fee and addition fee based on square footage totals and applying the higher fee.
- Projects involving multiple main buildings or phased improvements may require separate fees for review of each building.
- For new mixed-use projects, calculate fees for both residential and non-residential elements and charge both fees; for alterations/additions to mixed-use projects, charge the greater of either the residential or non-residential fee.
- All other services not specifically identified in the fee schedule will be charged at the applicable hourly rate.

#### **APPEALS**

The filing fee for an appeal of a decision by the following review bodies is below. Note that appeals to City Council must be filed with the City Clerk's Office; all other appeals must be filed with the Planning Division.

	Current Fee	Proposed Fee
Historic Landmarks Commission to City Council	\$1,095	\$1,149
2. Architectural Board of Review to City Council	\$1,095	\$1,149
3. Single Family Design Board to Planning Commission	\$1,095	\$1,149
4. Planning Commission to City Council*	\$1,095	\$1,149
5. Sign Committee to ABR or HLC	\$434	\$455
6. Staff Hearing Officer to Planning Commission*	\$1,095	\$1,149
7. Community Development Director to Planning Commission	\$1,095	\$1,149
* No Appeal fee charged for projects involving only a Coastal Development Permit		
DESIGN REVIEW		
(Architectural Board of Review, Historic Landmarks Commission, Single Family Design Board)		
Administrative Review*		

Level one (minor; no staff research required)	\$93	\$97
Level two (multiple minor changes; staff research may be required)	\$341	\$358
Level three (multiple changes; staff research, site visit, or supervisor input required)	\$727	\$763
* Fee waived for designated Historic Resources		

#### Consent Calendar Review

Temporary uses and minor alterations (e.g., umbrellas, outdoor furniture, lighting, building colors, and equipment)	\$374	\$392
All Other Consent Projects	\$727	\$763

Description   Section					Current Fee	Proposed Fee
On lots up to 15,000 sq. ft.   \$2,286   \$3,976   \$3,070   On lots over 15,000 sq. ft.   \$1,747   \$2,331   \$2,515   \$1,747   \$2,331   \$2,515   \$1,747   \$2,331   \$2,515   \$1,600   \$1,400   \$1	Full Board / Commission Review (unless the sub	ject of a more specific fee, below):				
On lots over 15,000 sq. ft. \$1,747 \$2,391 \$2,51  Major Alterations S1,934 \$2,03  Milror Alterations S1,934 \$2,03  Upper story addition to an existing single unit residence (on any lot size) Add; \$380 \$380  Over 85% of the maximum allowed FAR (does not apply to guideline FARs) Add; \$269 \$268  Accessory Dwelling Unit and Junior Accessory Dwelling Unit (MADU; review for projects that do not meet ministerial architectural design or leteria)  JADU with Single-Unit, Residential (Includes Objective Design & Development Standards)  14 New Units \$3,000  Multi-Unit Residential (Includes Objective Design & Development Standards)  14 New Units \$5,907 \$6,208  More than 20 New Units \$5,907 \$6,208  More than 20 New Units \$2,816 \$2,958  More than 20 New Units \$2,816 \$2,958  More Alterations \$2,816 \$2,958  More Alterations \$2,816 \$2,958  More Alterations \$2,816 \$2,958  More Alterations \$4,700 \$2,868  Non-Readstatial (Includes Quipper Standards) \$3,300 \$3,868  Non-Readstatial \$3,300 \$3,800 \$3,800  Non-Readstatial \$3,300 \$3,800 \$3,800  Non-Readstatial \$3,300 \$3,800 \$3,800  Non-Readstatial \$3,300 \$3,800 \$3,800  Pre-Approved ADU Program (covers one design review hearing, per review body, for ADU pre-approval applications submitted under AB-1332; additional fees for noticing or subsequent reviews may also be required)  Telecommunications (Wireless) Facilities and Antennas:  Minor Change to Existing Facility (i.e., Eligible Facilities Request) \$4,90 \$3,90 \$3,900 \$						New
Minor Alterations					. ,	\$3,072 \$2,510
Minor Alterations						
Over 85% of the maximum allowed FAR (does not apply to guideline FARs)  Accessory Dwelling Unit and Junior Accessory Dwelling Unit (JIADU; review for projects that do not meet ministerial architectural design criteria)  JADU with Single-Unit Residential JADU with Single-Unit Residential JADU with Single-Unit Residential JADU with Two-Unit, Multi-Unit, or Mixed-Use  \$2,18  Multi-Unit Residential (Includes Objective Design & Development Standards)  1-4 New Units \$3,344 \$3,55 \$5,20 New Units \$3,338 \$3,338 \$3,388 Addition \$2,216  Major Alterations \$2,216  Major Alterations  Alterations  Non-Residential Alterations Addition Alterations  Non-Residential Alterations Addition Alterations Additions Addition Alterations Additions						\$2,030 \$1,556
Over 85% of the maximum allowed FAR (does not apply to guideline FARs)   Add:   \$269   \$28	Upper story addition to an existing single unit	residence (on any lot size)		Add:	\$380	\$399
Accessory   Dwelling Unit and Junier Accessory   Dwelling Unit (I/ADU; review for projects that do not meet ministerial architectural design criteria)	Over 85% of the maximum allowed FAR (doe:	es not apply to guideline FARs)		Add:	\$269	\$282
Multi-Unit Residential architectural design criterial	· ·	,	rojects that			
Multi-Unit Residential (Includes Objective Design & Development Standards)			ojecis triat			
Multi-Unit Residential (Includes Objective Design & Development Standards)	J/ADU with Single-Unit Residentia	al			\$1.521	\$1,597
1-4 New Units	S S S S S S S S S S S S S S S S S S S				+ )-	\$2,180
S-20 New Units	Multi-Unit Residential (Includes Objective Design &	Development Standards)				
More than 20 New Units						
Addition Major Alterations Major Alterations Minor Alterations Minor Alterations Minor Alterations Minor Alterations Minor Alterations More standard to the st					. ,	
Major Alterations					. ,	
Minor Alterations    Minor Alterations						
Non-Residential	•				. ,	
Less than 1,000 sq, ft.         \$1,318         \$3,680         \$3,555         \$3,73           1,000 - 3,000 sq, ft.         \$1,318         \$3,680         \$4,740         \$4,617           Over 3,000 sq, ft.         \$1,318         \$3,970         \$5,853         \$6,61           Over 10,000 sq, ft.         \$1,318         \$3,970         \$6,289         \$6,60           Pre-Approved ADU Program (covers one design review hearing, per review body, for ADU pre-approval applications submitted under AB-1332; additional fees for noticing or subsequent reviews may also be required)           Telecommunications (Wireless) Facilities and Antennae:           Minor Change to Existing Facility (i.e., Eligible Facilities Request)         \$485         \$50           Substantial Change to Existing Facility (per site)         \$2,705         \$2,84           New Small Wireless Facility (per site)         \$2,705         \$2,84           New Small Wireless Facility (i.e., Eligible Facilities Request)         \$859         \$90           Minor Change to Existing Facility (i.e., Eligible Facilities Request)         \$2,705         \$2,84           New Small Wireless Facility (per site)         \$365         \$90           New Telecommunications Facility (per site)         \$2,705         \$2,84           New Small Wireless Facility (per site)         \$2,705         \$2,84     <	Minor Alterations				\$2,100	\$2,200
1,000 - 3,000 sq. ft. \$1,318 \$3,680 \$4,740 \$4,970 Over 3,000 - 10,000 sq. ft. \$1,318 \$3,970 \$5,853 \$6,14 Over 10,000 sq. ft. \$1,318 \$3,970 \$5,853 \$6,14 Over 10,000 sq. ft. \$1,318 \$3,970 \$6,289 \$6,60 Over 10,000 sq. ft. \$1,400 s	· · · · · · · · · · · · · · · · · · ·	·				<u>Nev</u>
Over 3,000 - 10,000 sq. ft. \$1,318 \$3,970 \$5,853 \$6,14 Over 10,000 sq. ft. \$1,318 \$3,970 \$6,289 \$6,60 \$6,60 \$6,60 \$6,289 \$6,60 \$6,60 \$6,289 \$6,60 \$6,60 \$6,289 \$6,60 \$6,60 \$6,289 \$6,289 \$6,60 \$6,60 \$6,289 \$6,289 \$6,60 \$6,60 \$6,289 \$6,289 \$6,60 \$6,289 \$6,289 \$6,60 \$6,289 \$6,289 \$6,60 \$6,289 \$6,289 \$6,60 \$6,289 \$6,289 \$6,60 \$6,289 \$6,299 \$	•				. ,	
Over 10,000 sq. ft. \$1,318 \$3,970 \$6,289 \$6,600  Pre-Approved ADU Program (covers one design review hearing, per review body, for ADU pre-approval applications submitted under AB-1332; additional fees for noticing or subsequent reviews may also be required)  Telecommunications (Wireless) Facilities and Antennae:  Minor Change to Existing Facility (i.e., Eligible Facilities Request) \$485 \$500 \$100 \$100 \$100 \$100 \$100 \$100 \$10	•				. ,	
submitted under AB-1332; additional fees for noticing or subsequent reviews may also be required)  Telecommunications (Wireless) Facilities and Antennae:  Minor Change to Existing Facility (i.e., Eligible Facilities Request) Substantial Change to Existing Facility (per site) New Telecommunications Facility (per site) New Small Wireless Facility (per site) Minor Change to Existing Facility (i.e., Eligible Facilities Request) Substantial Change to Existing Facility (i.e., Eligible Facilities Request) Substantial Change to Existing Facility (per site) New Telecommunications Facility (per site) New Telecommunications Facility (per site) New Small Wireless Facility (per site) Substantial Change to Existing Facility New Telecommunications Facility (per site) Supplemental Wireless Facility (per site)  Procedural Fees (for Design Review hearings):  Time Extension Supplemental Hearing (fifth and each subsequent Full Board or Consent review)  per mtg Supplemental Completeness Review (third and each subsequent submittal to staff for review of application fee application fee	•					\$6,603
Minor Change to Existing Facility (i.e., Eligible Facilities Request)  Substantial Change to Existing Facility  New Telecommunications Facility (per site)  New Small Wireless Facility (per site)  Minor Change to Existing Facility (i.e., Eligible Facilities Request)  Substantial Change to Existing Facility (i.e., Eligible Facilities Request)  Substantial Change to Existing Facility  New Telecommunications Facility (per site)  New Small Wireless Facility (per site)  New Small Wireless Facility (per site)  Procedural Fees (for Design Review hearings):  Time Extension  \$88\$  \$99  Supplemental Hearing (fifth and each subsequent Full Board or Consent review)  per mtg  \$330\$ \$344  Supplemental Completeness Review (third and each subsequent submittal to staff for review of application fee application fee	•	O		ons	\$539	\$565
Substantial Change to Existing Facility New Telecommunications Facility (per site) New Small Wireless Facility (per site) Minor Change to Existing Facility (i.e., Eligible Facilities Request) Substantial Change to Existing Facility New Telecommunications Facility (per site) Substantial Change to Existing Facility New Telecommunications Facility (per site) New Small Wireless Facility (per site) New Small Wireless Facility (per site) Substantial Change to Existing Facility New Small Wireless Facility (per site) Supplemental Wireless Facility (per site) Supplemental Hearing (fifth and each subsequent Full Board or Consent review) Supplemental Completeness Review (third and each subsequent submittal to staff for review of application fee application fee	` ,				¢405	<b>\$</b> 500
New Telecommunications Facility (per site)  New Small Wireless Facility (per site)  Minor Change to Existing Facility (i.e., Eligible Facilities Request)  Substantial Change to Existing Facility (per site)  New Telecommunications Facility (per site)  New Telecommunications Facility (per site)  New Small Wireless Facility (per site)  Procedural Fees (for Design Review hearings):  Time Extension  \$88 \$99  Supplemental Hearing (fifth and each subsequent Full Board or Consent review)  Per mtg  \$330 \$34  Supplemental Completeness Review (third and each subsequent submittal to staff for review of application fee application fee		e Facilities Request)				•
New Small Wireless Facility (per site) Minor Change to Existing Facility (i.e., Eligible Facilities Request) Substantial Change to Existing Facility (i.e., Eligible Facilities Request) Substantial Change to Existing Facility (per site) Substantial Change to Existing Facility (per site) Substantial Change to Existing Facility (per site) Supplemental Wireless Facility (per site)  Procedural Fees (for Design Review hearings):  Time Extension Supplemental Hearing (fifth and each subsequent Full Board or Consent review)  per mtg Supplemental Completeness Review (third and each subsequent submittal to staff for review of application fee application fee						
Minor Change to Existing Facility (i.e., Eligible Facilities Request)  Substantial Change to Existing Facility  Substantial Change to Existing Facility  New Telecommunications Facility (per site)  New Small Wireless Facility (per site)  Procedural Fees (for Design Review hearings):  Time Extension  \$88 \$99  Supplemental Hearing (fifth and each subsequent Full Board or Consent review)  Per mtg  \$330 \$34  Supplemental Completeness Review (third and each subsequent submittal to staff for review of application fee application fee						\$901
Substantial Change to Existing Facility New Telecommunications Facility (per site) New Small Wireless Facility (per site)  Procedural Fees (for Design Review hearings):  Time Extension  \$88 \$9  Supplemental Hearing (fifth and each subsequent Full Board or Consent review)  per mtg \$330 \$34  Supplemental Completeness Review (third and each subsequent submittal to staff for review of application fee application fee application fee		Facilities Request)				\$509
New Telecommunications Facility (per site)  Procedural Fees (for Design Review hearings):  Time Extension  Supplemental Hearing (fifth and each subsequent Full Board or Consent review)  Supplemental Completeness Review (third and each subsequent submittal to staff for review of application fee application fee application fee		r domines requesty				\$964
New Small Wireless Facility (per site) \$90  Procedural Fees (for Design Review hearings):  Time Extension \$88 \$99  Supplemental Hearing (fifth and each subsequent Full Board or Consent review) per mtg \$330 \$34  Supplemental Completeness Review (third and each subsequent submittal to staff for review of application fee application fee application fee					\$2,705	\$2,840
Time Extension \$88 \$9  Supplemental Hearing (fifth and each subsequent Full Board or Consent review) per mtg \$330 \$34  Supplemental Completeness Review (third and each subsequent submittal to staff for review of application completeness) 1/4 of current application fee application fee					\$859	\$901
Supplemental Hearing (fifth and each subsequent Full Board or Consent review)  Supplemental Completeness Review (third and each subsequent submittal to staff for review of application completeness)  1/4 of current application fee application fee	Procedural Fees (for Design Review hearings):					
Supplemental Completeness Review (third and each subsequent submittal to staff for review of application completeness)  1/4 of current application fee application fee	Time Extension				\$88	\$92
application completeness) application fee application fee	Supplemental Hearing (fifth and each subsequent F	Full Board or Consent review)	per m	ntg	\$330	\$346
Postponement (rescheduling requested by the applicant; may require re-noticing fee) \$220 \$23		ch subsequent submittal to staff for	review of			
	Postponement (rescheduling requested by the appl	licant; may require re-noticing fee)			\$220	\$231

	Current Fee	Proposed Fee
Revised Projects (substantially revised by the applicant after project is determined to be complete) Revised projects that include additional applications are subject to fees for additional applications.	1/2 of current application fee	1/2 of current application fee
Review After Final (minor changes only; significant changes may require a different fee):		
Administrative Review	\$93	\$97
Consent Calendar	\$198	\$207
Full Board / Commission	\$280	\$294
Minor Tree Removal Permit (1 to 3 trees, reviewed Administratively or on Consent)	\$534	\$560
COASTAL ZONE REVIEW		
Coastal Exclusions and Exemptions:		
Coastal Exemption - No Documentation Required	\$98	\$102
Coastal Exemption – Temporary Events	\$1,195	\$1,254
All other Exclusions or Exemptions	\$600	\$630
Coastal Development Permits:		
Residential:	A 4 7 5 7 0	040.454
Accessory Dwelling Unit on a bluff-top lot	\$17,573	\$18,451
Accessory Dwelling Unit on all other lots	\$6,057	\$6,359
Other Single Unit development on a bluff-top lot	\$27,237	\$28,598
Other Single Unit development on all other lots	\$14,149	\$14,856
2-5 New Units	\$14,149	\$14,856
Over 5 New Units	\$24,601	\$25,831
Non-Residential:	0.40,440	<b>*</b> 47.074
0 - 3,000 sq. ft.	\$16,449	\$17,271
Over 3,000 - 10,000 sq. ft.	\$20,947	\$21,994
Over 10,000 sq. ft.	\$26,095	\$27,399
Other:		
Outdoor Dining on Private Property	\$5,811	\$6,101
Parklets in Right of Way	\$5,811	\$6,101
Consent or Minor Coastal Development Permit	\$11,774	\$12,362
Change of Use	\$11,774	\$12,362
Emergency Coastal Development Permit (credited toward subsequent Coastal Development Permit)	\$1,212	\$1,272
Recommendation to California Coastal Commission (No Planning Commission or Staff Hearing Officer review required)	\$600	\$630
Removal of as-built improvements, no new improvements	\$0	\$6,101
ENVIRONMENTAL REVIEW / SPECIAL STUDIES		
The fee for projects subject to environmental review, or for review of any technical reports or special studies as otherwise required for a project is listed below.		
Determining the Level of Environmental Review:		
No Master Environmental Assessment Required	\$66	\$69
Master Environmental Assessment Required	\$456	\$478
• Special Studies (not applicable to Historic Structures/Sites or Archaeological Reports) per study Add:	\$777	\$815
Staff Review of Contracts for Monitoring (such as resource monitoring, tree monitoring, bio monitoring)	\$336	\$352

		Current Fee	Proposed Fee
•	Peer Review of Technical Reports	Actual Cost A	ctual Cost
•	Tribal Consultation Letters (SB 35, et. al.)	\$0	\$582
•	Historic Structures/Sites Reports (HSSR) or Archaeological Reports		
	HSSR or Phase 1, 2, or 3 Archaeological Resources Reports (reviewed by HLC)	\$611	\$641
	Phase I or II Historic Resource Report per report	\$611	\$641
	Phase 1, 2, or 3 Archaelogical Resources Report per report	\$611	\$641
	Letter Reports, or Revised or Addendum Reports	\$336	\$352
	Historic Resources Evaluation by the Architectural Historian	\$247	\$259
•	Filing Public Notices		
	Actual costs charged at the fully allocated hourly rates of all personnel involved, plus any outside costs		
	Initial Study Preparation:		
Ĭ	Prepared by Staff	\$15,484	\$16.258
	Contract Management (actual contract cost plus staff time charged at the fully allocated hourly rate of all personnel involved)	, ,, ,	, ,,
•	Negative Declaration (ND)		
	Prepared by Staff	\$5,197	\$5,456
	Contract Management (actual contract cost plus staff time charged at the fully allocated hourly rate of all personnel involved)		

#### • Staff Determination of Adequacy of Prior Environmental Document

\$2,000 initial deposit with actual costs charged at the fully allocated hourly rates of all personnel involved, plus any outside costs

#### Staff Preparation of Addendum to EIR/ND

\$2,000 initial deposit with actual costs charged at the fully allocated hourly rates of all personnel involved, plus any outside costs

#### Staff Preparation of Supplement to EIR/ND

\$5,000 initial deposit with actual costs charged at the fully allocated hourly rates of all personnel involved, plus any outside costs

#### Environmental Impact Report (EIR)

\$8,000 initial deposit with actual costs charged at the fully allocated hourly rates of all personnel involved, plus any outside costs

	Current Fee	Proposed Fee
LAND USE / DEVELOPMENT REVIEW		
Conditional Use Permit	\$15.666	¢16.440
Minor Conditional Use Permit and Amendments	\$17,407	\$16,449 \$18,277
Residential Uses (permanent or temporary)	\$20,830	\$21,871
Non-residential Uses (permanent or temporary)  Development that requires a Conditional Use Permit per a specific zone (e.g., Overlay Zones,	\$17,132	\$17,988
Specific Plans)	Ų,.o <u>-</u>	Ų 1. ,000
Alcoholic Beverage Retail Establishments (Type 20 or 21 License)		\$9,664
Conversion Permit		
(Commercial conversions pay the Tentative Subdivision Map fee; not the Conversion Permit fee. Hotel/Motel		
Conversions pay the greater of either the Conversion Permit fee or the Development Plan Fee) and Site Plan Review fee)		
Condominium Conversion (Residential portion)	\$9,641	\$10,123
Hotel/Motel Conversion	\$10,628	\$11,159
Development Plan Review     Development Plan Review by the Staff Hearing Officer, ABR or HLC  Add:	\$1,355	\$1,422
Development Plan Review by the Planning Commission:		
Multi-Unit Residential:	\$15,164	\$15,922
Non-Residential:		
1,001 - 3,000 sq. ft.	\$4,194	\$4,403
Over 3,000 - 10,000 sq. ft.	\$17,435	\$18,306
Over 10,000 - 50,000 sq. ft.	\$21,602	\$22,682
Over 50,000 sq. ft.	\$24,056	\$25,258
Development that requires a Development Plan per a specific zone (e.g., Overlay Zones, Specific Plans)	\$17,132	\$17,988
Modification		
First Modification request	\$4,520	\$4,746
Each additional Modification request:	\$1,465	\$1,538
Off-Site Hazardous Waste Management Facility		
\$10,000 initial deposit with actual costs charged at the fully allocated hourly rates of all personnel		
involved, plus any outside costs		
Performance Standard Permit (PSP)		
Community Care Facility	\$3,731	\$3,917
Storefront Collective Dispensary Permit		
\$5,000 initial deposit with actual costs charged at the fully allocated hourly rates of all personnel involved, plus any outside costs		
Storefront Collective Dispensary Permit Annual Review	\$953	\$1,000
Accessory Uses and Buildings (e.g., bathroom in detached accessory building)	\$3,423	\$3,594
Temporary Use Permit (TUP) Requiring a PSP:		
Mobile Food Vendors	\$3,670	\$3,853
Temporary Use Requiring a PSP	\$3,621	\$3,802
All Other PSPs	\$3,621	\$3,802
Procedural Fees		
(Applicable to Planning Commission and Staff Hearing Officer hearings)		

		Current Fee	Proposed Fee
	Time Extensions:		
	With Public Hearing (e.g., subdivisions and lot line adjustments) Without Public Hearing	\$1,228 \$605	
	Supplemental Hearing (second and each subsequent hearing): Planning Commission Hearing	\$2,331	• •
	Staff Hearing Officer Hearing	\$1,482	\$1,556
	Other:		
	Supplemental Completeness Review (third and each subsequent submittal to staff for review of application completeness)	1/4 of current application fee	1/4 of current application fee
	Postponement (rescheduling requested by the applicant; may require re-noticing fee)	\$236	\$247
	Revised Projects (substantially revised by the applicant after project is determined to be complete. Revised projects that include additional applications are subject to fees for additional applications)	1/2 of current application fee	1/2 of current application fee
	Amendment to conditions of project approval, release of covenant, or minor amendments to a previously approved project	\$5,892	\$6,186
•	Subdivision and Maps		
	All Subdivisions (except condominiums):		
	1 - 4 Lots	\$20,616	
	5 - 10 Lots Over 10 Lots	\$29,679 \$34,562	
		, , , , ,	,,,,,,,,,,,,,,,,,,,,,,,,,,,,,,,,,,,,,,,
	Residential Condominiums:		
	1 - 4 Units 5 - 20 Units	\$17,116 \$26,002	
	Over 20 Units	\$30,279	
	Non-Residential Condominiums	\$13,289	\$13,953
	Lot Line Adjustments:		
	Minor (2 Lots)	\$10,451	
	Major (3-4 Lots)	\$13,125	\$13,781
	Other:		
	Revised Maps	1/2 of current	1/2 of current
		application fee	application fee
	Public Street Waiver	\$3,219	\$3,379
•	Substantial Conformance Request Level One (PC or SHO)	\$424	\$445
	Level Two (PC or SHO [consultation with the SHO at a public hearing])	\$1,455	•
	Level Three (PC)	\$2,359	
	Level Four (PC)	\$6,360	\$6,678
•	Transfer of Existing Development Rights (TEDR) (Includes all sites involved in the transfer proposal)		
	1 000 sq. ft. or less or up to 4 hotel rooms	\$1,972	\$2,070
	1,000 sq. ft. or less, or up to 4 hotel rooms > 1,000 sq. ft., or 5 or more hotel rooms	\$2,926	
	Variance		

#### • Variance

10,000 initial deposit with actual costs charged at the fully allocated hourly rates of all personnel involved, plus any outside costs

		Current Fee	Proposed Fee
PR	E-APPLICATION SERVICES		
rev	e fee for pre-application services is listed below. Pre-application fees include an initial deposit of the estimated average iew time. If the scope of the pre-application request exceeds that estimated review time, actual costs will be charged at hourly rates of all personnel involved, plus any outside costs.		
•	Community Benefit Projects		
	City Council Designation as a Community Benefit Project	\$2,094	\$2,198
	Community Benefit Height Findings by Planning Commission	\$2,541	\$2,668
•	Concept Review - City Council or Planning Commission		
	Planning Commission Hearing for AUD Projects subject to SBMC §30.150.060	\$6,113	\$6,418
	Planning Commission or City Council Hearing for Concept Review, Master Plan Review, or Initiation of an Annexation, General Plan Amendment, LCP Amendment, Specific Plan Amendment, or Zone Change	\$5,539	\$5,815
	Planning Commission Consultation (Request for a determination consistent with the intent of the zone)	\$727	\$763
•	<b>Design Review Pre-Application Consultation</b> (one consultation hearing with limited plans presented; noticing and associated fees may also be required)	\$539	\$565
•	Planner Consultation	\$539	\$565
•	<b>Preliminary Zoning Plan Check</b> (one review of project for compliance with zoning standards prior to application submittal)	\$539	\$565
•	Preliminary Housing Development Pre-Application	\$231	\$242
•	Slope Calculation (requests to determine average slope per SBMC §30.15.030 / 28.15.080)	\$198	\$207
•	Zoning Letter		
	Minor Zoning Letter / Use Verification (20 minutes)	\$66	\$69
	Single Unit and Two-Unit Residential	\$539	\$565
	Multi-Unit, Nonresidential, and Mixed-Use	\$831	\$872
•	Pre-Application Review Team (PRT) Review		
	Average Unit-size Density (AUD) Incentive Program Projects (subject to SBMC §30.150.060) (fee does not include design review or Planning Commission concept review)	\$7,353	\$7,720
	Optional Pre-Application Review Team (PRT) Review (If a project does not otherwise require a PRT review. Includes one PRT review)	\$3,423	\$3,594
	Development Plan and other required applications:		
	0 - 1,000 sq. ft.	\$4,393	\$4,612
	Over 1,000 - 3,000 sq. ft.	\$5,650	\$5,932
	Over 3,000 - 10,000 sq. ft.	\$7,193	\$7,552
	Over 10,000 sq. ft.	\$7,314	\$7,679
	Subdivisions (requiring Planning Commission review)		
	1 - 4 Units/Lots	\$10,952	\$11,499
	5 - 10 Units/Lots	\$12,220	\$12,831
	Over 10 Units/Lots	\$13,262	\$13,925

	Current Fee	Proposed Fee
SIGN REVIEW		
Conforming Review:		
One sign 10 sq. ft. or less	\$236	\$247
Total signage of 10-30 sq. ft.	\$280	\$294
Face or color changes on existing sign(s)	\$236	\$247
Review after Final	\$236	\$247
Full Board Review (total sign area of all signs on one site):		
10 - 30 sq. ft.	\$429	\$450
Over 30 - 90 sq. ft.	\$567	\$595
Over 90 sq. ft.	\$793	\$832
Concept Review (any size sign)	\$253	\$265
Exception Requests (per sign application)  Addenote	<u>d:</u> \$225	\$236
Outdoor Vending Machine Signage	\$324	\$340
Sign Programs (individual signs require separate review and fee):		
Changes to Existing Sign Program:		
Minor	\$418	\$438
Major	\$611	\$641
New Program:		
1 - 3 tenants	\$760	\$798
4 - 10 tenants	\$804	\$844
11 - 15 tenants	\$948	\$995
Over 15 tenants	\$1,102	\$1,157
Temporary Signs	\$98	\$102
Procedural Fees (for Sign Committee meetings)		
Time Extension	\$88	\$92
Supplemental Hearing (third and each subsequent hearing)	\$236	\$247
Postponement (rescheduling requested by the applicant)	\$59	\$61
ZONING REVIEW		
Minor Zoning Exception / Administrative Exception / Waiver	\$473	\$496
Density Bonus Review		
Review for compliance with CA Government Code Section 65915 - 65918 or City Density Bonus	\$1,730	\$1,816
Ordinance Add	<u>1:</u>	
<ul> <li>Development Along Mission Creek (request for exception from development limitation area per SBMC §30.140.050 / 28.87.250)</li> </ul>	\$2,381	\$2,500
Zoning Clearance (review of uses or structures when no building permit is required)		
Vegetation Removal or Landscaping Permits	\$203	\$213
Agricultural Use Permit (e.g., verification of allowed use/new water meter)	\$600	\$630
Temporary Use Permit (e.g., Mobile Food Vendors, Seasonal Sales, Special Events)	\$600	\$630
All Other Uses – No Building Permit Required (e.g., short-term rental)	\$1,195	\$1,254
Time Extension (for Zoning Clearance)	\$192	\$201
Zoning Plan Check		
(zoning clearance on a building permit application; projects may be subject to Supplemental Plan Check fees, listed afterward)		
Minor Zoning Review (Expedited/Over-the-Counter)	\$76	\$79

		Current Fee	Proposed Fee
Single-Unit Residential (includes Demo/Rebuild):			
Minor Alteration (no new floor area)		\$297	\$311
Major Alteration (no new floor area)		\$402	\$422
Addition		\$500	\$525
New Residence on a vacant lot		\$799	\$838
New Residence on all other lots		\$897	\$941
Non Toolagings on all other loss		Ψ00.	Ψ
Two-Unit Residential / Urban Lot Split (SBMC §30.185.440; Chapters 28.80 and 27.60)		\$1,300	\$1,365
Accessory Dwelling Unit and Junior Accessory Dwelling Unit (J/ADU):		****	
Conversion Only or Junior ADU (no other work)		\$600	\$630
ADU with Single-Unit Residential		\$799	\$838
ADU with Two-Unit, Multi-Unit, or Mixed-Use		\$997	\$1,046
Multi-Unit Residential (includes Demo/Rebuild):			
Minor Alteration (no new floor area)		\$297	\$311
Addition/Major Alteration		\$600	\$630
New Residential Units (1-4 Units)		\$997	\$1,046
New Residential Units (5-10 Units)		\$1,201	\$1,261
New Residential Units (11-20 Units)		\$1,598	\$1,677
New Residential Units (over 20 Units)		\$2,000	\$2,100
Non-Residential (includes Demo/Rebuild):			
Minor Alteration (no new floor area)		\$297	\$311
Major Alteration		\$402	\$422
Change of Use		\$500	\$525
Addition / New Building (involving less than 1,000 sq. ft.)		\$600	\$630
Addition / New Building (involving 1,001-3,000 sq. ft.)		\$799	\$838
Addition / New Building (involving more than 3,000 sq. ft.)		\$1,201	\$1,261
Supplemental Review Fees (one or more supplemental review fees may be required in addition to the standard plan check fee)			
Enforcement (review of sites with active ENF records)			
Minor (1 hour or less)	Add:	\$198	\$207
Major	Add:	\$402	\$422
Non Conforming (roving of sites with nonconforming development)			
Non-Conforming (review of sites with nonconforming development)	۸ ماما،	¢400	<b>#207</b>
Minor (1 hour or less)	Add:	\$198	\$207
Major	<u>Add:</u>	\$402	\$422
Design Review (review for compliance with design review conditions)			
Minor (1 hour or less)	Add:	\$98	\$102
Major (includes SFDB Final)	<u>Add:</u>	\$297	\$311
Staff Hearing Officer (review for compliance with SHO conditions)			
Minor (30 minutes or less)	Add:	\$98	\$102
Major	Add:	\$297	\$311
Discourse Commission (assistant for a small and a stiff DC and divine)			
Planning Commission (review for compliance with PC conditions)	۸ ماما،	\$402	\$422
Minor (2 hours or less)	<u>Add:</u>	\$799	\$838
Major	<u>Add:</u>	φ199	φουο
Public Works Permits (e.g., Certificate of Compliance, work in right-of-way, Final/Parcel Maps)			
Actual costs charged at the fully allocated hourly rate of all personnel involved plus any outside costs			
Procedural Fees			
Third and each subsequent Plan Check review			
Minor (30 minutes or less)	Add:	\$98	\$102
Major	Add:	\$198	\$207
	<del></del>		

	<u>Current Fee</u>	Proposed Fee
Revisions     Minor (1 hour or less)     Major	\$198 \$402	\$207 \$422
9		•

#### **LEGISLATIVE ACTIONS**

#### Annexation

\$15,000 initial deposit with actual costs charged at the fully allocated hourly rates of all personnel involved, plus any outside costs

#### • Development Agreement

\$10,000 initial deposit with actual costs charged at the fully allocated hourly rates of all personnel involved, plus any outside costs

#### • General Plan Amendment

\$15,000 initial deposit with actual costs charged at the fully allocated hourly rates of all personnel involved, plus any outside costs

#### Local Coastal Program Amendment

\$20,000 initial deposit with actual costs charged at the fully allocated hourly rates of all personnel involved, plus any outside costs

#### Specific Plan

\$20,000 initial deposit with actual costs charged at the fully allocated hourly rates of all personnel involved, plus any outside costs

#### Specific Plan Amendment

\$10,000 initial deposit with actual costs charged at the fully allocated hourly rates of all personnel involved, plus any outside costs

#### Sphere Of Influence Change

\$5,000 initial deposit with actual costs charged at the fully allocated hourly rates of all personnel involved, plus any outside costs

#### • Zone Change or Zoning Amendment

\$15,000 initial deposit with actual costs charged at the fully allocated hourly rates of all personnel involved, plus any outside costs

#### **OTHER FEES**

#### Duplication Fees

Refer to the General Copy Fees contained in the Finance Administrative Fees section of the Fee Resolution

In conjunction with requests for compact disc (CD) copies, to defray the direct cost of the disc and duplication

#### Land Development Team (LDT) Recovery Fee

A fee will be added at the time of building permit application to projects that went through	the
Development Application Review Team process prior to August 18, 2019	

#### Mailing List (Public Notice) Service

Preparation of Map, Mailing List, Labels and On-site Posting Sign	\$208	\$218
Each Additional On-Site Posting Sign (If required, lost, or damaged)	\$5	\$5

\$5

30% of all

Planning fees paid

\$5

30% of all

Planning fees

#### Mills Act Program

Mills Act Program		
Application Fee	\$495	\$519
Contract Processing Fee (includes site inspection)	\$848	\$890
Request for Property Valuation Exception	\$1,306	\$1,371

#### Recorded Agreements

			Current Fee	Proposed Fee
Processing agreements, except CC&Rs required by Plan Officer (e.g., Off-Site Parking Agreement, ADU Covenant	-	per application plus recording costs	\$485	\$509
Release of prior recorded agreements (e.g., ADU Covena	ant, ZCD)		Per Gov't Code §27361.3	Per Gov't Code §27361.3
Response to Subpoena				
Costs as allowed in Evidence Code §1563(b) or Government	nent Code §68096.1, as applicable.			
Staff Hourly Rate				
Planning Technician			\$149	\$156
Assistant/Associate/Project Planner			\$199	\$208
Senior Planner			\$260	\$273
Principal Planner			\$296	\$310
City Planner			\$341	\$358
Housing Document Fee				
Preparation and review of documents to accommodate the affordable housing units, and the City Housing Rehabilita	•	1		
Subordination Agreement by City			\$148	\$155
Assumption Agreement by City			\$148	\$155

#### **SECTION 2. BUILDING AND SAFETY FEES**

(If a project falls precisely on the cut-off line between two fee categories, the project shall be charged the lower fee.) All other services not specifically identified in the fee schedule will be charged at an hourly rate

All oth	er services n	ot specifica	illy identified	in the fe	ee schedu		I be charge		hourly rate							IEW Cabadula						
				1		ı			iotion Timos			NEW Schedule All Construction Types										
							All		uction Types							All		crement				
СВС		Min.			Current	fo	r each additio		f. or fraction ther	eof to and					f	or each addition			of to and	4		
occ.	Project Type	Project	Base Pern	nit Fee	Fee	101	each addition		uding	eoi, to and		Base Pern	nit Fee	New Fee	for each additional 100 s.f. or fraction thereof, to and including							
Class		Size (sf)							Total									Total				
			Inspection	Plan	Total		Inspection	Plan	Inspection &			Inspection	Plan	Total		Inspection	Plan	Inspection &				
				Check	Base Fee			Check	Plan Check Modifier			'	Check	Base Fee			Check	Plan Check Modifier				
"A"	New	1,000	<del>\$16,943</del>	\$ <del>5,932</del>	<del>\$22,875</del>	plus	\$40.33	<del>\$59.34</del>	\$99.67	5,000	s f	\$17,790	\$6,228	\$24,018	plus	\$42.35	\$62.31	\$104.66	5.00	0 s.f.		
- / (	NOW	5,000	\$18,557	\$8.305	\$26.862	plus	\$32.28	\$42.71	\$74.99	10,000	_	\$19,484	\$8,720	\$28,204	plus	\$33.89	\$44.85	\$78.74	10,00	_		
		10,000	\$20,171	\$10,441	\$30,612	plus	<del>\$16.14</del>	\$21.36	\$37.50	20,000	s.f.	\$21,179	\$10,963	\$32,142	plus	\$16.95	\$22.43	\$39.38	20,00	_		
		20,000	\$21,786	\$12,576	\$34,362	plus	\$5.38	\$5.53	\$10.91		s.f.	\$22,875	\$13,204	\$36,079	plus	\$5.65	\$5.81	\$11.46	50,00	_		
		50,000	\$23,399	\$14,238	\$37,637	plus	\$3.23	\$3.80	\$7.03	100,000	_	\$24,568	\$14,949	\$39,517	plus	\$3.39	\$3.99	\$7.38	100,00	_		
		100,000	\$25,013	\$16,137	\$41,150	plus	\$3.23	\$3.80	\$7.03			\$26,263	\$16,943	\$43,206	plus	\$3.39	\$3.99	\$7.38		1		
"A"	Tenant Improvements	1-250	<del>\$621</del>	\$2,033	<del>\$2,654</del>		<del>\$0.00</del>	\$0.00	\$0.00			\$652	\$2,134	\$2,786		\$0.00	\$0.00	\$0.00				
		251-500	<del>\$1,244</del>	<del>\$2,404</del>	<del>\$3,648</del>		\$0.00	\$0.00	\$0.00			\$1,306	\$2,524	\$3,830		\$0.00	\$0.00	\$0.00				
		501-999	<del>\$1,866</del>	<del>\$3,699</del>	<del>\$5,565</del>		<del>\$0.00</del>	\$0.00	\$0.00			\$1,959	\$3,883	\$5,842		\$0.00	\$0.00	\$0.00				
		1,000	<del>\$3,977</del>	<del>\$6,076</del>	<del>\$10,053</del>	plus	<del>\$9.46</del>	<del>\$60.78</del>	<del>\$70.24</del>	5,000	s.f.	\$4,175	\$6,379	\$10,554	plus	\$9.93	\$63.82	\$73.75	5,00	0 s.f.		
		5,000	<del>\$4,355</del>	\$8,507	<del>\$12,862</del>	plus	<del>\$7.59</del>	\$43.77	<del>\$51.36</del>	10,000	s.f.	\$4,572	\$8,932	\$13,504	plus	\$7.97	\$45.96	\$53.93	10,00	_		
		10,000	<del>\$4,735</del>	\$10,696	<del>\$15,431</del>	plus	<del>\$3.78</del>	<del>\$21.88</del>	<del>\$25.66</del>	20,000	_	\$4,971	\$11,230	\$16,201	plus	\$3.97	\$22.97	\$26.94	20,00	_		
		20,000	<del>\$5,113</del>	<del>\$12,884</del>	<del>\$17,997</del>	plus	<del>\$1.27</del>	<del>\$5.67</del>	<del>\$6.94</del>		s.f.	\$5,368	\$13,528	\$18,896	plus	\$1.33	\$5.95	\$7.28	50,00	_		
		50,000	\$5,493	\$14,585	\$20,078	plus	<del>\$0.76</del>	\$3.90	<del>\$4.66</del>	100,000	s.f.	\$5,767	\$15,314	\$21,081	plus	\$0.80	\$4.10	\$4.90	100,00	0 s.f.		
		100,000	<del>\$5,871</del>	<del>\$16,530</del>	<del>\$22,401</del>	plus	<del>\$0.76</del>	<del>\$3.90</del>	<del>\$4.66</del>		_	\$6,164	\$17,356	\$23,520	plus	\$0.80	\$4.10	\$4.90		<del> </del>		
"B"	New	1,000	<del>\$16,943</del>	\$5,338	<del>\$22,281</del>	plus	\$40.33	<del>\$53.42</del>	<del>\$93.75</del>	5,000	_	\$17,790	\$5,604	\$23,394	plus	\$42.35	\$56.09	\$98.44		0 s.f.		
		5,000	\$18,557	<del>\$7,476</del>	\$26,033	plus ,	\$32.28	\$38.43	\$70.71	.,	s.f.	\$19,484	\$7,849	\$27,333	plus	\$33.89	\$40.35	\$74.24	10,00	_		
		10,000	\$20,171	\$9,397	\$29,568	plus	<del>\$16.14</del>	\$19.23	\$35.37		s.f.	\$21,179	\$9,866	\$31,045	plus	\$16.95	\$20.19	\$37.14	20,00	_		
		20,000 50,000	\$21,786 \$22,200	\$11,320	\$33,106	plus plus	\$5.38 \$0.00	\$4.99	\$10.37	50,000	_	\$22,875	\$11,886	\$34,761 \$38,023	plus plus	\$5.65	\$5.24	\$10.89	50,00			
		100,000	\$23,399 \$25,013	\$12,815 \$14,523	\$36,214 \$39.536	plus	\$3.23 \$3.23	\$3.42 \$3.42	\$6.65 \$6.65	100,000	S.I.	\$24,568 \$26,263	\$13,455 \$15,249	\$38,023 \$41,512	plus	\$3.39 \$3.39	\$3.59 \$3.59	\$6.98 \$6.98	100,00	0 s.f.		
"B"	Tenant Improvements	1-250	\$621	\$2,033	\$2,654	piac	\$0.00	\$0.00	\$0.00			\$652	\$2,134	\$2,786	piao	\$0.00	\$0.00	\$0.00				
		251-500	<del>\$1,244</del>	<del>\$2,404</del>	<del>\$3,648</del>		<del>\$0.00</del>	\$0.00	\$0.00			\$1,306	\$2,524	\$3,830		\$0.00	\$0.00	\$0.00				
		501-999	<del>\$1,866</del>	\$3,699	<del>\$5,565</del>		\$0.00	\$0.00	\$0.00			\$1,959	\$3,883	\$5,842		\$0.00	\$0.00	\$0.00				
		1,000	<del>\$3,977</del>	<del>\$6,076</del>	<del>\$10,053</del>	plus	<del>\$9.46</del>	<del>\$60.78</del>	<del>\$70.24</del>	5,000	s.f.	\$4,175	\$6,379	\$10,554	plus	\$9.93	\$63.82	\$73.75	5,00	0 s.f.		
		5,000	<del>\$4,355</del>	<del>\$8,507</del>	<del>\$12,862</del>	plus	<del>\$7.59</del>	\$43.77	<del>\$51.36</del>	10,000	s.f.	\$4,572	\$8,932	\$13,504	plus	\$7.97	\$45.96	\$53.93	10,00	0 s.f.		
		10,000	<del>\$4,735</del>	<del>\$10,696</del>	<del>\$15,431</del>	plus	<del>\$3.78</del>	<del>\$21.88</del>	<del>\$25.66</del>	20,000	s.f.	\$4,971	\$11,230	\$16,201	plus	\$3.97	\$22.97	\$26.94	20,00	0 s.f.		
		20,000	<del>\$5,113</del>	<del>\$12,884</del>	<del>\$17,997</del>	plus	<del>\$1.27</del>	<del>\$5.67</del>	<del>\$6.94</del>	,	s.f.	\$5,368	\$13,528	\$18,896	plus	\$1.33	\$5.95	\$7.28	50,00	_		
		50,000	<del>\$5,493</del>	<del>\$14,585</del>	<del>\$20,078</del>	plus	<del>\$0.76</del>	<del>\$3.90</del>	<del>\$4.66</del>	100,000	s.f.	\$5,767	\$15,314	\$21,081	plus	\$0.80	\$4.10	\$4.90	100,00	0 s.f.		
		100,000	<del>\$5,871</del>	<del>\$16,530</del>	<del>\$22,401</del>	plus	<del>\$0.76</del>	<del>\$3.90</del>	<del>\$4.66</del>			\$6,164	\$17,356	\$23,520	plus	\$0.80	\$4.10	\$4.90		┷		
"E"	New	1,000	<del>\$16,943</del>	\$5,932	<del>\$22,875</del>	plus	\$40.33	<del>\$59.34</del>	<del>\$99.67</del>	5,000	_	\$17,790	\$6,228	\$24,018	plus	\$42.35	\$62.31	\$104.66	5,00			
		5,000	\$18,557	\$8,305	\$26,862	plus ,	\$32.28	\$42.71	\$74.99	10,000	s.t.	\$19,484	\$8,720	\$28,204	plus	\$33.89	\$44.85	\$78.74	10,00			
		10,000 20,000	\$20,171 \$21,786	\$10,441 \$12,576	\$30,612 \$34,362	plus plus	\$16.14 \$5.38	\$21.36 \$5.53	\$37.50 \$10.91	20,000	S.I.	\$21,179 \$22,875	\$10,963 \$13,204	\$32,142 \$36,079	plus plus	\$16.95 \$5.65	\$22.43 \$5.81	\$39.38 \$11.46	20,00	_		
		50,000	\$23,399	\$14,238	\$37,637	plus	\$3.23	\$3.80	\$7.03	100,000	_	\$22,675	\$13,204	\$39,517	plus	\$3.39	\$3.99	\$7.38	100,00	_		
		100,000	\$25,013	\$16,137	\$41,150	plus	\$3.23	\$3.80	\$7.03	100,000	3.1.	\$26,263	\$16,943	\$43,206	plus	\$3.39	\$3.99	\$7.38	100,00	5 3.1.		
"E"	Tenant Improvements	1-250	\$621	\$2,033	\$ <del>2,65</del> 4	<i>p</i>	\$0.00	\$0.00	\$0.00			\$652	\$2,134	\$2,786	pies	\$0.00	\$0.00	\$0.00				
		251-500	<del>\$1,244</del>	<del>\$2,404</del>	<del>\$3,648</del>		<del>\$0.00</del>	\$0.00	\$0.00			\$1,306	\$2,524	\$3,830		\$0.00	\$0.00	\$0.00				
		501-999	<del>\$1,866</del>	\$3,699	<del>\$5,565</del>		<del>\$0.00</del>	\$0.00	<del>\$0.00</del>			\$1,959	\$3,883	\$5,842		\$0.00	\$0.00	\$0.00				
		1,000	<del>\$3,977</del>	<del>\$6,076</del> -	<del>\$10,053</del>	plus	<del>\$9.46</del>	<del>\$60.78</del>	<del>\$70.24</del>	5,000	s.f.	\$4,175	\$6,379	\$10,554	plus	\$9.93	\$63.82	\$73.75	5,00	0 s.f.		
		5,000	<del>\$4,355</del>	<del>\$8,507</del>	<del>\$12,862</del>	plus	<del>\$7.59</del>	\$43.77	<del>\$51.36</del>	10,000	s.f.	\$4,572	\$8,932	\$13,504	plus	\$7.97	\$45.96	\$53.93	10,00	0 s.f.		
		10,000	<del>\$4,735</del>		<del>\$15,431</del>	plus	<del>\$3.78</del>	<del>\$21.88</del>	<del>\$25.66</del>	20,000	s.f.	\$4,971	\$11,230	\$16,201	plus	\$3.97	\$22.97	\$26.94	20,00	0 s.f.		
		20,000	<del>\$5,113</del>		<del>\$17,997</del>	plus	<del>\$1.27</del>	<del>\$5.67</del>	<del>\$6.94</del>	50,000	_	\$5,368	\$13,528	\$18,896	plus	\$1.33	\$5.95	\$7.28	50,00	_		
		50,000	<del>\$5,493</del>	\$14,585	\$20,078	plus	<del>\$0.76</del>	<del>\$3.90</del>	<del>\$4.66</del>	100,000	s.f.	\$5,767	\$15,314	\$21,081	plus	\$0.80	\$4.10	\$4.90	100,00	0 s.f.		
		100,000	<del>\$5,871</del>	\$16,530	\$22,401	plus	<del>\$0.76</del>	\$3.90	<del>\$4.66</del>		<u> </u>	\$6,164	\$17,356	\$23,520	plus	\$0.80	\$4.10	\$4.90		_		
"F"	New	1,000	<del>\$16,943</del>	\$5,338	\$22,281	plus	\$40.33	\$53.42	<del>\$93.75</del>	5,000	_	\$17,790	\$5,604	\$23,394	plus	\$42.35	\$56.09	\$98.44		0 s.f.		
		5,000	\$18,557 \$00,474		\$26,033	plus	\$32.28	\$38.43	\$70.71	10,000	_	\$19,484	\$7,849	\$27,333	plus	\$33.89	\$40.35	\$74.24	10,00	_		
		10,000	\$20,171 \$21,796	\$9,397 \$11,330	\$29,568 \$23,106	plus	\$16.14 ¢s 20	\$19.23	\$35.37 \$10.27	20,000	_	\$21,179	\$9,866	\$31,045	plus	\$16.95	\$20.19	\$37.14	20,00	_		
		20,000 50,000	\$21,786 \$22,200	\$11,320 \$12,815	\$33,106	plus	\$5.38 \$2.22	\$4.99 \$2.42	\$10.37 \$6.65	50,000	_	\$22,875	\$11,886	\$34,761	plus	\$5.65	\$5.24	\$10.89 \$6.98	50,00	_		
		100,000		\$14,523	\$36,214 \$39,536	plus plus	\$3.23 \$3.23	\$3.42 \$3.42	\$6.65 \$6.65	100,000	o.I.	\$24,568	\$13,455 \$15,240	\$38,023	plus	\$3.39 \$3.39	\$3.59 \$3.59	\$6.98	100,00	υ S.I.		
		100,000	<del>⊕∠0,U13</del>	<del>♦ 14,0∠ð</del>	<del>დაყ,მპნ</del>	pius	<del>\$3.23</del>	<del>\$3.42</del>	<del>\$0.05</del>			\$26,263	\$15,249	\$41,512	plus	\$3.39	<b>ა</b> ძ.59	\$0.98				

						С	URRENT FE							ı	N	EW Schedule				
							All		uction Types							All		ction Types		
CBC Min. occ. Project Type Project		Project	Base Perr	nit Fee	Current Fee	fo	r each additio	nal 100 s.	ncrement f. or fraction ther luding	eof, to and	ı	Base Perr	nit Fee	New Fee	fc	or each addition	nal 100 s.f	crement  or fraction there uding	eof, to and	I
Class		Size (sf)	Inspection	Plan Check	Total Base Fee		Inspection	Plan Check	Total Inspection & Plan Check Modifier			Inspection	Plan Check	Total Base Fee		Inspection	Plan Check	Total Inspection & Plan Check Modifier		
"F"	Tenant Improvements	1-250	<del>\$621</del> -	<del>\$2,033</del>	<del>\$2,654</del>		<del>\$0.00</del>	<del>\$0.00</del>	<del>\$0.00</del>			\$652	\$2,134	\$2,786		\$0.00	\$0.00	\$0.00		
		251-500	<del>\$1,244</del>	\$2,404	<del>\$3,648</del>		\$0.00	\$0.00	\$0.00			\$1,306	\$2,524	\$3,830		\$0.00	\$0.00	\$0.00		
		501-999	<del>\$1,866</del>	\$3,699	<del>\$5,565</del>		<del>\$0.00</del>	\$0.00	<del>\$0.00</del>			\$1,959	\$3,883	\$5,842		\$0.00	\$0.00	\$0.00		
		1,000	<del>\$3,579</del>	\$5,470		plus ,	<del>\$8.54</del>	\$54.67	\$63.21	5,000	-	\$3,757	\$5,743	\$9,500	plus ,	\$8.97	\$57.40	\$66.37	5,000	_
		5,000 10,000	\$3,920- \$4,261-	\$7,656 \$9.626	\$11,576 \$13,887	plus plus	\$6.80 \$3.42	\$39.41 \$19.69	\$46.21 \$23.11	10,000 20,000	s.f.	\$4,116 \$4,474	\$8,038 \$10,107	\$12,154 \$14,581	plus plus	\$7.14 \$3.59	\$41.38 \$20.67	\$48.52 \$24.26	10,000	-
		20,000	\$4,602	\$11,595	\$16,197	plus	\$1.13	\$5.10	\$6.23	50,000	s.f.	\$4,832	\$10,107	\$17,006	plus	\$1.19	\$5.36	\$6.55	50,000	_
		50,000	\$4,943	\$13,127	\$18,070	plus	\$0.68	\$3.51	\$4.19	100,000	_	\$5,190	\$13,783	\$18,973	plus	\$0.71	\$3.69	\$4.40	100,000	
		100,000	<del>\$5,284</del>	<del>\$14,877</del>	<del>\$20,161</del>	plus	<del>\$0.68</del>	<del>\$3.51</del>	<del>\$4.19</del>			\$5,548	\$15,620	\$21,168	plus	\$0.71	\$3.69	\$4.40		
"H"	New	1,000	<del>\$18,638</del>	<del>\$5,932</del>	<del>\$24,570</del>	plus	<del>\$44.36</del>	<del>\$59.34</del>	<del>\$103.70</del>	5,000		\$19,569	\$6,228	\$25,797	plus	\$46.58	\$62.31	\$108.89	5,000	_
		5,000	<del>\$20,413</del>	\$8,305	\$28,718	plus	<del>\$35.51</del>	\$42.71	<del>\$78.22</del>	10,000	-	\$21,433	\$8,720	\$30,153	plus	\$37.29	\$44.85	\$82.14	10,000	
		10,000 20,000	\$22,189 \$23.963	\$10,441 \$12,576	\$32,630 \$36,539	plus plus	\$17.76 \$5.92	\$21.36 \$5.53	\$39.12 \$11.45	20,000 50,000	s.f.	\$23,298 \$25,161	\$10,963 \$13,204	\$34,261 \$38,365	plus plus	\$18.65 \$6.22	\$22.43 \$5.81	\$41.08 \$12.03	20,000 50,000	_
		50,000	\$25,739	\$14.238	\$39.977	plus	\$3.55	\$3.80	\$7.35	100,000	-	\$25,161	\$13,204	\$41,974	plus	\$3.73	\$3.99	\$7.72	100,000	
		100,000	\$27,514	\$16,137	\$43,651	plus	\$3.55	\$3.80	\$7.35	100,000	0	\$28,889	\$16,943	\$45,832	plus	\$3.73	\$3.99	\$7.72	100,000	70
"H"	Tenant Improvements	1-250	<del>\$621</del> -	<del>\$2,033</del>	<del>\$2,65</del> 4		<del>\$0.00</del>	\$0.00	\$0.00			\$652	\$2,134	\$2,786		\$0.00	\$0.00	\$0.00		
		251-500	<del>\$1,244</del>	<del>\$2,404</del>	\$3,648		\$0.00	\$0.00	\$0.00			\$1,306	\$2,524	\$3,830		\$0.00	\$0.00	\$0.00		1
		501-999	<del>\$1,866</del>	\$3,699	<del>\$5,565</del>		\$0.00	\$0.00	<del>\$0.00</del>			\$1,959	\$3,883	\$5,842		\$0.00	\$0.00	\$0.00		
		1,000	<del>\$4,375</del>	<del>\$6,076</del>	<del>\$10,451</del>	plus	<del>\$10.41</del>	<del>\$60.78</del>	<del>\$71.19</del>	5,000	s.f.	\$4,593	\$6,379	\$10,972	plus	\$10.93	\$63.82	\$74.75	5,000	
		5,000	<del>\$4,792</del>	\$8,507	<del>\$13,299</del>	plus	<del>\$8.33</del>	\$43.77	<del>\$52.10</del>	10,000	s.f.	\$5,031	\$8,932	\$13,963	plus	\$8.75	\$45.96	\$54.71	10,000	_
		10,000 20,000	\$5,209	\$10,696	\$15,905	plus	\$4.18 \$4.20	\$21.88	\$26.06	20,000		\$5,469	\$11,230	\$16,699	plus	\$4.39	\$22.97	\$27.36	20,000	_
		50,000	\$5,625 \$6.042	\$12,884 \$14.585	\$18,509 \$20.627	plus plus	\$1.39 \$0.84	\$5.67 \$3.90	\$7.06 \$4.74	50,000 100,000	_	\$5,906 \$6,344	\$13,528 \$15,314	\$19,434 \$21,658	plus plus	\$1.46 \$0.88	\$5.95 \$4.10	\$7.41 \$4.98	50,000	_
		100,000	\$6,458	\$16,530	\$22,988	plus	\$0.84	\$3.90	\$4.74	100,000	3.1.	\$6,780	\$17,356	\$24,136	plus	\$0.88	\$4.10	\$4.98	100,000	7 3.1.
" "	New	1,000	\$18,638-	\$5,932	\$24,570	plus	\$44.36	\$59.34	\$103.70	5,000	s.f.	\$19,569	\$6,228	\$25,797	plus	\$46.58	\$62.31	\$108.89	5,000	0 s.f.
		5,000	<del>\$20,413</del>	\$8,305	<del>\$28,718</del>	plus	<del>\$35.51</del>	\$42.71	<del>\$78.22</del>	10,000	s.f.	\$21,433	\$8,720	\$30,153	plus	\$37.29	\$44.85	\$82.14	10,000	) s.f.
		10,000	<del>\$22,189</del>	<del>\$10,441</del>	\$32,630	plus	<del>\$17.76</del>	<del>\$21.36</del>	<del>\$39.12</del>	20,000	s.f.	\$23,298	\$10,963	\$34,261	plus	\$18.65	\$22.43	\$41.08	20,000	) s.f.
		20,000	<del>\$23,963</del>	<del>\$12,576</del>	<del>\$36,539</del>	plus	<del>\$5.92</del>	<del>\$5.53</del>	<del>\$11.45</del>	50,000	_	\$25,161	\$13,204	\$38,365	plus	\$6.22	\$5.81	\$12.03	50,000	
		50,000 100,000	\$25,739 \$27,514	\$14,238 \$16,137	\$39,977 \$43,651	plus plus	\$3.55 \$3.55	\$3.80 \$3.80	\$7.35 \$7.35	100,000	s.t.	\$27,025 \$28,889	\$14,949 \$16,943	\$41,974 \$45,832	plus plus	\$3.73 \$3.73	\$3.99 \$3.99	\$7.72 \$7.72	100,000	) s.t.
" "	Tenant Improvements	1-250	\$621	\$2,033		pius	\$0.00	\$0.00	\$0.00			\$652	\$2,134	\$2,786	pius	\$0.00	\$0.00	\$0.00		$\top$
		251-500	<del>\$1.244</del>	\$2,404	<del>\$3,648</del>		\$0.00	\$0.00	\$0.00			\$1,306	\$2,524	\$3,830		\$0.00	\$0.00	\$0.00		+
		501-999	\$1,866	\$3,699	\$5,565		\$0.00	\$0.00	\$0.00			\$1,959	\$3,883	\$5,842		\$0.00	\$0.00	\$0.00		+
		1,000	\$4,375	\$6,076		plus	<del>\$10.41</del>	\$60.78	<del>\$71.19</del>	5,000	s.f.	\$4,593	\$6,379	\$10,972	plus	\$10.93	\$63.82	\$74.75	5,000	) s.f.
		5,000	<del>\$4,792</del>	\$8,507	<del>\$13,299</del>	plus	\$8.33	\$43.77	<del>\$52.10</del>	10,000	s.f.	\$5,031	\$8,932	\$13,963	plus	\$8.75	\$45.96	\$54.71	10,000	0 s.f.
		10,000	<del>\$5,209</del>	<del>\$10,696</del>	<del>\$15,905</del>	plus	<del>\$4.18</del>	<del>\$21.88</del>	<del>\$26.06</del>	20,000	-	\$5,469	\$11,230	\$16,699	plus	\$4.39	\$22.97	\$27.36	20,000	_
		20,000 50,000	\$5,625 \$6,042	\$12,884 \$14,585	\$18,509 \$20,627	plus	\$1.39 \$0.84	\$5.67 \$3.90	\$7.06 \$4.74	50,000 100,000	s.f.	\$5,906 \$6,344	\$13,528 \$15,314	\$19,434 \$21,658	plus	\$1.46 \$0.88	\$5.95 \$4.10	\$7.41 \$4.98	50,000	_
		100,000		\$14,585 \$16.530		plus plus	\$0.84	\$3.90 \$3.90		100,000	S.I.	\$6,780		\$21,658	plus plus	\$0.88	\$4.10	\$4.98 \$4.98	100,000	J S.T.
"M"	New	1,000	\$16,943	\$5,338	\$22,281	plus	\$40.33	\$53.42	\$4.74 \$93.75	5,000	s.f.	\$17,790	\$5,604	\$23,394	plus	\$42.35	\$56.09	\$98.44	5,000	) s.f.
		5,000	\$18,557	\$7,476		plus	\$32.28	\$38.43	\$70.71	10,000		\$19,484	\$7,849	\$27,333	plus	\$33.89	\$40.35	\$74.24	10,000	_
		10,000	<del>\$20,171</del>	\$9,397	\$29,568	plus	<del>\$16.14</del>	<del>\$19.23</del>	<del>\$35.37</del>	20000	s.f.	\$21,179	\$9,866	\$31,045	plus	\$16.95	\$20.19	\$37.14	20000	_
		20,000	<del>\$21,786</del>	\$11,320	\$33,106	plus	\$ <del>5.38</del>	\$4.99	<del>\$10.37</del>	50,000		\$22,875	\$11,886	\$34,761	plus	\$5.65	\$5.24	\$10.89	50,000	
		50,000 100,000	\$23,399 \$25,013	\$12,815 \$14,523	\$36,214 \$39,536	plus plus	\$3.23 \$3.23	\$3.42 \$3.42	\$6.65 \$6.65	100,000	s.f.	\$24,568 \$26,263	\$13,455 \$15,249	\$38,023 \$41,512	plus plus	\$3.39 \$3.39	\$3.59 \$3.59	\$6.98 \$6.98	100,000	J S.f.
"M"	Tenant Improvements	1-250	\$621			pius	\$0.00	\$0.00	\$0.00			\$652	\$2,134	\$2,786	pius	\$0.00	\$0.00	\$0.00		
		251-500	<del>\$1,244</del>	\$2,404	\$3,648		\$0.00	\$0.00	\$0.00	ļ —	Н	\$1,306	\$2,524	\$3,830		\$0.00	\$0.00	\$0.00		$\forall$
		501-999	<del>\$1,866</del>	\$3,699			\$0.00	\$0.00	\$0.00			\$1,959	\$3,883	\$5,842		\$0.00	\$0.00	\$0.00		$\Box$
		1,000	<del>\$3,579</del>	<del>\$5,470</del>	<del>\$9,049</del>	plus	<del>\$8.54</del>	<del>\$54.67</del>	<del>\$63.21</del>	5,000	s.f.	\$3,757	\$5,743	\$9,500	plus	\$8.97	\$57.40	\$66.37	5,000	
		5,000	\$3,920	<del>\$7,656</del>	<del>\$11,576</del>	plus	\$6.80	\$39.41	\$46.21	10,000	-	\$4,116	\$8,038	\$12,154	plus	\$7.14	\$41.38	\$48.52	10,000	_
		10,000	\$4,261 \$4,600	\$9,626	\$13,887	plus	\$3.42	\$19.69	\$23.11	20,000		\$4,474	\$10,107	\$14,581	plus	\$3.59	\$20.67	\$24.26	20,000	_
		20,000 50,000	\$4,602 \$4,943	\$11,595 \$13,127	\$16,197 \$18,070	plus plus	\$1.13 \$0.68	\$5.10 \$3.51	\$6.23 \$4.19	50,000 100,000		\$4,832 \$5,190	\$12,174 \$13,783	\$17,006 \$18,973	plus plus	\$1.19 \$0.71	\$5.36 \$3.69	\$6.55 \$4.40	50,000	_
		100,000	\$5,284		\$20,161	plus	\$0.68	\$3.51	\$4.19	100,000	J.1.	\$5,190	\$15,620	\$10,973	plus	\$0.71	\$3.69	\$4.40	100,000	. 0.1.
"R-1/	New	1,500	\$21,958			plus	\$34.87	\$57.17	\$92.04	7,500	s.f.	\$23,055	\$9,002	\$32,057	plus	\$36.61	\$60.03	\$96.64	7,500	o s.f.
R-2"		7,500	\$24,051	\$12,005	• \$36,056	plus	\$27.88	\$41.18	\$69.06	15,000		\$25,253	\$12,605	\$37,858	plus	\$29.27	\$43.24	\$72.51	15,000	
		15,000	\$26,142	\$15,093	<del>\$41,235</del>	plus	\$13.93	\$20.57	\$34.50	30,000	-	\$27,449	\$15,847	\$43,296	plus	\$14.63	\$21.60	\$36.23	30,000	_
		30,000	<del>\$28,233</del>	\$18,180	<del>\$46,413</del>	plus	<del>\$4.65</del>	\$5.33	<del>\$9.98</del>	75,000	s.f.	\$29,644	\$19,089	\$48,733	plus	\$4.88	\$5.60	\$10.48	75,000	) s.f.
		75,000	<del>\$30,326</del>	\$20,583	\$50,909	plus	<del>\$2.79</del>	\$3.66	<del>\$6.45</del>	150,000	s.f.	\$31,842	\$21,612	\$53,454	plus	\$2.93	\$3.84	\$6.77	150,000	) s.f.
		150,000	<del>\$32,417</del>	<del>\$23,325</del>	<del>\$55,742</del>	plus	<del>\$2.79</del>	<del>\$3.66</del>	<del>\$6.45</del>	<b>!</b>		\$34,037	\$24,491	\$58,528	plus	\$2.93	\$3.84	\$6.77		$oldsymbol{ol}}}}}}}}}}}}}}}}}}$

						С	URRENT FE								N	EW Schedule				
							All	Constr	uction Types						All Construction Types					
								Cost II	ncrement							Cost Increment				
CBC		Min.	Base Perr	nit Enn	Current	fo	r each additio	nal 100 s.	f. or fraction ther	eof, to and		Base Perr	mit Enn	N	fc	or each addition	nal 100 s.f	or fraction there	of, to and	
occ. Class	Project Type	Project Size (sf)	base Peri	IIIL Fee	Fee			inc	luding			base Peri	IIIL Fee	New Fee			inclu	uding		
Class		3126 (31)	Inspection	Plan Check	Total Base Fee		Inspection	Plan Check	Total Inspection & Plan Check Modifier			Inspection	Plan Check	Total Base Fee		Inspection	Plan Check	Total Inspection & Plan Check Modifier		
"R-1 / R-2"	Tenant Improvements	1-250	<del>\$621</del>	<del>\$2,033</del>	<del>\$2,654</del>		<del>\$0.00</del>	\$0.00	<del>\$0.00</del>			\$652	\$2,134	\$2,786		\$0.00	\$0.00	\$0.00		
		251-500	<del>\$1,244</del>	<del>\$2,404</del>	<del>\$3,648</del>		\$0.00	\$0.00	<del>\$0.00</del>			\$1,306	\$2,524	\$3,830		\$0.00	\$0.00	\$0.00		
		501-1,499	<del>\$1,866</del>	\$3,699	<del>\$5,565</del>		\$0.00	\$0.00	<del>\$0.00</del>			\$1,959	\$3,883	\$5,842		\$0.00	\$0.00	\$0.00		
		1,500	<del>\$15,372</del>	\$6,620	<del>\$21,992</del>	plus	<del>\$24.39</del>	<del>\$44.15</del>	<del>\$68.54</del>	7,500	s.f.	\$16,140	\$6,951	\$23,091	plus	\$25.61	\$46.36	\$71.97	7,500	s.f.
		7,500	<del>\$16,835</del>	\$9,269	<del>\$26,104</del>	plus	<del>\$19.53</del>	<del>\$31.77</del>	<del>\$51.30</del>	15,000	s.f.	\$17,676	\$9,732	\$27,408	plus	\$20.51	\$33.36	\$53.87	15,000	s.f.
		15,000	<del>\$18,299</del>	<del>\$11,651</del>	<del>\$29,950</del>	plus	\$9.77	<del>\$15.90</del>	<del>\$25.67</del>	30,000	s.f.	\$19,213	\$12,233	\$31,446	plus	\$10.26	\$16.70	\$26.96	30,000	s.f.
		30,000	<del>\$19,764</del>	<del>\$14,036</del>	<del>\$33,800</del>	plus	<del>\$3.26</del>	<del>\$4.13</del>	<del>\$7.39</del>	75,000	s.f.	\$20,752	\$14,737	\$35,489	plus	\$3.42	\$4.34	\$7.76	75,000	s.f.
		75,000	<del>\$21,227</del>	<del>\$15,890</del>	<del>\$37,117</del>	plus	<del>\$1.95</del>	<del>\$2.82</del>	<del>\$4.77</del>	150,000	s.f.	\$22,288	\$16,684	\$38,972	plus	\$2.05	\$2.96	\$5.01	150,000	s.f.
		150,000	<del>\$22,692</del>	\$18,009	<del>\$40,701</del>	plus	<del>\$1.95</del>	<del>\$2.82</del>	<del>\$4.77</del>			\$23,826	\$18,909	\$42,735	plus	\$2.05	\$2.96	\$5.01		
"R-3"	New Dwellings	1,000	<del>\$15,768</del>	<del>\$5,734</del>	<del>\$21,502</del>	plus	<del>\$1,244.93</del>	<del>\$57.27</del>	<del>\$1,302.20</del>	1,500	s.f.	\$16,556	\$6,020	\$22,576	plus	\$1,307.18	\$60.13	\$1,367.31	1,500	) s.f.
	(see Misc. Schedule	1,500	<del>\$21,993</del>	\$6,020	<del>\$28,013</del>	plus	<del>\$331.79</del>	<del>\$57.27</del>	<del>\$389.06</del>	2,000	s.f.	\$23,092	\$6,321	\$29,413	plus	\$348.38	\$60.13	\$408.51	2,000	s.f.
	for additions or remodels)	2,000	<del>\$23,652</del>	<del>\$6,307</del>	\$ <del>29,959</del>	plus	<del>\$456.57</del>	<del>\$57.39</del>	<del>\$513.96</del>	3,000	s.f.	\$24,834	\$6,622	\$31,456	plus	\$479.40	\$60.26	\$539.66	3,000	s.f.
	See Footnote	3,000	<del>\$28,217</del>	\$6,880	\$35,097	plus	<del>\$456.44</del>	<del>\$28.63</del>	<del>\$485.07</del>	5,000	s.f.	\$29,627	\$7,224	\$36,851	plus	\$479.26	\$30.06	\$509.32	5,000	s.f.
		5,000	<del>\$37,346</del>	<del>\$7,453</del>	\$44,799	plus	<del>\$124.52</del>	<del>\$11.48</del>	<del>\$136.00</del>	10,000	s.f.	\$39,213	\$7,825	\$47,038	plus	\$130.75	\$12.05	\$142.80	10,000	s.f.
		10,000	<del>\$43,572</del>	\$8,027	<del>\$51,599</del>	plus	<del>\$124.52</del>	<del>\$11.48</del>	<del>\$136.00</del>			\$45,750	\$8,428	\$54,178	plus	\$130.75	\$12.05	\$142.80		
"S"	New	1,000	<del>\$13,555</del>	<del>\$4,746</del>	<del>\$18,301</del>	plus	<del>\$32.28</del>	<del>\$47.45</del>	<del>\$79.73</del>	5,000	s.f.	\$14,232	\$4,983	\$19,215	plus	\$33.89	\$49.82	\$83.71	5,000	s.f.
		5,000	<del>\$14,847</del>	<del>\$6,644</del>	<del>\$21,491</del>	plus	<del>\$25.80</del>	<del>\$34.18</del>	<del>\$59.98</del>	10,000	s.f.	\$15,589	\$6,976	\$22,565	plus	\$27.09	\$35.89	\$62.98	10,000	s.f.
		10,000	<del>\$16,136</del>	\$8,352	\$24,488	plus	<del>\$12.92</del>	<del>\$17.09</del>	<del>\$30.01</del>	20,000	s.f.	\$16,942	\$8,769	\$25,711	plus	\$13.57	\$17.94	\$31.51	20000	s.f.
		20,000	<del>\$17,427</del>	<del>\$10,062</del>	<del>\$27,489</del>	plus	<del>\$4.31</del>	<del>\$4.43</del>	<del>\$8.74</del>	50,000	s.f.	\$18,298	\$10,565	\$28,863	plus	\$4.53	\$4.65	\$9.18	50,000	s.f.
		50,000	<del>\$18,718</del>	<del>\$11,390</del>	\$30,108	plus	<del>\$2.58</del>	\$3.03	<del>\$5.61</del>	100,000	s.f.	\$19,653	\$11,959	\$31,612	plus	\$2.71	\$3.18	\$5.89	100,000	s.f.
		100,000	\$20,009	<del>\$12,909</del>	\$32,918	plus	<del>\$2.58</del>	\$3.03	<del>\$5.61</del>			\$21,009	\$13,554	\$34,563	plus	\$2.71	\$3.18	\$5.89		
"S"	Tenant Improvements	1-250	<del>\$621</del>	<del>\$2,033</del>	<del>\$2,654</del>		\$0.00	\$0.00	\$0.00			\$652	\$2,134	\$2,786		\$0.00	\$0.00	\$0.00		
		251-500	<del>\$1,244</del>	\$2,404	\$3,648		\$0.00	\$0.00	<del>\$0.00</del>			\$1,306	\$2,524	\$3,830		\$0.00	\$0.00	\$0.00		
		501-999	<del>\$1,866</del>	\$3,699	<del>\$5,565</del>		\$0.00	\$0.00	<del>\$0.00</del>			\$1,959	\$3,883	\$5,842		\$0.00	\$0.00	\$0.00		
		1,000	<del>\$3,181</del>	\$4,861	\$8,042	plus	<del>\$7.58</del>	\$48.64	<del>\$56.22</del>	5,000	s.f.	\$3,340	\$5,104	\$8,444	plus	\$7.96	\$51.07	\$59.03	5,000	s.f.
		5,000	\$3,484	\$6,806	\$10,290	plus	\$6.07	\$35.00	<del>\$41.07</del>	10,000	s.f.	\$3,658	\$7,146	\$10,804	plus	\$6.37	\$36.75	\$43.12	10,000	s.f.
		10,000	\$3,788	\$8,556	<del>\$12,344</del>	plus	\$3.02	<del>\$17.50</del>	<del>\$20.52</del>	20,000	s.f.	\$3,977	\$8,983	\$12,960	plus	\$3.17	\$18.38	\$21.55	20,000	s.f.
		20,000	\$4,090	\$10,306	<del>\$14,396</del>	plus	<del>\$1.02</del>	\$4.54	<del>\$5.56</del>	50,000	s.f.	\$4,294	\$10,821	\$15,115	plus	\$1.07	\$4.77	\$5.84	50,000	s.f.
		50,000	<del>\$4,394</del>	\$11,668	<del>\$16,062</del>	plus	<del>\$0.61</del>	\$3.11	<del>\$3.72</del>	100,000	s.f.	\$4,613	\$12,251	\$16,864	plus	\$0.64	\$3.27	\$3.91	100,000	s.f.
		100,000	<del>\$4,697</del>	\$13,224	\$17,921	plus	<del>\$0.61</del>	\$3.11	<del>\$3.72</del>			\$4,931	\$13,885	\$18,816	plus	\$0.64	\$3.27	\$3.91		
	All Shells	1,000	<del>\$10,978</del>	\$4,203	<del>\$15,181</del>	plus	<del>\$26.15</del>	\$42.03	<del>\$68.18</del>	5,000	s.f.	\$11,526	\$4,413	\$15,939	plus	\$27.46	\$44.13	\$71.59	5,000	s.f.
		5,000	<del>\$12,025</del>	\$5,884	\$17,909	plus	\$20.92	\$30.26	<del>\$51.18</del>	10,000	s.f.	\$12,626	\$6,178	\$18,804	plus	\$21.97	\$31.77	\$53.74	10,000	s.f.
		10,000	<del>\$13,070</del>	\$7,398	<del>\$20,468</del>	plus	<del>\$10.45</del>	<del>\$15.13</del>	<del>\$25.58</del>	20,000	s.f.	\$13,723	\$7,767	\$21,490	plus	\$10.97	\$15.89	\$26.86	20,000	s.f.
		20,000	<del>\$14,116</del>	\$8,911	<del>\$23,027</del>	plus	<del>\$3.49</del>	\$3.93	<del>\$7.42</del>	50,000	s.f.	\$14,821	\$9,356	\$24,177	plus	\$3.66	\$4.13	\$7.79	50,000	s.f.
		50,000	<del>\$15,162</del>	\$10,089	<del>\$25,251</del>	plus	<del>\$2.10</del>	<del>\$2.69</del>	<del>\$4.79</del>	100,000	s.f.	\$15,920	\$10,593	\$26,513	plus	\$2.21	\$2.82	\$5.03	100,000	s.f.
		100,000	<del>\$16,208</del>	\$11,434	\$27,642	plus	<del>\$2.10</del>	\$2.69	<del>\$4.79</del>			\$17,018	\$12,005	\$29,023	plus	\$2.21	\$2.82	\$5.03		

Footnote: New Dwellings under 1,000 SF to be proportionally charged based on size. (Base Fee)(size factor)

Example: 450SF ADU

450SF/1000SF=0.45 , (\$22,576) (0.45)= \$10,159

# City of Santa Barbara Building Fees FEE SCHEDULE FOR MISCELLANEOUS ITEMS

All other services not specifically identified in the fee schedule will be charged at an hourly rate

Work Item	Unit	Current Fee	Proposed Fee
ADU Sign / Replacement	each	\$20	\$21
ADU-Preapproval Plan Check	Guon	<b>\$25</b>	Ψ21
0-500 s.f.	each	\$2,150	\$2,257
501-800 s.f	each	\$3,225	\$3,386
751-999 s.f.	each	\$4,301	\$4,516
ADU-Preapproved Permit Plan Check		<b>+</b> 1,000	<b>4</b> 1,0 10
0-500 s.f.	each	\$1,434	\$1,505
501-800 s.f	each	\$2,150	\$2,257
751-999 s.f.	each	\$ <del>2,867</del>	\$3,010
Antenna		7 / 2 2	V 2 / 2
Cellular/Mobile Phone, free-standing	each	\$894	\$938
Cellular/Mobile Phone, attached to building	each	\$688	\$722
Architectural Design Compliance	Minimum	\$205	\$215
Awning/Canopy (supported by building)	each	\$474	\$497
Carport	each	\$1,382	\$1,451
Deck	each	\$990	\$1,039
Demolition			
Residential	each	\$494	\$518
Commercial	each	\$702	\$737
Driveway Gate			
Manual	each	\$1,188	\$1,247
Electric	each	\$1,577	\$1,655
Electrical			
Electrical Generator	each	\$514	\$539
Fire Alarm Wiring	each	\$805	\$845
Festival Wiring (Weekend)	each	\$514	\$539
Festival Wiring (Weekday)	each	\$288	\$302
Misc. Electrical (Residential) (New, Replacement, Upgrade)			
1-10 Lights, Switch and/or Receptacles	1 to 10	\$412	\$432
6-10 Lights, Switch and/or Receptacles	6 to 10	<del>\$517</del>	<del>\$542</del>
11-20 Lights, Switch and/or Receptacles	11 to 20	\$621	\$652
Photovoltaic (PV) System (Residential)			
15 kW or less	each	\$450	\$450
More than 15 kW	each	\$500	\$500
Each kW above 15 kW	each kW	\$15	\$15

	1		
Work Item	Unit	Current Fee	Proposed Fee
Photovoltaic (PV) System (Commercial)			
50 kW or less	each	\$1,000	\$1,000
50 kW - 250 kW	each	\$1,000	\$1,000
Each kW above 50 kW	each kW	\$7	\$7
More than 250 kW	each	\$2,400	\$2,400
Each kW above 250 kW	each kW	\$5	\$5
Solar Thermal System (Residential)			
10 kW or less	each	\$450	\$450
Each kW above 10 kW	each kW	\$15	\$15
Solar Thermal System (Commercial)			
30 kW or less	each	\$1,000	\$1,000
30 kW - 260 kW	each	\$1,000	\$1,000
Each kW above 30 kW	each kW	\$7	\$7
More than 260 kW	each	\$2,610	\$2,610
Each kW above 260 kW	each kW	\$5	\$5
Electric Vehicle Charging Station			
Residential	each	\$300	\$315
Commercial	each	\$656	\$688
Rewire (Comm. And Residential)	up to 1,500 s.f.	\$805	\$845
Each additional 1,000 s.f.	each 1,000 s.f.	\$300	\$315
Service <400 amp (new, upgrade, temp, relocate)	each	\$412	\$432
Service >=400 amp	each	\$714	\$749
Temp Power	each	\$412	\$432
Fence or Freestanding Wall (non-masonry)			
First 100 lf	up to 100 l.f.	\$205	\$215
Each additional 100 If	each 100 l.f.	\$102	\$107
Fence or Freestanding Wall (masonry)			
Masonry, Standard (<6 feet high)	up to 100 l.f.	\$1,187	\$1,246
Each additional 100 If	each 100 l.f.	\$300	\$315
Masonry, Standard (6-108 feet high)	up to 100 l.f.	\$1,382	\$1,451
Each additional 100 If	each 100 l.f.	\$494	\$518
Masonry, Special Design (>10' high)	up to 100 l.f.	\$1,984	\$2,083
Each additional 100 lf	each 100 l.f.	\$598	\$627
Fireplace			
Masonry	each	\$898	\$942
Pre-Fabricated / Metal	each	\$714	\$749
Flood Plain Management Plan Review	each 30 min.	\$184	\$193
Garage (detached & attached residential)	each	\$1,984	\$2,083

Work Item	Unit	Current Fee	Proposed Fee
Grading			
Grading Plan Check	each 30 min.	\$184	\$193
Grading Inspection	each 30 min.	\$205	\$215
Mechanical			
Furnace - New or Replace	each	\$598	\$627
Wall Heater (new or replace)	each	\$300	\$315
Hood - Commercial	each	\$1,360	\$1,428
Rooftop & Misc. Equipment	each	\$783	\$822
Miscellaneous			
After-Hours Inspection	each	\$828	\$869
Inspection / Code Enforcement Activity	each 30 min.	\$205	\$215
Partial Inspection Time	each 30 min.	\$205	\$215
Plan Check Time	each 30 min.	\$184	\$193
Reinspection Fee	each	\$205	\$215
Repetitive Unit Plan Check Fee (50% of Plan Check)	each	50% Plan Check	50% Plan Check
Third Party Plan Check	each	Actual Cost	Actual Cost
Outdoor Dining Private Property BLD Pre-Application	each	\$539	\$565
Patio Cover	each	\$1,014	\$1,064
Paving & Restriping <3000 s.f.	each	\$483	\$507
Paving & Restriping >3000 s.f.	each	\$772	\$810
Plumbing			
Backwater Valve	each	\$205	\$215
Earthquake Shutoff Device	each		\$215
Gas/Water Line Replacement	each	\$205	\$215
Grease Trap	each	\$390	\$409
Grey Water System	each	\$1,083	\$1,137
Grey Water Single Fixture	each	\$300	\$315
Fire System (Counter Time)	each	\$184	\$193
Sewer Replacement	each	\$412	\$432
Water Heater	each	\$310	\$325
Stucco Applications	up to 2,500 s.f.	\$412	\$432
Additional Stucco Application	each 1,000 s.f.	\$102	\$107
Retaining Wall (concrete or masonry)			
Standard (up to 50 lf)	each	\$1,106	\$1,161
Additional retaining wall	each	\$277	\$290
Special Design, 3-10' high (up to 50 lf)	each	\$1,509	\$1,584
Additional retaining wall	each	\$367	\$385
Special Design, over 10' high (up to 50 lf)	each	\$2,214	\$2,324
Additional retaining wall	each	\$553	\$580
Gravity / Crib Wall, 0-10' high (up to 50 lf)	each	\$1,198	\$1,257
Additional Gravity / Crib Wall	each	\$367	\$385
Gravity / Crib Wall, over 10' high (up to 50 lf)	each	\$1,695	\$1,779
Additional Gravity / Crib Wall	each	\$553	\$580

Work Item	Unit	Current Fee	Proposed Fee
Reroofing			
Over Existing Roof (no pre-roof insp. req.) <30SQ	each 30 SQ	\$412	\$432
Additional Area Over 30 SQ	each 30 SQ	\$135	\$141
Structural Work Required - (each 30 SQ) (add'l)	each 30 SQ	\$320	\$336
Tear Off w / Pre Roof Insp.	each 30 SQ	\$551	\$578
Additional Area Over 30 SQ	each 30 SQ	\$205	\$215
Structural Work Required - (each 30 SQ) (add'l)	each 30 SQ	\$390	\$409
Remodels R3			
Remodel R3 - Up to 150 s.f.	each	\$919	\$964
Remodel R3 - 151-300 s.f.	each	\$1,840	\$1,932
Remodel R3 - Up to 150 s.f. Kitchen/Bath	each	\$1,118	\$1,173
Remodel R3 - 151-300 s.f. Kitchen/Bath	each	\$2,237	\$2,348
Additional 300 s.f.	each	\$540	\$567
Room Addition			
Up to 300 s.f.	up to 300 s.f.	\$3,183	\$3,342
Additional 300 s.f.	each 300 s.f.	\$598	\$627
Sauna - steam	each	\$355	\$372
Seismic Retrofit with City Plans (0.5 hr plan check and 1 hr inspection)	each	\$594	\$623
Siding			
Stone and Brick Veneer (interior or exterior)	up to 2,500 s.f.	\$598	\$627
All Other	up to 2,500 s.f.	\$507	\$532
Additional 1,000 s.f.	each 1,000 s.f.	\$102	\$107
Signs (new or replacement)			
OTC - Ground / Roof / Projecting Signs	each	\$205	\$215
Add For Footing and/or Elec. Insp. (if req.)	each	\$205	\$215
Add For Plan Check (if req.)	each	\$367	\$385
Add For Elec. Plan Check (if req.)	each	\$184	\$193
Wall, Electric	each	\$267	\$280
Skylight			
Less than 10 s.f.	each	\$300	\$315
Greater than 10 s.f. or structural	each	\$494	\$518
Spa or Hot Tub (Pre-fabricated)	each	\$588	\$617
Storage Racks	up to 100 l.f.	\$772	\$810
each additional 100 lf	each 100 l.f.	\$195	\$204
Stormwater System PC/Inspection (4 hr min for PC)	each	\$3,138	\$3,294
Swimming Pool / Spa/Pond			
Fiberglass	each	\$1,569	\$1,647
Gunite (up to 800 s.f.)	each	\$2,237	\$2,348
Additional pool (over 800 s.f.)	each	\$390	\$409
Commercial pool (up to 800 s.f.)	each	\$2,930	\$3,076
Commercial pool (over 800 s.f.)	each	\$390	\$409

Work Item	Unit	Current Fee	Proposed Fee
Window or Sliding Glass Door			
Replacement	each 10	\$494	\$518
New Window (non structural)	each 2	\$390	\$409
New window (structural shear wall/masonry)	each 2	\$494	\$518

#### **SECTION 3. OTHER FEES**

Current Fee Proposed Fee 1. Strong Motion Instrumentation and Seismic Hazard Mapping Fee (State of CA) State of CA Fee No Change (a) All applicants for building permits within the City shall pay a fee to the City for transfer to the State to implement the State's earthquake monitoring program. This fee shall be paid by the applicant to the City in an amount determined in accordance with the State's fee methodology set forth below: (1) Group R occupancies, as defined in the California Building Code (Part 2 of Title 24 of the California Code of Regulations), one to three stories in height, except hotels and motels, shall be assessed at the rate of thirteen dollars (\$13) per one hundred thousand dollars (\$100,000) of construction valuation, with appropriate fractions thereof. (2) All buildings not included in paragraph 1 above. For example, residential buildings over 3 stories, all office buildings, warehouses, factories and other manufacturing or processing facilities, restaurants, and other nonresidential buildings, shall be assessed at the rate of twenty-eight dollars (\$28) per one hundred thousand dollars (\$100,000) of construction valuation, with appropriate fractions thereof. (3) The fee shall be the amount assessed under paragraph (1) or (2), depending on building type, or fifty cents (\$0.50), whichever is greater. State of CA Fee 2. Building Standards Commission Fee (State of CA) No Change The City shall collect a fee from any applicant for a building permit, assessed at the rate of four dollars (\$4) per one hundred thousand dollars (\$100,000) in construction valuation, as determined by the local building official, with appropriate fractions thereof, but not less than one dollar (\$1). The City may retain not more than 10 percent of the fees collected under this section for related administrative costs and for code enforcement education, including, but not limited to, certifications in the voluntary construction inspector certification program, and shall transmit the remainder of the funds to the California Building Standards Commission for deposit in the Building Standards Administration Special Revolving Fund established under Health & Safety Code Section 19831 7 Fees are required to be assessed as follows: **Building Permit Valuation** Fee \$1 - 25,000 or fraction thereof \$1 \$25,000.01 - 50,000 or fraction thereof \$2 \$50,000.01 - 75,000 or fraction thereof \$3 \$75,000.01 - 100,000 or fraction thereof \$4 Every \$25,000.01 or fraction thereof above \$100,000 Add \$1 3. Investigation Fees (including code enforcement, building, electrical, plumbing, mechanical, energy, accessibility, grading, **Total Hours** No Change requested site investigations and any form of investigation NOT specifically associated with an active permit) Investigation fee = Total hours that the assigned inspector logged for acquiring access and the field Investigation of the matter reported. (Minimum charge - one hour) 4. Technology Fee 8% No Change Fee covers maintenance, hardware, and upgrades of software for the permit tracking system. Fee: 8% of total permit fee 5. Growth Management/General Plan Update Fee 11% 11% Fee: 11% of total building permit fee (plan check and inspection) (This fee applies only to projects that create new square footage or the demolition and rebuilding of existing square footage. Child care centers and 100% affordable restricted housing projects are exempt from this fee.) 6. <u>Building and Fire Code Board of Appeals Hearing/Ratifications</u> 277 \$264 \$277

(This fee is not used for Administrative Citation Appeal Hearings)

					<u>Current Fee</u>	<u>Proposed Fee</u>
7.	Temporary Certificate of Occupancy (	CO) Fe	<u>e</u>	\$ 1,191	\$1,135	\$1,191
	inspect and remind TCO holders	of the n using al	eed to obtain their Certificate of 3 additional hours of City staff	nspection time, that is often needed to re- Occupancy. TCO holders that obtain their time will receive a refund of this fee based		
8.	Archived Plans Duplication and Proces	ssing Fe	e <u>s</u>			
	Fees authorized by the State Health at of construction plans by local jurisdiction			ssing, retention, and storage of duplications		
	The PDF duplication process of official professional approval, a processing fe			) to be sent to obtain owner/licensed design		
	1 letter/1-5 plan pages	\$	95		\$95	No Change
	1 letter/6-10 plan pages	\$	145		\$145	No Change
	1 letter/11-15 plan pages	\$	190		\$190	No Change
	1 letter/16+ plan pages	\$	240		\$240	No Change
	plus actual copy costs	•			,	- 0
	2+ letters/1-5 plan pages	\$	145		\$145	No Change
	2+ letters/6-10 plan pages	\$	190		\$190	No Change
	2+ letters/11-15 plan pages	\$	240		\$240	No Change
	2+ letters/16+ plan pages	\$	285		\$285	No Change
	plus actual copy costs	Ψ	203		<b>\$250</b>	140 Change
	The PDF duplication process of official person, a processing fee will be charge		n which the owner/licensed des	ign professional approval is obtained in		
	1-5 plan pages	\$	50		\$50	No Change
	6-10 plan pages	\$	95		\$95	No Change
	11-15 plan	\$	145		\$145	No Change
	16+ plan pages	\$	190		\$190	No Change
	The cost of duplication of plans shall b	e at cos	at time of pickup.			
9.	Record Certification Fee				\$65 / 20 pages	No Change
	\$65 per every 20 pages					
10.	Conversion of Paper Plans to PDF For	mat_				
	1-5 plan pages	\$	50		\$50	No Change
	6-10 plan pages	\$	95		\$95	No Change
	11-15 plan	\$	145		\$145	No Change
	16+ plan pages	\$	190		\$190	No Change
	For the conversion of paper plan draw processes:	ngs into	electronic PDF images for sub	mittal into the City's design and plan review		
	Upon application for permit, \$16	per pape	r plan sheet			
11.	Records Management				7%	No Change
	7% Of Planning and Building fee	5				
12.	Cashier Services				\$16	\$17

\$16 per transaction, not charged against fee transactions of less than \$200. Cashier Services Fee is charged against Planning, Building, Public Works, and all other land development fees.

Established by credit card processor - Currently 2.65%

No Change

All payments for Community Development permits and fees made with a credit card through the online platform will be charged a convenience fee calculated as a percentage of the total amounts charged on the credit card as payment for services and permits. The convenience fee is set by the credit card processor and is subject to change. The convenience fee is currently 2.65%.

13. Convenience Fee

#### FIRE DEPARTMENT FEE SCHEDULE

The California Fire Code and Title 8 of the Municipal Code authorize imposition and collection of fees for services rendered by the Fire Department.

Fire Department fees for permit applications, clearances, plan reviews, inspections and extraordinary services shall be as follows:

PLAN REVI	EW & CONSTRUCTION INSPECTION: Including initial plan review, one resubmittal, and	FY25 Fee	<b>Proposed Fee</b>
normal fie	ld inspections. Excessive resubmittals shall be billed at the established hourly rate with a	Amount	Amount
<b>(.01</b>	New Construction Site Review—Fire Flow & Construction Requirements	\$39.00	\$289.5
	·		
<b>.</b> .02	High fire landscape reviews	\$336.00	\$311.4
SYSTE	MS REVIEWS AND INSPECTIONS Including initial plan review, one resubmittal, and two fideral resubmittals shall be billed at the established hourly rate with a 1-hour minimal resubmittals.		. Excessive
<b>K.03</b>	Fire Sprinkler System—NFPA 13 New		
0.1	Up to 100 heads with 1 riser	\$613 plus \$0.74 cents a head	\$651.5
0.2	More than 100 heads with 1 riser	\$670.00 plus \$3.68 a head	\$723.9
0.3	Each additional riser	\$158.00	\$144.7
<b>(.04</b>	Fire Sprinkler Systems—NFPA 13/13R TI	_	
0.1	Up to 25 heads without calculation	\$331 plus \$4.41 a head	\$361.9
0.2	26 to 99 heads without calculation	\$331 plus \$4.41 a head	\$434.3
0.3	26-99 heads—INSPECTION ONLY	\$331.00	\$289.5
0.4	More than 100 heads or calculations required	\$331 plus \$4.41 a head	\$506.7
0.5	More than 100 heads—INSPECTION ONLY	\$331.00	\$361.9
<b>(.05</b>	Fire Sprinkler System – NFPA 13 R New		
0.1	One/Two family dwelling		\$434.3
(.06	Fire Sprinkler System—NFPA 13D New		
0.1	One/Two family dwelling	\$386.00 plus \$4.41 a head	\$289.5
0.2	One/Two family dwelling—INSPECTION ONLY	\$386.00	\$289.5
(.07	Underground Fire Protection System		
	Single hydrant OR single riser connection	\$331.00	\$289.5
0.2	Each additional connection to hydrant or riser	\$386.00	\$289.5
esubmitt	REVIEWS AND INSPECTIONS Including initial plan review, one resubmittal, and two field in als shall be billed at the established hourly rate with a 1-hour minimum.	nspections. Exc	essive
80.3	Fire Sprinkler and Fire Alarm Monitoring System	I 4	ı
0.1	Up to 5 initiating and/or 20 notification devices	\$502.00 plus \$6.62 per device	\$434.3
0.2	More than 5 initiating and/or 20 notification devices	\$502.00 plus \$6.62 per	\$579.:
0.3	Consideration with the system day showing CO2 544 200 forms in the	device	6200
0.3	Special extinguishing system: dry chemical, CO2, FM 200, foam, inert gas	\$221.00	\$289.

X.09		Fire Alarm Systems		
		,	\$502.00 plus	
	0.1	New fire alarm system < 25 devices	\$6.62 per	\$434.35
			device	
			\$502.00 plus	
	0.2	New fire alarm system – 25 to 75 devices	\$6.62 per	\$506.75
		,	device	
			\$502.00 plus	
	0.3	New fire alarm system > 75 devices	\$6.62 per	\$579.14
		,	device	
	0.4	TI fire alarm system < 25 devices	\$331.00	\$289.57
		TI fire alarm system > 25 devices	\$331.00	\$361.96
		Dedicated function fire alarm system (sprinkler monitoring, elevator recall, etc.)	\$331.00	\$289.57
X.10		Underground		·
	0.1	1 to 4 Hydrant/Riser	\$331.00	\$289.57
		5 to 10 Hydrant/Riser	\$331.00	\$289.57
X.11		Special Systems	700=:00	7 - 2 - 2
	0.1	Commercial cooking hood and duct system (per system)	\$221.00	\$289.57
		Spray booth, spraying area with mechanical ventilation	\$331.00	\$289.57
ARC	HITEC	TURAL REVIEWS AND INSPECTIONS Including initial plan review, one resubmittal, and t		ons. Excessive
		resubmittals shall be billed at the established hourly rate with a 1-hour mi	nimum.	
X.12		A Occupancy—Assembly		
	0.1	0—1,500 sq. ft.		\$434.35
		1,501—10,000 sq. ft.		\$506.75
		Greater than 10,000 sq. ft.		\$651.53
X.13	0.5	E Occupancy—Educational, other than day care		\$506.75
X.14		Day Care		<b>4300.73</b>
7.14	0.1	E or I-4 portable	T I	\$217.18
X.15	0.1	Repair Garage—S1 (include above ground hazardous materials review)		\$289.57
7.15		Structures for non-ambulatory or incapacitated occupancies: I-1. I-2, I2.1, R2.1		Ų203.37
X.16		(Recommended hours)		\$289.57
X.17		Structure with restrained occupants		
7.17	0.1	3 cells or less	T I	\$217.18
		More than 3 cells		\$289.57
X.18	0.2	R1/R2 Occupancy—Residential hotel, motel, apartment, condominium		Ş283.3 <i>1</i>
V.10	0.1	< 50 dwelling units per building	\$331.00	\$434.35
	0.1	< 30 dwelling drifts per building		Ş454.55
			\$386.00 plus \$4.41 for	
	0.2	51 - 150 dwelling units per building	each unit	\$579.14
			over 20	
	Λs	> 150 units per building	OVEI 20	לח כרדי
			¢221.00	\$723.92
X.19	0.4	Residential Dwelling (R-3) Other Commercial Construction	\$331.00	\$361.96
7.13	Ω 1	0 – 5,000 sq. ft.	\$221.00	¢424.25
		5,001 - 10,000 sq. ft.	\$331.00 \$441.00	\$434.35
	0.2	19,001 - 10,000 Sq. It.		\$579.14
			\$6.62 per	
	0.3	>10,000 sq. ft.	1,000 square feet over	\$723.92
			1 1	
			10,000	
X.20		R4 Occupancy—Licensed Day Care/Assisting Living—7 to 16 clients		\$289.57
				Ç203.37
X.21		High piled storage—code/commodity compliance		\$289.57
			_	

	SERVICES		
X.22	Resubmittal meetings		\$140.74
X.23	Alternate method and material request – 2 hour minimum/variance request		\$289.57
X.24	Written response to inquiry		\$140.74
X.25	Plan resubmittal charged on 3 <sup>rd</sup> and subsequent submittals		\$140.74
X.26	Plan revision		\$140.74
X.27	Re-stamp of plans		\$70.37
X.28	Plan review time and materials – 1 hour minimum		\$140.74
X.29	Inspection time and materials – 1 hour minimum		\$211.12
X.30	Reinspection fee charged when project is not ready for inspection or not approved during initial inspection		\$140.74
X.31	Penalty for failure to cancel scheduled inspection – recommend 50% of inspection fee		\$140.74
	ANNUAL FIRE CODE INSPECTIONS		
X.32	R1/R2 INSPECTIONS		
	3-9 units	\$132.00	\$217.18
0.2	10-49 units	\$198.00	\$289.57
0.3	50-99 units	\$265.00	\$361.96
0.4	>100 units	\$331.00	\$434.35
X.33	Commercial and or shell inspection 1,000 – 10,000 sq ft	\$259.00	\$289.57
X.34	Commercial and or shell inspection 10,001 – 25,000 sq ft	\$431.00	\$361.96
X.35	Commercial and or shell inspection 25,000 = sq ft	\$601.00	\$434.35
X.36	Detention facility		\$289.57
X.38	Nursing homes, mental hospitals & surgical centers	\$158 plus \$17 for every 10 clients over 12	\$434.35
X.39	Hospital	\$1,743.00	\$2,171.77
X.40	Pre inspection of residential care facility		\$217.18
X.41	Community care facility	\$158 plus \$17 for every 10 clients over 12	\$289.57
	SPECIAL PERMITS/INSPECTIONS		
X.42	Christmas tree lot	\$276.00	\$289.57
X.43	Bonfires, open fires, public burns	\$276.00	\$289.57
X.44	Carnivals, fairs, circus, outdoor assemblage	\$276.00	\$506.75
X.45	Fireworks	\$441.00 plus standby time	\$723.92
X.46	Tents, canopies, temporary membranes	\$276.00	\$289.57
X.47	Defensible space inspection	\$224.00	\$211.12
X.48	General enforcement case		\$211.12
X.49	Dead/dying/diseased tree inspection		\$140.74
X.50	Entertainment district inspections (downtown bars & restaurants)		\$217.18
X.51	Dance permits		\$217.18
X.52	Other fuels management inspections		\$211.12

	SPECIAL STANDBY		
X.53	Overcrowding	\$132.00 per hour for Cap. \$116 per hour for Eng. \$101 per hour for FF	\$144.78 per hour per employee
X.54	Movie/photo shoot	\$132.00 per hour for Cap. \$116 per hour for Eng. \$101 per hour for FF	\$144.78 per hour per employee
X.55	Special event	\$132.00 per hour for Cap. \$116 per hour for Eng. \$101 per hour for FF	\$144.78 per hour per employee
X.56	Public event, by request	\$132.00 per hour for Cap. \$116 per hour for Eng. \$101 per hour for FF	\$144.78 per hour per employee
	UNNECESSARY RESPONSES		
X.57	False alarm		
0.1	Testing/maintenance/alteration w/o fire department notification		\$144.78
	> 3 alarm system malfunctions within 12-month period	\$258.00	\$434.35
X.58	Illegal or non-permitted campfire, bonfire, outside cooking, or warming fire		\$289.57
	PUBLIC EDUCATION		4
X.59	CPR Class		\$289.57
X.60	Fire extinguisher training	\$130.00 plus \$7 per person over 10 and a \$25 materail fee for each extinguisher	\$289.57

	FIRE CODE PERMITS		
X.61	Aerosol	\$276.00	\$217.18
X.62	Assembly < 300 occupants	\$276.00	\$217.18
X.63	Assembly > 300 occupants	\$276.00	\$289.57
X.64	Carnivals & fairs	\$276.00	\$217.18
X.65	Combustible material storage – recommend hourly	\$276.00	\$217.18
X.66	Compressed gases	\$276.00	\$217.18
X.67	Cryogenic	\$276.00	\$217.18
X.68	Dry cleaning plants	\$276.00	\$217.18
X.69	Dust producing operation	\$276.00	\$217.18
X.70	Flammable liquids	\$276.00	\$217.18
X.71	Combustible liquids	\$276.00	\$217.18
X.72	Hazardous materials	\$276.00	\$217.18
X.73	High-plied storage	\$276.00	\$217.18
X.74	Industrial ovens	\$276.00	\$217.18
X.75	LP gas storage/exchange	\$276.00	\$217.18
X.76	Liquid/compressed gases – hazardous	\$276.00	\$217.18
X.77	Liquid/compressed gases - medical	\$276.00	\$217.18
X.78	Lumber yards & woodworking plants	\$276.00	\$217.18
X.79	Miscellaneous combustible storage	\$276.00	\$217.18
X.80	Motor vehicle fuel dispensing	\$276.00	\$217.18
X.81	Open flames & candles	\$276.00	\$217.18
X.82	Repair & service garage	\$276.00	\$217.18
X.83	Spraying or dipping operation	\$276.00	\$217.18
X.84	Storage of scrap tires, tire byproducts & tire rebuilding	\$276.00	\$217.18
X.85	Hot work	\$276.00	\$217.18
X.86	Aviation refuelers		
0.1	Initial	\$342.00	\$434.35
0.2	Renewal	\$171.00	\$217.18
0.3	Airport Fuel Tank Farm	\$684.00	\$723.92
	MISCELLANEOUS FEES, REVIEWS & INSPECTIONS		
X.87	Alternative method request/deferred submittal request		\$140.74
X.88	Design review/consultation meeting – hourly rate (1/2 hour minimum)		\$140.74
X.89	Evacuation plan review/fire drill monitoring		\$281.49
X.90	File search (providing research)		\$140.74
X.91	Technical research		\$211.12
X.92	New business inspection		\$217.18
X.93	Public schools site review		\$217.18
	ADMINISTRATIVE FEES		
X.94	Per Page Fee (per California Records Act)		0.05

# Deleted: FIRE DEPARTMENT FEE SCHEDULE¶

**Deleted:** The California Fire Code and Title 8 of the Municipal Code authorize imposition and collection of fees for services rendered by the Fire Department.¶

**Deleted:** Fire Department fees for permit applications, clearances, plan reviews, inspections and extraordinary services shall be as follows:¶

#### Deleted: SECTION 1 SPECIALTY PERMITS...¶

# Deleted: SECTION 3 PLAN REVIEW/FIELD TEST AND INSPECTIONS

Deleted: <#>Initial Review (no further action required) \$39¶
Fire Suppression Systems¶
Hood extinguishing system

Deleted: <#>\$221¶ Special Fire Suppression System \$386 plus \$4.41 per head plus \$6.62 per device¶ (BBQ, small spray-painting areas, dumpsters, etc.)¶

Hydraulically calculated system or pipe schedule system (new) Small 20-100 Heads: \$613 plus \$0.74 per head¶

Medium 101-250 Heads: \$670 plus \$3.68 per head Large 251 Heads and up: \$1,215 plus \$2.21 per head

Deleted: Sprinkler System NFPA 13, 13R¶

Deleted: Additional system test or inspection \$158 Sprinkler Alterations / Tenant Improvement: \$331 plus \$4.41 per head¶ Sprinkler system NFPA 13D \$386 per system plus \$4.41 per head¶ Spray booths (vehicle) ....[1]

Deleted: <#>Underground and Above Ground Flammable Liquid Storage Tanks Removal \$386 first tank/¶

\$93 each additional tank¶

Installation \$276 first tank/¶ \$93 each additional tank¶

LPG Tanks¶
Installation \$331 per tank¶

**Deleted:** <#>Medical Gas Systems \$331¶

**Deleted:** <#>High Fire Landscape¶ Plan Check \$336¶ Inspection \$336¶

Deleted: <#>Defensible Space Program¶
Inspection \$224¶
Each additional 1/2 Hour \$112¶

Deleted: SECTION 4 EXTRAORDINARY SERVICES,
STANDBY FIRE PERSONNEL AND/OR EQUIPMENT,
HAZARDOUS MATERIAL RESPONSE

Deleted: <#>Equipment (unmanned):¶
Standard fire engine \$197 per hour¶
Heavy Rescue vehicle \$261 per hour¶
Staff vehicle \$97 per hour¶
HazMat vehicle \$261 per hour¶
HazMat vehicle \$261 per hour¶
HazMat vehicle \$261 per hour¶
Aerial ladder truck \$591 per hour¶
Rescue/Command vehicle \$131 per hour¶
Rescue/Command vehicle \$131 per hour¶
Support materials Billed at cost¶
¶
Private Special Event Staffing - Charge the fully allocated hourly rate for all personnel involved plus any outside costs¶
Fire Captain \$132 per hour¶
Fire Engineer \$116 per hour¶
Fire Engineer \$110 per hour¶
Fire Engineer \$101 per hour¶
Fire Captain \$132 per hour¶
Fire Captain \$132 per hour¶
Fire Engineer \$116 per hour¶
Fire Engineer \$110 per hour¶

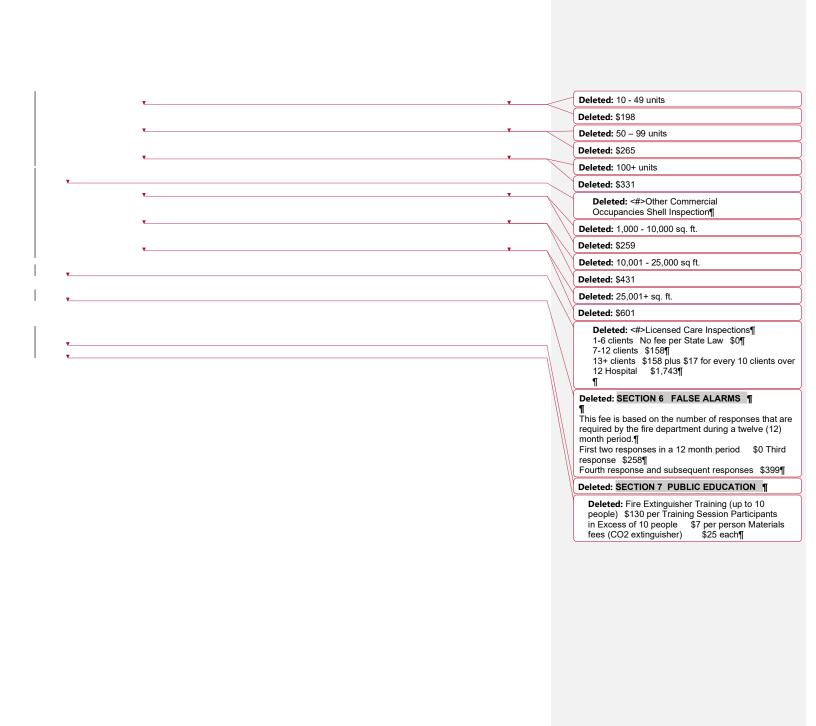
Fire Department Stand-By - Charge the fully allocated hourly rate for all personnel involved plus

# Deleted: SECTION 5 FIRE PREVENTION OCCUPANCY FIELD INSPECTION FEES ¶

any outside costs¶
Fire Captain \$132 per hour¶
Fire Engineer \$116 per hour¶
Firefighter \$101 per hour¶

**Deleted:** <#>Hotels, Motels, and Apartments (R-1 Occupancies) 3 - 9 units¶ One Hour (3 x 20 min.)

... [2]



# Deleted: SECTION 8: AIRPORT INSPECTION / PERMIT FEES

Deleted: <#>Aircraft Refueling Vehicle –
Initial \$342 per vehicle¶

¶
Aircraft Refueling Vehicle – Renewal \$171 per
vehicle (Quarterly Inspections) per year¶

¶
Airport Fuel Tank Farms \$684 per fuel farm
(Quarterly Inspections) per year¶
Inspection fees do not include the required Special
Permits for the vehicles and fuel farms.¶

### **LIBRARY FEES AND FINES**

### SECTION I. CHARGES FOR LIBRARYSERVICES

Color copies and printouts at fift	touts at twenty-five cents (\$0.25) per paç y cents (\$0.50) per <u>p</u> age.	Deleted: p	
B. Unreturned or Lost Materials			
Juvenile books	\$35.00		
Adult fiction	\$35.00		
Adult non-fiction	\$35.00		
Board Books	<u>\$20.00</u>		
Periodicals	\$10.00		
Books on CD	\$75.00		
Blu-ray	\$30.00		
DVDs	\$30.00		
₋aptop Computers	\$1,20 <b>0</b> .00	Deleted: 950	
_aptop Accessories	\$50.00		
Nireless hotspot	\$1 <u>7</u> 5,00	Deleted: 0	
Device (non-laptop) Accessories	\$25.00		
<u>Chromebooks</u>	\$350.00	Deleted: Accessories	
Pad	\$350.0 <u>0</u>	Deleted: Chromebooks	
<u> Hublet Tablet</u>	<u>\$225.00</u>	Deleted. Chilomebooks	( [1
ibrary of Things – Tier 1	\$25.00		
ibrary of Things - Tier 2	\$50.00	Deleted: 1	
₋ibrary of Things - Tier 3.	\$75.00	Deleted: 2	
ibrary of Things - Tier 4	\$100.00	Deleted: 3	
₋ibrary of Things - Tier <u>5</u> ,	\$150.00	Deleted: 4	
ibrary of Things - Tier 6	<u>\$200.00</u>	Deleted: 4	
<u>ibrary of Things - Tier 7</u>	<u>\$250.00</u>		
<u>ibrary of Things - Tier 8</u>	<u>\$300.00</u>		
<u>ibrary of Things - Tier 9</u>	<u>\$350.00</u>		
<u>ibrary of Things - Tier 10</u>	<u>\$400.00</u>		
<u> ibrary of Things - Tier 11</u>	<u>\$450.00</u>		
ibrary of Things - Tier 12	<u>\$500.00</u>		
ibrary of Things - Tier 13	<u>\$550.00</u>		
ibrary of Things - Tier 14	<u>\$600.00</u>		
<u>library of Things - Tier 15</u>	<u>\$650.00</u>		
<u> ibrary of Things - Tier 16</u>	<u>\$700.00</u>		
ibrary of Things - Tier 17	<u>\$750.00</u>		
ibrary of Things - Tier 18	\$800.00		
ibrary of Things - Tier 19	\$850.00		
ibrary of Things - Tier 20	\$900.00		
ibrary of Things - Tier 21	\$950.00		
<u>ibrary of Things - Tier 22</u>	<u>\$1,000.00</u>		

- C. At 30 days overdue, an item will be considered lost and the full replacement cost as set forth in B will be charged to the account. This fee will be refunded if the item is returned no later than 59 days after the due date. At 60 days overdue, the replacement cost will be permanent, even if the item is returned to the Library.
- D. At 60 days overdue and if the account has accrued \$40 or more in library fees, ten dollars (\$10.00) will be charged to the library account for the referral to a material recovery agency.
- E. Damaged Materials. A charge may be imposed for library owned materials commensurate with the damages as determined by the Library Director or the Director's designee. If replacement of the damaged item is required, lost materials fees will apply.
- F. Interlibrary Loan Materials Borrowed From Other Institutions. Twenty dollars (\$20.00) per item requested through interlibrary borrowing from outside the Santa Barbara Public Library, plus any charges imposed from the lending institution. Fees for overdue, damaged, or lost material will be as charged by the lending institution. The twenty-dollar (\$20.00) fee will not be applied when requesting materials from public libraries with resource-sharing agreements with the Santa Barbara Public Library.
- G. Interlibrary Loan Materials Sent to Other Institutions. Twenty dollars (\$20.00) for any materials or photocopies of Santa Barbara Public Library items requested by other institutions.
- H. Obituaries. Twenty-five dollars (\$25.00) charge for researching obituaries.
- I. General Research. Fifty dollars (\$50.00) for 30 minutes of research for requests received by mail/e-mail,
- J. USB Flash Drives. A charge of five dollars (\$5.00) for USB flashdrives.
- K. Book Club in a Bag Kits. A charge of twenty dollars (\$20.00) per book needing replacement.
- L. Library Merchandise: Items will be charged based on the below tier system, with costs assigned based on a minimum 20% net profit for the library.

Tier 1	\$1.00	Tier 7	\$25.00
Tier 2	\$2.00	Tier 8	\$30.00
Tier 3	\$3.00	Tier 9	\$35.00
Tier 4	\$5.00	Tier 10	\$40.00
Tier 5	\$10.00	Tier 11	\$50.00
Tier 6	\$20.00		

SECTION II. CHARGES FOR INDOOR ROOMRENTALS

#### Deleted: ¶

**Deleted:** <#>Replacement of Library Card. Two dollars (\$2.00) for each replacement of lost, stolen or damaged library card.¶

#### Deleted: ¶

[... [2]

### Deleted: ¶

**Deleted:** <#>Headphones. A charge of three dollars (\$3.00) for headphones.¶

A. Hourly Room Rental Rates (charged in 1-hour increments)

Main Faulkner Gallery \$200/hr
Faulkner Side Gallery, East or West \$50/hr
Tech Lab \$50/hr
Martin Luther King Jr. Wing \$100/hr
Montecito Community Hall \$50/hr

- B. Non-refundable reservation fee: \$50 (put toward total room rental cost)
- C. Audio visual equipment usage fee: \$150 (available for the Faulkner Galleries and Tech Lab)
- D. Setup fee (Faulkner Gallery East or West Wing, Tech Lab, Martin Luther King Jr. Wing, or Montecito Community Hall): \$50 (not applicable if renter does their own setup)
- E. Setup fee (Main Faulkner Gallery): \$100 (not applicable if renter does their own setup)

The Hourly Room Rental rate will be waived for any events that are open to the public, non-commercial, and during the Library's open hours. Fees are still applicable.

Deleted: ¶

Deleted: or

[... [3]

### SECTION III. CHARGES FOR OUTDOOR VENUERENTALS

A. Hourly Venue Rental Rates (charged in 1-hour increments)

Michael Towbes Upper Plaza \$275/hr Storytime Square \$50/hr Michael Towbes Lower Plaza \$150/hr

B. Non-refundable reservation fee: \$50 (put toward total venue rental cost)

Deleted: room

### SECTION IV. CHARGES FOR USE OF EXHIBIT SPACE

- A. Central Library Faulkner Gallery including rental of the art exhibit wall space for 1 calendar month as assigned, marketing of the exhibit, a scheduled 3hr room reservation from 4pm-7pm on First Thursday, permission to serve refreshments, and presence of security at First Thursday \$1000 per month.
- B. Central Library Faulkner Gallery East or Faulkner Gallery West including rental of the art exhibit wall space for 1 calendar month as assigned, marketing of the exhibit, a scheduled 3hr room reservation from 4pm-7pm on First Thursday, permission to serve refreshments, and presence of security at First Thursday-\$400 per month.

### SECTION V. EXTENDED USE FEES

A. The following schedule of fees shall apply to all books and other materials which are not returned on or before the due date:

		Deleted: ¶
	Material Category	Daily Rate/Maximum
4	Into although to an Matantala	#0.00/#04.00 an ab arras billed by
<u> 1.                                    </u>	Interlibrary loan Materials	\$2.00/\$24.00 or charges billed by Deleted:
	lending institution, whichever is	

\$2.00/day up to 60 days

B. Extended use fees begin accumulating on the day following the due date (except for laptop computers) and accrue for each succeeding day including weekends and holidays.

greater.

Laptop Computers

2.

C. Suspension of Library Checkout Privileges. Patrons accumulating charges of ten dollars (\$10.00) or more may have library checkout privileges suspended until such time as full payment is received.

# City of Santa Barbara Parks and Recreation Department



2025-2026

**Programs and Services Guide** 

&

**Schedule of Fees and Charges** 

Deleted: 2024

Deleted: 2025





# City of Santa Barbara Parks & Recreation Department

Deleted: 2025

Fiscal Year 2026

### SCHEDULE OF FEES AND CHARGES

The City Administrator or the Administrator's designee is authorized to make upward or downward adjustments in fees and charges set by this resolution to accommodate fluctuation in program costs and demand and to allow for flexibility in providing programs and services, including fee reductions associated with strategically designed, short-term promotions intended to increase participation in particular programs or activities. This authorization does not apply to Arts and Craft Show permit fees. Fees for new programs and services established during the course of the fiscal year, if not consistent with existing comparable program fees, shall require City Council approval.

### **TABLE OF CONTENTS**

Active Adults and Classes
Adapted Recreation
Aquatics
Golf Fees
Indoor Facility Rental Fees and Charges
Miscellaneous
Outdoor Rental Facilities Fees and Charges
Outdoor Sports Facilities
Tennis and Pickleball
Youth and Adult Sports
Youth Activities
RULES AND REGULATIONS
City Employee Activity Fee Discount Program
Indoor and Outdoor Facility Rentals Policies (Special Events, Photography/Filming)

ACTIVE ADULT	TS AND CLAS	SES				Resident Fee	Non-Resident Fee	
Activity	Location	Age Level	Registrati on Min/Max	Session Length	Activity Length	2025-2026 Fee or Charge	2025-2026 Fee or Charge	
Arts and Crafts Show Permit Fee	Chase Palm Park	All	290	Year-Round	Each Sun.+ 10 Sat. Holidays	\$294/new member fee for 6 months \$20 permit application fee	\$294/new member fee for 6 months \$20 permit application fee	
						\$588/1 year \$10 fee per payment with payment plan for renewing artists	\$588/1 year \$10 fee per payment with payment plan for renewing artists	
Arts and Crafts Show Advertising Fee	Chase Palm Park	All	280	Year-Round	Each Sun. <u>+</u> <u>10</u> Sat. Holidays	\$12/6 months \$24/12 months	\$12/6 months \$24/12 months	//
Carrillo Fitness Studio	Carrillo Recreation Center	18+	1/8	Year-Round	Match facility open hours	\$10/day-Adult \$5/day-Senior \$5/10-visit card- Adult \$45/10-visit card- Senior \$7/10-day pass-Adult \$58/30-day pass- Senior	\$11/day-Adult \$5/day-Senior \$63/10-visit card- Adult \$49/10-visit card- Senior \$85/month pass-Adult \$64/month pass-Senior	
Ceramics – Private Lesson	Chase Palm Park	All	5/10	Varies	Varies	\$ <u>54</u> , per hour	\$59 per hour	//
Ceramics – Adult Group Classes	Chase Palm Park	18+	5/15	1 class	2.5 hours	\$40/person	\$44/person	/ <sub>/</sub>
Ceramics – Youth Camps	Chase Palm Park	7-15	5/15	5 classes	3 hrs./day	\$ <u>263</u> /person	\$289/person	
Ceramics – Youth Parties	Chase Palm Park	5-18	5/15	1 class	90 minutes	\$431 up to 13 children, \$24 per extra child	\$474 up to 13 children. \$26 per extra child	
Inclusive Yoga	Carrillo Recreation Center	6+	5/12	6 classes	1 hr./class	\$3 <mark>7/</mark> session \$8/drop-in	\$41/session \$8/drop-in	
Spotlight Kids. Theater Camps	Carrillo Recreation Center Ballroom	6-12	10/28	1 week	MonFri.; 9am – 4pm	\$425/camp +\$50 materials fee	\$468/camp +\$50 materials fee	

Deleted: 2024-2025	
<b>Deleted:</b> 2024-2025	
Deleted: + 10	$\equiv$
	$\dashv$
Deleted: \$10/day	_
Deleted: 55	_
Deleted: 61	_
Deleted: 44	_
Deleted: 48	_
Deleted: 75	_
Deleted: month	
Deleted: 83	)
Deleted: 56	
Deleted: month	
Deleted: 62	
Deleted: 49	
Deleted: 4	
Deleted: \$36	
Deleted: 40	
Deleted: 258	
Deleted: 284	
Deleted: 392	
Deleted: 431	$\overline{}$
Deleted: Country 2-Step (Beginner & Intermediate [	11
Deleted: 5	_
Deleted: 39	$\dashv$
Deleted: ¶	<u>=</u>
Deleted: 438	=
Deleted: 482	$\dashv$

ACTIVE ADULT	S AND CLASS	SES				Resident Fee	Non-Resident Fee
Activity	Location	Age Level	Registrati on Min/Max	Session Length	Activity Length	2025-2026 Fee or Charge	<u>2025-2026</u> Fee or Charge
Stretch and Tone Membership	Carrillo Recreation Center (may also attend Davis Center class)	50+	N/A	Calendar Year	1 hr./day 3 days/week	\$50/single	\$55/single
Let it Go Yoga	Carrillo Recreation Center	<u>18+</u>		6 classes	1hr. 15 min/class	\$104/session \$25/drop-in	\$115/session \$25/drop-in

**Deleted:** 2024-2025 **Deleted:** 2024-2025

ADAPTED REC	CREATION					Resident Fee	Non-Resident Fee
Activity	Location	Age Level	Registration Min/Max	Session Length	Activity Length	2025-2026 Fee or Charge	2025-2026 Fee or Charge
Bowling & Bowling Tournaments, Incl. lunch & T-shirt for tournaments	Bowlero	8+	10/open	Seasonal	Varies	\$20/Daily \$40/Tournaments	\$20/Daily \$40/Tournaments
Dances	Carrillo Recreation Center	10+	10/open	2 per year	2 hrs.	\$10-15/person	\$10-15/person
Excursions	Varies	8+	10/45	2 per year	Varies	Direct costs - Varies	Direct costs - Varies
Inclusion (Afterschool Camps)	Varies	5+	Open	Year-Round	Varies	No Additional Charge	No Additional Charge
Special Events	Varies	All	Open	Seasonal Year-Round	Varies	Varies	Varies

**Deleted:** 2024-2025

**Deleted:** ¶ 2024-2025

AQUATICS						Resident Fee	Non-Resident Fee		
Activity	Location	Age Level	Registration Min/Max	Session Length	Activity Length	2025-2026 Fee or Charge	2025-2026 Fee or Charge		<b>Deleted:</b> 2024-2025
Adult Lap Swim	Los Baños Pool	18+	None	Year-Round	2-4 hrs./day	\$10/day	\$11/day		Deleted: 2024-2025¶
		Sr=60+			(varies seasonally)	\$58/Senior 10-visit	\$63/Senior 10-visit card		Deleted: \$68
						\$71/Adult 10	\$79/Adult 10-visit		Deleted: \$75/10-visit card
						visit card	card		Deleted: /10-visit card
						\$79/Senior 30 Day pass	\$81/Senior 30 Day pass	_//	Deleted: \$55/Senior 10-visit card
						\$98/Adult 30 Day	\$110/Adult 30 Day	\\\	Deleted: \$60/Senior 10-visit card
Beach Lifeguard	City Beaches	N/A	None	Off-Season	Hourly	\$42/hour	\$45/hour		Deleted: \$93/month pass–Adult
Services or Driver (Special Events)					,	\$60/hour Holiday	\$63/hour Holiday	///	Deleted: 105/month pass–Adult
,						Rate	Rate	// //	Deleted: \$75/month pass–Senior
Beach 4x4 Truck Rental (Special Events)	City Beaches	N/A	None	Year-Round	Daily	\$100/day	\$110/day		Deleted: \$77/month pass–Senior
Cabrillo Pavilion	Cabrillo Pavilion	All	None	Year-Round	6am - 8pm /	\$2/day-Child	\$2/day-Child	/	Deleted: \$38
Facilities (Entry Fees)					Weekdays 8am - 6pm /	\$10/day–Adult	\$11/day-Adult		Deleted: \$41
					Weekends	\$5/day-Senior	\$5/day-Senior		
						\$15/day–Family Pass	\$17/day–Family Pass		
						\$45/Senior 10-visit	\$49/Senior 10-visit card		Deleted: \$55/10-visit card- Adult
						\$57/Adult 10-visit	\$63/Adult 10-visit		Deleted: \$61/10-visit card– Adult
						card	card		Deleted: \$44/10- visit card— Senior
						\$58/Senior 30 Day pass	\$64/Senior 30 Day pass		Deleted: \$48/10- visit card– Senior
						\$77/Adult 30 Day	\$85/Adult 30 Day		Deleted: \$75/month pass-Adult
Cabrillo Pavilion	Cabrillo Pavilion	All	None	Year-Round	6am - 8pm /	\$2.50/sq.ft	\$2.75/sq.ft		Deleted: \$83/month pass-Adult
Fitness Room Lease Rate	2.2	/		. sai i saiid	Weekdays	\$2.50/6q.it	\$2 5/5q.it		Deleted: \$56/month pass–Senior
itato					8am - 6pm / Weekends				Deleted: \$62/month pass–Senior
Community First Aid and Safety	Carrillo Recreation Center	N/A	1/6	2 days	4 hrs./day	\$100/session	\$110/session		·

AQUATICS						Resident Fee	Non-Resident Fee
Activity	Location	Age Level	Registration Min/Max	Session Length	Activity Length	<u>2025-2026</u> Fee or Charge	2025-2026 Fee or Charge
Junior Lifeguard Program	Various	7- <u>16</u>	195/390	2 weeks	3.5hrs./day	\$275/session	\$303/session
Lifeguard Review Challenge Course	Los Baños Pool	15+	1/5	4 days	12hrs./session	\$100/session	\$110/session
Lifeguard Training	Los Baños Pool	15+	6/20	9 days	3hrs./day	\$150/session	\$165/session
Lobster Jo's Beach Camp	East Beach	6-14	10/65	5 days	6hrs./day	\$280/session	\$308/session
Lobster Jo's Beach Camp – Half Day Camp	East Beach	6-14	10/30	5 days	3hrs./day	\$140/session	\$154/session
Lobster Jo's – Art Camp	East Beach	6-14	10/30	5 days	7hrs <u>.</u> /day	\$390/session	\$429/session
Lobster Jo's – Skate Camp	Skater's Point	<u>6-12</u>	10/35	5 days	3 hrs./day	\$215/session	\$236/session
Paddle Sports Center – Ocean Explorers Camp	SB Harbor	6-12	10/20	5 days	7hrs./day	\$449/session	\$494/session
Pool Lifeguard (Special Events)	City Pools	N/A	None	Year-Round	Hourly	<u>\$35</u> /hour	<u>\$38</u> /hour
Pool Lockers	Los Baños Pool	All	None	Monthly	Facility hours vary	\$16/month – small \$18/month – large	\$17/month – small \$19/month – large
Recreation Swim	Los Baños Pool	All	None	Summer	N/A	\$4/Adult \$1/Child	\$5/Adult \$1/Child
Semana Nautica – Ocean Swim	East Beach	10+	Open	June – July	N/A	\$20	\$20
Group Swim Lessons and Infant & Pre- School	Los Baños & Ortega Park Pools	4-15	Varies	2 weeks	30min. 4 days/week	\$75/session	\$83/session
Swim Lessons – Private	Los Baños & Ortega Park Pools	All	Individual	Varies	8 x 15 min. classes	\$126/session	√139/session
Water Safety Instructor	Los Baños Pool	16+	10/30	12 days	3hrs./day	\$150/session	\$165/session

<b>Deleted:</b> 2024-2025
<b>Deleted:</b> 2024-2025¶
Deleted: 17
Deleted:
Deleted: \$250
Deleted: \$275
Deleted: \$250
Deleted: \$275
Deleted: \$125
Deleted: \$138
<b>Deleted:</b> Lobster Jo's Camps – Aftercare option [4]
Deleted: \$365
Deleted: \$402
Deleted: \$33
Deleted: \$36
Deleted: -45
Deleted: \$50
Deleted: \$55
Deleted: 5
Deleted: \$120

Deleted: \$132

Deleted: ¶

GOLF	From Jul 1, 2025_through June 30, 2026_						
Category	Description	Age Level	Weekday (M-F) Fee or Charge	Weekend and Holiday Fee or Charge			
Discount Eligibility	Preferred Club Card: \$5 discount for 18 holes, 9 holes, Twilight; \$3 off Super Twilight and monthly Mulligans specials.	18+	\$ <u>109</u> ,	\$ <u>109</u> .			
Tri-County Resident ****	9 Holes –(Adult)	26-64	\$3 <u>4</u>	\$3 <mark>6,</mark>			
	9 Holes – Senior +65√ Young Adult (18-25)	+65/ (18-25)	\$3 <u>2</u>	\$3 <u>3</u> ,			
	9 Holes and 18 Holes (Junior)	17 & under	\$1 <u>9</u> ,	\$1 <mark>9</mark> ,			
	18 Holes – Adult	26 – 64	\$4 <u>9</u> ,	\$5 <u>5</u> ,			
	18 Holes – Senior +65 / Young Adult (18-25)	+65/ (18-25)	\$4 <u>2</u>	\$ <u>52</u>			
	Re-Play Rate	All	50% off	50% off			
	Super Twilight***	All	\$2 <u>7</u>	\$2 <u>7</u>			
	Super Twilight – Junior	17 & under	\$1 <u>3</u> ,	\$1 <u>3</u> ,			
	Twilight*	All	\$3 <u>4</u>	\$3 <mark>6</mark> ,			
Non-Resident	9 Holes	18+	\$4 <u>&amp;</u>	\$ <u>50</u> ,			
	9 or 18 Holes – Junior	17 & under	\$1 <u>9</u> ,	\$1 <mark>9</mark> ,			
	18 Holes	18+	\$6 <u>8</u>	\$80,			
	Re-Play Rate	All	50% off	50% off			
	Super Twilight***	All	\$2 <u>7</u>	\$2 <u>7</u>			
	Super Twilight – Junior	17 & under	\$1 <u>3</u> ,	\$1 <u>3</u> ,			
	Twilight*	18+	\$4 <mark>&amp;</mark>	\$ <u>50</u> ,			
Tournaments	Tournament Rate**	All	\$4 <mark>9,\$80,</mark>	\$5 <mark>5,\$80,</mark>			

	$\overline{}$
Deleted: 4 through June 30, 20265	[5]
Deleted: 99	)
Deleted: 99	
Deleted: 2	
Deleted: 4	
Deleted:	
Deleted: 0	
Deleted: 1	
Deleted: 7	
Deleted: 7	
Deleted: 7	
Deleted: 1	
Deleted: 0	
Deleted: 48	
Deleted: 5	
Deleted: 5	
Deleted: 1	
Deleted: 1	
Deleted: 2	
Deleted: 4	
Deleted: 5	
Deleted: 47	
Deleted: 7	
Deleted: 7	
Deleted: 5	
Deleted: 75	
Deleted: 5	
Deleted: 5	
Deleted: 1	
Deleted: 1	
Deleted: 5	
Deleted: 47	
Deleted: 7\$8065	[6]
<b>Deleted:</b> 1\$8075	[7]

GOLF	From Jul 1, 202 <u>5</u>	through Ju	ne 30, 202 <mark>6</mark> ,			Deleted: 4
Category	Description	Age Level	Weekday (M-F) Fee or Charge	Weekend and Holiday Fee or Charge		Deleted: 5
	Shotgun Tournaments	All	Plus \$0-\$10 pp	Plus \$0-\$10 pp		
	Players' Course Improvement Fund: \$1 is					Deleted:
Capital Improvement	added to all green fees (no juniors and comp) to fund golf course improvements designated by golfers and as recommended by the Golf Advisory Committee on an annual basis. Revenue is generated to a restricted fund for this purpose only.	All (except Junior)	\$1	\$1		Deleted: 0 Deleted: 0 Deleted: 3
Cart Fee	18 Holes	All	\$2 <u>1</u> ,	\$2 <u>1</u>	_///	Deleted: 3
	9 Holes	All	\$1 <u>4</u> ,	\$1 <u>4</u> ,	_// ,	Deleted: 18 Holes
Single Rider Cart Fee	▼( <u>W</u> ill not share)	All	\$3 <mark>5</mark> ,	\$3 <u>5</u> ,		Deleted: W
Pull Carts	18 Holes	All	\$1 <mark>2</mark> ,	\$1 <mark>2,</mark>		Deleted: 3
	9 Holes	All	\$8	\$8		Deleted: Single Rider Cart Fee
Driving Range	30 balls,65 balls, 100 balls	All	\$ <u>8</u> , \$1 <u>3</u> , & \$1 <u>7</u> ,	Same	\	Deleted: 1
	Range Key 30 small (\$180 value)	All	\$1 <u>92</u>	Same		Deleted: 1 Deleted: 7
	Range Key 65 small (\$390 value)	All	\$ <u>325</u> ,	Same	_///	Deleted: 1
Practice	Daily Fee for use of Short Game Area and Bunker, (One hour) – No Hitting into Driving Range	All	\$ <u>20</u> ,	\$ <u>20</u> ,		Deleted: 4 Deleted: 68 Deleted: 295
Rental Clubs	Full Set of Rental Clubs – 18 holes	All	\$ <u>60</u> ,	\$ <u>60</u> ,		Deleted: 15 Deleted: 15
	1		<u>[</u>	I .		Deleted: 55
						Deleted: 55

	GOLF	From Jul 1, 202 <u>5,</u> through June 30, 202 <u>6,</u>						Deleted: 4
	Category	Description	Age Level	Weekday (M-F) Fee or Charge	Weekend and Holiday Fee or Charge			Deleted: 5
		Full Set of Rental Clubs – 9 holes	All	\$ <u>40</u> ,	\$ <u>40</u> ,		_	Deleted: 35
	Monthly Practice	Unlimited Range Balls (6-	All	\$99per month	\$99per month			Deleted: 35
	Club	month minimum)	All \$9super month \$3	ψ9 <u>s</u> per monu			Deleted: 0	
	Programming	Russ Morrison Junior Golf Program	7-17	\$1 <u>35</u> ,per session	\$2 <u>10</u> ,year (In 2025)			Deleted: 0
		-			2020)			Deleted: 25
		Junior Golf Camps (3)	7-14	\$1 <u>90</u> ,per camp			-\\ \ \	Deleted: 00
		ember: 2:00 PM; DST in Novembe			h			Deleted: 4
To position the golf course range of \$30 - \$50 per roun *** Super Twilight is available a	to better compete for to ad depending on direct ar all year starting at various	groups except for Parks and Recr urnament business, the Parks and ad opportunity cost of the tournar s times coinciding with above Twil unt. All customers must present v	Recreation Directo ment. This will be d ight DST, 5pm and 3			Deleted: 85		
NEW Fees are priced with \$ all revenue from Green, Car			2025) and represer	nt the new managem	ent contract terms w	rhereby the Golf Fund will receive		Deleted: 1

Deleted: 5
Deleted: 4

INDOOR FACILITIES		Resident Fee	Resident Fee	Non-Resident Fee	Non-Resident Fee						
Non-Profit				munity and volunteer se and County agencies.	ervice organizations, edu	cation institutes and					
Private/Comml.	All others include	all others including private individuals or organization for profit or commercial entities									
Prime & Non-Prime Time	Prime time is Fr	Prime time is Fri-Sun & holidays. Non-prime time is Mon-Thu.									
Indoor Facility	Area	Capacity Seating/ Area	2025-2026 Fee or Charge NON-PROFIT	2025-2026 Fee or Charge PRIVATE/COMML.	2025-2026 Fee or Charge NON-PROFIT	2025-2026 Fee or Charge PRIVATE/COMML.					
Cabrillo Pavilion	2 <sup>nd</sup> floor event center	215	\$ <u>249</u> /hr. Mon-Thu \$ <u>420</u> /hr. Fri & Sun	\$311/hr. Mon-Thu \$4525hr. Fri & Sun	\$249/hr. Mon-Thu \$/420hr. Fri & Sun	\$373/hr. Mon-Thu \$4629hr. Fri & Sun					
1118 E. Cabrillo			\$ <mark>633</mark> /hr. Sat,	\$ <u>790</u> hr. Sat,	\$ <u>633</u> /hr. Sat,	\$ <u>948</u> /hr. Sat,					
Boulevard. 2hr. rental	Additional fee for event monitor,		holidays	holidays \$350 for dance	holidays	holidays					
minimum Mon-	tables, chairs, dance floor,		\$350 for dance	floor setup	\$350 for dance floor	\$350 for dance floor					
Thurs  8hr. rental minimum Fri-Sun & holidays,	cleaning, security guard and security deposit.		floor setup		setup	setup					
Cabrillo Pavilion 2hr. rental minimum	Training Room	28	\$47/hr.	\$59/hr.	\$47hr.	\$71/hr.					
Cabrillo Pavilion	Conference Room	10	\$ <u>23</u> /hr.	\$ <u>29</u> /hr.	\$ <u>23</u> /hr.	\$ <u>34</u> /hr.					
Carrillo Recreation Center	Dance Studios,	Varies	\$ <u>48</u> /hr.	\$ <u>60</u> /hr.	\$ <u>48</u> /hr.	\$ <u>73</u> /hr.					
100 E. Carrillo	Meeting Room and Founders Room	200/400	\$120/hr	0161/br	6120/hr	¢102/br					
M-Th/non-prime	Ballroom &	300/400	\$ <u>129</u> /hr.	\$ <u>161</u> √hr.	\$ <u>129</u> /hr.	\$ <u>193</u> /hr.					

M-Th/non-prime rates

Ballroom & Stage

<b>Deleted:</b> 2024-2025Fee
<b>Deleted:</b> 2024-2025
Deleted: 2024-2025¶
<b>Deleted:</b> 2024-2025
Deleted: 226
Deleted: 283
Deleted: 226
Deleted: 339
Deleted: 382
Deleted: 477
Deleted: 382
Deleted: 572
Deleted: 575
Deleted: 718
Deleted: 575
Deleted: 862
Deleted: ¶
Deleted: 100
Deleted: 100
Deleted: 100
Deleted: 100
Deleted: 21
Deleted: 26
Deleted: 21
Deleted: 31
Deleted: 44
Deleted: 55
Deleted: 44
Deleted: 66
Deleted: 117
Deleted: 146
Deleted: 117
Deleted: 175

INDOOR FACILITIES		Resident Fee	Resident Fee	Non-Resident Fee	Non-Resident Fee	
Non-Profit	Non-profit organizations, community service clubs, community and volunteer service organizations, education institutes and non-profit single purpose interest groups, Federal, State and County agencies.					
Private/Comml.	All others including private individuals or organization for profit or commercial entities					
Prime & Non-Prime Time	ime Prime time is Fri-Sun & holidays. Non-prime time is Mon-Thu.					
		2025-2026	2025-2026	2025-2026	2025-2026	

Indoor Facility	Area	Capacity Seating/ Area	Fee or Charge NON-PROFIT	Fee or Charge PRIVATE/COMML.	Fee or Charge NON-PROFIT	Fee or Charge PRIVATE/COMML.	
Carrillo Recreation Center Special Event Fees. 8hr. rental minimum Fri-Sun & holidays.	Entire ground floor and courtyards  Additional fee for event monitor, tables, chairs, cleaning, security guard and security deposit.	Varies depending on setup and areas used	\$ <u>477</u> /hr.	\$596/hr.	\$477 <b>/</b> hr.	\$716/hr.	
Carrillo Recreation Center Walk-In Use (subject to availability at time of use during normal open hours)	Dance Studios, Meeting Room and Founders Room Ballroom & Stage	varies 300/400	\$ <u>36</u> /hr. \$ <u>57</u> /hr.	\$ <u>36</u> /hr. \$ <u>57</u> /hr.	\$ <u>36</u> /hr. \$ <u>57</u> /hr.	\$44/hr. \$68/hr.	
Carrillo Recreation Center Contracted class rentals	Ballroom	200	\$ <u>75/</u> hr.	\$75/hr.	<u>√5/</u> hr.	\$ <mark>75/</mark> hr.	
Carrillo Recreation Center Contracted class rentals	Dance Studios, Meeting Room and Founders Room	40	\$ <u>33</u> /hr.	\$ <u>33</u> /hr.	\$ <u>33</u> /hr.	\$ <u>33</u> /hr.	

<b>Deleted:</b> 2024-2025Fee
<b>Deleted:</b> 2024-2025
Deleted: 2024-2025¶
<b>Deleted:</b> 2024-2025
Deleted: 454
Deleted: 568
Deleted: 454
Deleted: 682
Deleted: 33
Deleted: 33
Deleted: 33
Deleted: 40
Deleted: 52
Deleted: 52
Deleted: 52
Deleted: 2
Deleted: 71
Deleted: 71
Deleted: \$
Deleted: 71
Deleted: 71
Deleted: 31
Deleted: 31
Deleted: 31
Deleted: 31

INDOOR FACILITIES		Resident Fee	Resident Fee	Non-Resident Fee	Non-Resident Fee		
Non-Profit	Non-profit organizations, community service clubs, community and volunteer service organizations, education institutes and non-profit single purpose interest groups, Federal, State and County agencies.						
Private/Comml.	All others including private individuals or organization for profit or commercial entities						
Prime & Non-Prime Time	Prime time is Fri-Sun & holidays. Non-prime time is Mon-Thu.						

		Capacity	2025-2026 Fee or Charge	2025-2026 Fee or Charge	2025-2026 Fee or Charge	2025-2026 Fee or Charge	
Indoor Facility	Area	Seating/ Area	NON-PROFIT	PRIVATE/COMML.	NON-PROFIT	PRIVATE/COMML.	
Carrillo Street Gym	Gym Floor	0/100	\$52/hr. \$39/hr. school PE class; youth team	\$65/hr.	\$52/hr.	\$79/hr.	
Carrillo Gym	Rooftop		practices  \$42/hr.	\$55/hr.	<u>\$42/hr.</u>	<u>\$69/hr.</u>	
			\$39/hr. school PE class; youth team practice				
Carousel House	Entire facility	180	\$ <mark>173</mark> /hr. Mon-Thu	\$ <u>216</u> /hr. Mon-Thu	\$ <mark>173</mark> /hr. Mon-Thu	\$ <u>259</u> /hr. Mon-Thu	
(in Chase Palm Park)	and outdoor Plaza space.		\$ <u>/259</u> hr. Fri – Sun & holidays.	\$322/hr. Fri – Sun	\$ <u>259</u> /hr. Fri – Sun &	\$387/hr. Fri – Sun &	
10hr. rental minimum Fri-Sun & holidays.	Additional fees for monitor, cleaning, security guard, security deposit, and an additional event monitor during setups.		& nolldays_	& holidays <u>.</u>	holidays <u>.</u>	holidays <u>.</u>	
	Facility has no tables/chairs or audio-visual equipment.						

<b>Deleted:</b> 2024-2025Fee
<b>Deleted:</b> 2024-2025
<b>Deleted:</b> 2024-2025¶
<b>Deleted:</b> 2024-2025
Deleted: \$50/hr.
Deleted: \$63/hr.
Deleted: \$50/hr.
Deleted: \$76/hr.
Deleted: \$37/hr.
Deleted: 157
Deleted: 196
Deleted: 157
Deleted: 235
Deleted: 234
Deleted: 293
Deleted: 234
Deleted: \$352

INDOOR FACILITIES		Resident Fee	Resident Fee	Non-Resident Fee	Non-Resident Fee		
Non-Profit	Non-profit organizations, community service clubs, community and volunteer service organizations, education institutes and non-profit single purpose interest groups, Federal, State and County agencies.						
Private/Comml.	All others including private individuals or organization for profit or commercial entities						
Prime & Non-Prime Time	Prime time is Fri-Sun & holidays. Non-prime time is Mon-Thu.						

Indoor Facility	Area	Capacity Seating/ Area	Fee or Charge NON-PROFIT	Fee or Charge PRIVATE/COMML.	Fee or Charge NON-PROFIT	Fee or Charge PRIVATE/COMML.	
Casa Las Palmas (in Chase Palm	Meeting Room, Kitchen &	60/75	\$ <u>73</u> /hr. Mon-Thu \$ <u>129</u> /hr. Fri-Sun &	\$ <u>92</u> /hr. Mon-Thu \$ <u>1</u> 61/hr. Fri-Sun &	\$ <u>73</u> /hr. Mon-Thu \$129/hr. Fri-Sun &	\$_110/hr. Mon-Thu \$_193/hr. Fri-Sun &	
Park) 323 E. Cabrillo	Patio.  Additional fees for		holidays.	holidays.	holidays.	holidays.	
6hr. rental minimum Fri-Sun & holidays.	monitor, tables, chairs, cleaning, security guard & security deposit						
Palm Park Beach House	Meeting Rooms, Kitchen &	100	\$ <u>173</u> /hr. Mon-Thu \$ <u>229</u> /hr. Fri – Sun	\$ <u>216</u> /hr. Mon-Thu \$ <u>286</u> /hr. Fri – Sun	\$ <u>173</u> hr. Mon-Thu \$ <u>229</u> /hr. Fri – Sun &	\$ <u>259</u> /hr. Mon-Thu \$ <u>3432</u> /hr. Fri – Sun	
236 E. Cabrillo 8hr. rental minimum Fri – Sun & holidays.	Patio.  Additional fees for monitor, tables, chairs, cleaning, security guard & security deposit						

<b>Deleted:</b> 2024-2025Fee
<b>Deleted:</b> 2024-2025
<b>Deleted:</b> 2024-2025¶
<b>Deleted:</b> 2024-2025
Deleted: 66
Deleted: 83
Deleted: 66
Deleted: 99
Deleted: 117
Deleted: 146
Deleted: 117
Deleted: 175
Deleted: 157
Deleted: 196
Deleted: 157
Deleted: 235
Deleted: 208
Deleted: 260
Deleted: 208
Deleted: 312

INDOOR FAC	CILITIES	Resident Fee	Resident Fee	Non-Resident Fee	Non-Resident Fee
Non-Profit	Non-profit organizations, community service clubs, community and volunteer service organizations, education institutes and non-profit single purpose interest groups, Federal, State and County agencies.				
Private/Comml.	All others including private individuals or organization for profit or commercial entities				
Prime & Non-Prime Time	Prime time is Fri-Sun & holidays. I	Non-prime time is Mon-	Thu.		

Indoor Facility	Area	Capacity Seating/ Area	2025-2026 Fee or Charge NON-PROFIT	Fee or Charge PRIVATE/COMML.	Fee or Charge NON-PROFIT	Fee or Charge PRIVATE/COMML.	
MacKenzie Center	Meeting	70/100	\$ <u>46</u> /hr. Mon-Thu	\$ <u>58</u> /hr. Mon-Thu	\$ <mark>46</mark> /hr. Mon-Thu	\$ <mark>69</mark> /hr. Mon-Thu	
3111 State St.	Rooms, Kitchen, Patio & outside BBQ.		\$ <mark>,105</mark> /hr. Fri-Sun	\$ <u>131</u> /hr. Fri-Sun	\$ <u>105</u> /hr. Fri-Sun	\$ <u>159</u> /hr. Fri-Sun	
6hr. rental minimum Fri-Sun & holidays	Additional fees for monitor, tables, chairs, cleaning, security guard & security deposit						
Ortega Welcome	Meeting Room	50/70	\$ <u>46</u> /hr.	\$ <u>58</u> /hr.	\$ <mark>46</mark> /hr.	\$ <u>69</u> /hr.	
House	& Kitchen		\$ <mark>71</mark> /hr.	\$ <mark>89/hr</mark> .	\$ <mark>71</mark> /hr.	\$ <mark>105/</mark> hr.	
632 E. Ortega St. 6hr. rental minimum Fri-Sun & holidays	Additional fees for monitor, tables, chairs, cleaning, security guard & security deposit						

<b>Deleted:</b> 2024-2025Fee
<b>Deleted:</b> 2024-2025
<b>Deleted:</b> 2024-2025¶
<b>Deleted:</b> 2024-2025
Deleted: 44
Deleted: 55
Deleted: 44
Deleted: 66
Deleted: 100
Deleted: 125
Deleted: 100
Deleted: 151
Deleted: 44
Deleted: 55
Deleted: 44
Deleted: 66
Deleted: 68
Deleted: 85hr
Deleted: 68
Deleted: 100

NEIGHBORH	OOD CENTERS	Resident Fee	Resident Fee	Non-Resident Fee	Non-Resident Fee
Non-Profit	Non-profit organizations, community service clubs, community and volunteer service organizations, education institutes and non-profit single purpose interest groups, Federal, State and County agencies.				
Private/Comml	All others including private individuals or organization for profit or commercial entities				
Prime & Non-Prime Time	Prime time is Fri evening-Sun & holidays. Non-prime time is Mon-Thu.				
		2025-2026	2025-2026	2025-2026	<u>2025-2026</u>

Indoor Facility	Area	Capacity Seating/Area	Fee or Charge NON-PROFIT	Fee or Charge PRIVATE/COMML.	Fee or Charge NON-PROFIT	Fee or Charge PRIVATE/COMML.	
Louise Lowry Davis	Large Meeting	102/150	\$ <mark>46</mark> /hr. Mon-Thu	\$ <u>58</u> /hr. Mon-Thu	\$ <mark>46</mark> /hr. Mon-Thu	\$ <u>69</u> /hr. Mon-Thu	
Center 111 W. Victoria St.	Room Small Meeting Room	30/40	\$ <u>23</u> /hr. Mon-Thu	\$29/hr. Mon-Thu	\$23/hr. Mon-Thu	\$34/hr. Mon-Thu	
	Additional fees for monitor, tables, chairs, cleaning, security guard & security deposit 2hr. rental minimum						
	Weekend Rentals  Additional fees for event monitor, tables, chairs, cleaning, security guard & security deposit  6hr. rental minimum	100	\$ <u>171/hr. Fri-Sun &amp;</u> holidays	\$213/hr. Fri-Sun & holidays	\$171/hr. Fri-Sun_& holidays	\$256/hr. Fri-Sun_& holidays	
Spencer Adams Monthly Parking Permits (for non-facility users)	Parking lot: 111 W. Victoria St. (Anapamu Street entrance)	N/A	Not Available	\$ <u>135</u> /mo.	Not Available	\$ <u>162</u> /mo.	

Deleted: 2023-2024¶  Deleted: 2023-2024¶  Deleted: 2023-2024¶  Deleted: 44  Deleted: 55  Deleted: 44  Deleted: 66
Deleted: 2023-2024¶  Deleted: 2023-2024¶  Deleted: 44  Deleted: 55  Deleted: 44
Deleted: 2023-2024¶  Deleted: 44  Deleted: 55  Deleted: 44
Deleted: 44 Deleted: 55 Deleted: 44
Deleted: 55 Deleted: 44
Deleted: 44
Deleted: 66
Deleted: 21
Deleted: 26
Deleted: 21
Deleted: 31
Deleted: 163
Deleted: 203
Deleted: 163
Deleted: 244
Deleted: 244

Deleted: 135
Deleted: 140
Deleted: 162
Deleted: 168

NEIGHBORH	OOD CENTERS	Resident Fee	Resident Fee	Non-Resident Fee	Non-Resident Fee	
Non-Profit	Non-profit organizations, community service clubs, community and volunteer service organizations, education institutes and non-profit single purpose interest groups, Federal, State and County agencies.					
Private/Comml	All others including private individuals or organization for profit or commercial entities					
Prime & Non-Prime Time	Prime time is Fri evening-Sun & h	Prime time is Fri evening-Sun & holidays. Non-prime time is Mon-Thu.				

Indoor Facility	Area	Capacity Seating/Area	2025-2026 Fee or Charge NON-PROFIT	2025-2026 Fee or Charge PRIVATE/COMML.	2025-2026 Fee or Charge NON-PROFIT	Fee or Charge PRIVATE/COMML.	
Spencer Adams Annual Parking Permits (for facility users)	Parking lot: 111 West. Victoria St.	N/A	Not available	\$ <mark>70</mark> yearly permit	Not available	\$84 yearly permit	
Franklin Neighborhood Center 1136 E. Montecito	Multi-Purpose Room Mon-Fri 2hr. rental minimum	125/125	\$ <u>46</u> /hr.	\$ <u>58</u> /hr.	\$ <u>46</u> /hr.	<b>\$69/hr</b> .	
St.	Conference Room 2hr. rental minimum	20	\$ <u>23/</u> hr.	\$ <u>29</u> /hr.	\$ <u>23</u> /hr.	\$34/hr.	
	Weekend Rentals  Additional fees for monitor, tables, chairs, cleaning, security guard & security deposit	125/150	\$ <u>104</u> /hr. Fri-Sun & holidays	\$129/hr. Fri-Sun & holidays	\$104/hr. Fri-Sun & holidays	\$154/hr. Fri-Sun_& holidays	
	6hr. rental minimum						

<b>Deleted:</b> 2023-2024¶
<b>Deleted:</b> 2023-2024¶
<b>Deleted:</b> 2023-2024¶
Deleted: 2023-2024¶
Deleted: 65
Deleted: 77yearly
Deleted: 87
Deleted: 44
Deleted: 55
Deleted: 44
Deleted: 66
Deleted: 21
Deleted: 26
Deleted: 21
Deleted: 31
Deleted: 99
Deleted: 123
Deleted: 99
Deleted: 147

NEIGHBORH	OOD CENTERS	Resident Fee	Non-Resident Fee	Non-Resident Fee	
Non-Profit	Non-profit organizations, community service clubs, community and volunteer service organizations, education institutes and non-profit single purpose interest groups, Federal, State and County agencies.				
Private/Comml	All others including private individuals or organization for profit or commercial entities				
Prime & Non-Prime Time					
					2025 2020

Indoor Facility	Area	Capacity Seating/Area	2025-2026 Fee or Charge NON-PROFIT	2025-2026 Fee or Charge PRIVATE/COMML.	2025-2026 Fee or Charge NON-PROFIT	2025-2026 Fee or Charge PRIVATE/COMML.
423 W. Victoria St. for monitor, tables, chairs, cleaning,	Additional fees for monitor, tables, chairs, cleaning, security guard & security deposit 2hr. rental	150	\$ <mark>46</mark> /hr. Mon-Thu	\$58/hr. Mon-Thu	\$46/hr. Mon-Thu	\$69/hr. Mon-Thu
	Auditorium  Additional fees for event monitor, tables, chairs, cleaning, security guard & security deposit  6hr. rental minimum	150	\$ <u>120/hr. Fri-Sun &amp;</u> holidays	<u>\$149/hr. Fri-Sun &amp;</u> holidays	\$120/hr. Fri-Sun_& holidays	\$177/hr. Fri-Sun_& holidays

Deleted: 2023-2024¶

Deleted: 2023-2024¶

Deleted: 2023-2024¶

Deleted: 44

Deleted: 55

Deleted: 44

Deleted: 66

Deleted: 114

Deleted: 114

Deleted: 114

Deleted: 169

NEIGHBORHOOD CENTERS		Resident Fee	Resident Fee	Non-Resident Fee	Non-Resident Fee	
Non-Profit	Non-profit organizations, community service clubs, community and volunteer service organizations, education institutes and non-profit single purpose interest groups, Federal, State and County agencies.					
Private/Comml	All others including private individuals or organization for profit or commercial entities					
Prime & Non-Prime Time	Prime time is Fri evening-Sun & holidays. Non-prime time is Mon-Thu.					

Indoor Facility	Area	Capacity Seating/Area	2025-2026 Fee or Charge NON-PROFIT	2025-2026 Fee or Charge PRIVATE/COMML.	2025-2026 Fee or Charge NON-PROFIT	2025-2026 Fee or Charge PRIVATE/COMML.	
	Kitchen Use: space may be shared Kitchen Storage Shelf Fridge/Freezer Added fees for cleaning & security	N/A N/A	\$35/hr. (4 hrs./week min) \$12/linear ft. per month (\$10 min/mo.) \$10/linear ft. per mo.	\$43/hr. (4 hrs./week min) \$12/linear ft. per month (\$10 min/mo.) \$10/linear ft. per mo.	\$35/hr. (4 hrs./week min)  \$112/linear ft. per month (\$10 min/mo.) . \$10/linear ft. per mo.	\$51/hr. (4 hrs./week min) \$12/linear ft. per month (\$10 min/mo.) . \$10/linear ft. per	
Lease Rates	deposit.  Westside and Franklin Neighborhood Centers	N/A	\$1 <u>67</u> sq. ft = (4%)	N/A	\$1 <u>67sq</u> . ft. (4%)	N/A	
Community Garden Plots	N/A	N/A		\$ <u>126</u> /plot annually			

Deleted: 2023-2024¶
Deleted: 2023-2024¶
Deleted: 2023-2024¶
Deleted: 2023-2024¶
Deleted: 30
Deleted: 37
Deleted: 30
Deleted: 43
Deleted: 10
Deleted: 10
Deleted: 0
Deleted: 10
Deleted: ¶ [9]
<b>Deleted:</b> \$1.56 sq ft. (3%)¶
Deleted: 62
<b>Deleted:</b> \$1.56 sq ft. (3%)¶
Deleted: 62sq
Deleted: 120

MISCELLANEOUS		Resident Fee	Non-Resident Fee
		2025-2026	<u>2025-2026</u>
Activity		Fee or Charge	Fee or Charge
Camp Refund Policy	Fee assessed when camp registration is cancelled and a refund is requested  90% (15 days prior to start of camp)  50% (14-5 days prior to start of camp)  No refund (5 days or less prior to start of camp)		
Non-Refundable Sporting Facility Rental Fee	Fee assessed if facility permit is cancelled by renter after permit is signed, and credit card is processed.  • 25% of total permit fee.		
Copy Fee	See Finance Administrative Fee section for General copy for	ees	
Street Tree Removal Application Fee	Street Tree removal permit (reviewed by Street Tree Advisory Committee and Parks and Recreation Commission)	\$325	\$325
Setback Tree Removal Application Fee	Setback Tree removal permit (reviewed by Street Tree Advisory Committee and Parks and Recreation Commission)	\$125	\$125
City Council Appeal Fee	Appeals of a review board to the City Council	\$845	\$845
VEHICLE RE	NTAL (Co-sponsored, SBCC Joint Use programs and City D	Department use only)	
Van	One day – local (fee does not include gasoline)	N/A	\$10 <u>5</u> ,
Van	One day – up to 200 miles of total travel (fee does not include gasoline)	N/A	\$15 <mark>8</mark> ,
Van	One day – from 201 – 400 miles of total travel (fee does not include gasoline)	N/A	\$2 <u>1</u> 0

### OUTDOOR RENTAL FACILITIES Resident Fee Non-Resident Fee

The following fee table provides general categories and pricing for events held on City property. Although specific events may vary slightly within a designated category, the description is intended to serve as a guide for categorizing events.

Category	Level	Anticipated number of attendees and potential elements	2025-2026 Fee or Charge	<u>2025-2026</u> Fee or Charge	
COMMERCIAL USE OF PARK AND BEACH PERMIT	Monthly	Commercial classes, activities, or educational programs that are offered for free or for a fee.	\$50 application fee, plus \$50/day	\$50 application fee, plus \$60/day	
		12-99 hours per-month	\$ <mark>375</mark> /month	\$ <u>375</u> /month	
		100-200 hours per-month	\$ <u>750</u> /month	\$ <u>750</u> /month	
MISCELLANEOUS		July 4 <sup>th</sup> Vendor – contracted by City	\$600/cart per day \$750/truck or booth per day	\$600/cart per day \$750/truck or booth per day	
Outdoor Park Permit, Multi- Session		Applies to specific outdoor park locations.  Minimum of 6 sessions.  Minimum 1 hour per session.  No tables or chairs.	\$ <mark>33</mark> /hr.	\$ <mark>40</mark> /hr.	
Outdoor Park Permit, Single use		Applies to specific outdoor park locations. From 1 to 5 sessions. Minimum 1 hour per session. No tables or chairs.	\$ <mark>40</mark> /hr.	\$ <mark>48</mark> /hr.	
OVERNIGHT CAMPING (for recognized youth groups only)		Skofield Park (capacity 200/approx. 70 8x8 tents)	\$ <u>350</u> /night	\$420/night	
PICNICS Individual and Group Picnic Sites	P1	Group picnic sites with area capacity of 1 –40 flat rate	\$95,	\$114,	
1 standard sized bounce house from an approved vendor in specified locations Utilities included where	P2	Group picnic sites with area capacity of 41 – 100, flat rate (Does not include Leadbetter)	\$165 <b>,</b>	\$198,	
available	P3	Group picnic sites with area capacity of 100+, flat rate	<u>\$260</u>	<u>\$313</u>	-
		late			
PRIVATE GATHERINGS Corporate and Individual	PG1	Capacity up to 50 people	\$90/hr.	\$108/hr_	
In park and beach locations that are not picnic sites	PG2	Capacity Up to 150 people	\$119/hr_	\$143/hr_	
2hr. maximum rental					

Deleted: 2024-2025	
Deleted: 2024-2025	
<b>Deleted:</b> 1-14 participants¶ 15-30 participants	
Deleted: 275	
Deleted: 275	
Deleted: 385	
Deleted: 385	
Deleted: 30	
Deleted: 37	
Deleted: 36	
Deleted: 45	
Deleted: 534	
Deleted: 641	
Deleted: \$90	
Deleted: \$108	
Deleted: \$156	
Deleted: \$187	<u> </u>
Deleted: \$245	
Deleted: \$295¶	
Deleted: \$85/hr.	
Deleted: \$102/hr.	
Deleted: \$112/hr.	
Deleted: \$135/hr.	
Deleted:	

### OUTDOOR RENTAL FACILITIES Resident Fee Non-Resident Fee

The following fee table provides general categories and pricing for events held on City property. Although specific events may vary slightly within a designated category, the description is intended to serve as a guide for categorizing events.

Category	Level	Anticipated number of attendees and potential elements	<u>2025-2026</u> <b>√</b> Fee or Charge	<u>2025-2026</u> <b>,</b> Fee or Charge
Application fee	PG1 and PG2	• NA	<u>\$25</u>	<u>\$25</u>
SPECIAL EVENTS (any event open to the public or meeting criteria as described in Special Event Planning Guide)	PE1	Up to 150 attendees     Up to 5 vendor/information booths or food facilities     No alcohol service     No street closures or Traffic Control     No live music	\$200 Non-Profit \$250 For-Profit	\$200-Non-Profit \$356 For-Profit
Training ediacy	PE2	Up to 300 attendees     Up to 10 vendor/information booths or food facilities	\$494 Non-Profit \$594 For Profit	\$594 Non-Profit \$712 For Profit
		Alcohol service where allowed     Amplified sound/live music where allowed     Platform stage	<b>-</b>	·
	PE <u>3,</u>	Up to 1000 attendees Up to 20 vendor/information booths or food facilities Alcohol service where allowed	\$1,042 Non-Profit \$1,303 For Profit	\$1,303 Non-Profit \$1,563 For Profit
		Amplified sound/live music where allowed     Platform stage		
	PE <u>4</u>	1,000+ attendees     25+ vendor/information booths or food facilities     Alcohol service where allowed	\$1,668 Non-Profit \$2,085 For Profit	\$ 2,085Non-Profit \$2,502 For Profit ▼
		Amplified sound/live music where allowed     Large concert style stage or 2+ platform stages     Paid entry fee	-	
SET UP & BREAK DOWN DAYS		Charged at 50% of the daily reservation fee per day or any part of one day.	Varies	Varies
Application Processing fee for Special Events and Block Parties		Non-refundable application processing fee applied to special events using a park, beach or public right of way (row).	\$100	\$100
Late Submission Fee for Public and Sporting Special Events		For missed deadlines submitting required plans, insurance, permits, compliance items or payment of fees. Flat rate.	\$250	\$250
Security Deposits for use of City streets for Special Events			\$2,000.00	\$2,000.00

Deleted: 2024-2025
Deleted: 2024-2025
Deleted: 247
Deleted: 2
Deleted: 97
Deleted: 97
Deleted: 1
Deleted: \$466 Non-Profit¶ \$560 For Profit
Deleted: \$466 Non-Profit¶ \$672 For Profit
Deleted: 2
Deleted: \$983 Non-Profit¶ \$1,229 For Profit
Deleted: \$983 Non-Profit¶ \$1,475 For Profit
Deleted: 3
Deleted: \$1,574 Non-Profit¶ \$1,967 For Profit
Deleted: \$1,574 Non-Profit¶ \$2,360 For Profit

## OUTDOOR RENTAL FACILITIES Resident Fee Non-Resident Fee

The following fee table provides general categories and pricing for events held on City property. Although specific events may vary slightly within a designated category, the description is intended to serve as a guide for categorizing events.

Category	Level	Anticipated number of attendees and potential elements	2025-2026 Fee or Charge	2025-2026 Fee or Charge
Security Guard fee for Special Events		Fee for City-hired Security Guard to ensure compliance of permit terms and conditions.	Vendor's rate passed to renter	Vendor's rate passed to renter
Sound Monitor Fee		Fee for City-hired Sound Monitor to ensure compliance of decibel limits and music curfew times	Vendor's rate passed to renter	Vendor's rate passed to renter

Deleted: 2024-2025

Deleted: 2024-2025

OUTDOOR RENTA	Resident Fee	Non-Resident Fee				
The following fee table provides general categories and pricing for events held on City property. Although specific events may vary slightly within a designated category, the description is intended to serve as a guide for categorizing events.						
Category	Level	Anticipated number of attendees and potential elements	2025-2026 Fee or Charge	2025-2026 Fee or Charge		
WEDDING CEREMONIES  In park and beach locations	W1 <u>2hr.</u> <u>minimum</u>	Up to 50 people Chairs, 10x10 canopy, archway Amplified sound for vow and wedding march	\$ <u>90</u> /hr.	\$ <u>108</u> /hr.		
(other than Pavilion Beach) that are not picnic sites. 4- hour rental minimum	W2 <u>4hr.</u> <u>minimum</u> rental	Up to 150 people Chairs, 10x10 canopy, archway Amplified sound for vow and wedding march	\$ <u>119</u> /hr.	\$ <u>143</u> /hr.		
Application fee	W1 and W2	• NA	<u>\$25</u>	<u>\$25</u>		
EAST BEACH PAVILION BEACH Only allowed for ceremonies associated with rentals of CPEC	W3	Up to 180. Flat rate. Chairs, 10x10 canopy, archway Amplified sound for vow and wedding march  Output  Description:	\$ <u>125</u>	<b>\$</b> ,125		

Deleted: 2024-2025

Deleted: 85

Deleted: 102

Deleted: 134

Deleted: 107

Deleted: 107

### **PHOTO AND FILM SHOOTS**

The City of Santa Barbara offers one-stop photo and film/video permitting with Parks and Recreation as the lead department accepting applications, collecting fees, issuing the permits, and coordinating as many internal logistics among City departments such as Police, Fire, Public Works and Waterfront as possible for administrative convenience.

Fees for photo and film/video shoots include both permit and "facility use" fees. Permit fees apply to all photo and film/video shoots. If you plan to shoot in a City park, beach, Stearns Wharf or the Harbor, a facility use fee is charged, in addition to the permit fee. Fee rates depend on the location where photography or filming occurs. See the applicable Facility Use Fee charts below.

In situations where City personnel may be required to be present during the shoot, a fee for staff will be charged. See the Staff and Miscellaneous section below for further information.

Photo/Film Application Fee	\$75
Film/Video Shoots (movies, TV, commercials, videos) 20% discount for City of Santa Barbara production companies producing film/video shoots for the local Santa Barbara market only. Proof of company location required.	\$ <mark>300</mark> day
Still Photography Shoots	\$ <mark>100</mark> /day
Student Photo and Film/Video Shoots Application fee	\$25
Note: Students are not charged permit fees. See "One Stop Permitting Information for Photo and Film/Video Shoots" for further information on this.	
Late Fee (applied to permits received with less than 10 working days prior to the shoot)	\$100/application
Film/Video shoots produced for Parks and Recreation, Visit Santa Barbara and Visit California promotions only	\$0

Deleted: 308/

Deleted: 102

### \*\*FACILITY USE FEES - PARKS AND BEACHES\*\*

For parks and beaches, facility use fees are broken into levels for each type of shoot, based on the size of the crew and whether exclusive or non-exclusive use of the parkland is desired. Although specific uses may vary slightly within a designated category, the description is intended to provide a guide for categorizing shoots properly. The Parks and Recreation Director reserves the right to determine fees outside of the following chart for certain shoots, characterized by the unique or untypical location, scope, size or duration of the shoot, and/or impact to public parkland due to the use.

Fee Level & Description	Crew Size	Resident Fee	Non-Resident Fee
LEVEL 1 Still Photography & Educational, Documentary, Industrial Film/ Video Shoots	a) Crew of less than 15, non-exclusive use b) Crew of 15-29, non-exclusive use c) Crew of 30+ or if exclusive use required	\$194/day \$226/day \$271/day	\$233/day \$271/day \$305/day
LEVEL 2 TV Commercials, Music Videos, & Auto Stills	a) Crew of less than 30, non-exclusive use b) Crew of 30-44, non-exclusive use c) Crew of 45-69, exclusive use d) Crew of 70+, exclusive use  Note: Setup and/or strike days outside of the filming day to be charged at 50% of the per day fee.	\$343/day \$456/day \$569/day \$796/day	\$409/day \$547/day \$683/day \$955/day
LEVEL 3  Feature Films, TV Movies, TV Shows, TV Series  a) Crew of less than 50, non-exclusive use b) Crew of 50-74, exclusive use c) Crew of 75+, exclusive use  Note: Setup and/or strike days outside of the filming day to be charged at 50% of the per day fee.		\$371/day \$569/day \$967/day	\$445/day \$683/day \$1,160day
STUDENT PHOTO & FILM/VIDEO SHOOTS		\$0	\$0

### \*\*FACILITY USE FEES - STEARNS WHARF AND HARBOR AREA\*\*

Facility use fees for Stearns Wharf and the Harbor area are established by the Waterfront Department under their fee resolution but collected by Parks and Recreation for administrative convenience. Contact the Waterfront Department for their current fee schedule.

### \*\*Staffing and Miscellaneous Fees\*\*

Description	Fee	Special Notes
Parking in any waterfront parking lot along Cabrillo Boulevard	Refer to the Waterfront's current fee schedule	To pre-reserve parking in these lots, call Waterfront Parking at 805-564-5523 or 805-897-1965.
Facility Monitor, for parks and beaches, if required	\$ <u>30</u> /hour	This is at the discretion of Parks and Recreation staff whether a shoot requires monitor
Police Officer, if required.	Refer to the SBPD's current fee schedule. Note that fees depend on the pay rate of the person assigned.	This will be invoiced separately after the shoot. Note that other Police resources such as a police vehicle or motorcycle may be required and are charged separately from the officer.
Waterfront Monitor, for Stearns Wharf and Harbor, if required.	Refer to the Waterfront's current fee schedule.	This is at the discretion of Waterfront staff whether a shoot requires a monitor for the entire duration or "spot checking" at the start, mid-day and wrap times.

OUTDOOR SPORTS FACILITIES		Resident Fee	Resident Fee	Non-Resident Fee	Non-Resident Fee		
Classification A	Non-profit organizations, community service clubs, community and volunteer service organizations, education institutes and non-profit single purpose interest groups, Federal, State and County agencies.						
Classification B	All others including private individuals or organization for profit or commercial entities.						
Fields, Courts & Pools	Location	<u>2025-2026</u> √Fee or Charge	<u>2025-2026</u> √Fee or Charge	<u>2025-2026</u> √Fee or Charge	<u>2025-2026</u> √Fee or Charge		
		CLASSIFICATION A	CLASSIFICATION B	CLASSIFICATION A	CLASSIFICATION B		
Beach Volleyball Courts	East & West Beach Courts	\$21/hr./court	\$25/hr./court	\$25/hr./court	\$30/hr./court		
		\$10/hr./court youth and	\$121/8hr. day	\$88/day/court	<u>\$145</u> /day/8hr. day		
		school programs.					
		<b>V</b>					
				<b>V</b>			
Beach Volleyball Courts_ Tournaments	East & West Beach Courts	\$60 per/court/8 hr. day	\$48 per/court/8hr.day	\$60 per court/ 8 hr. day	\$48 per/court/8hr.day		

Deleted: . **Deleted:** 2024-2025 **Deleted:** 2024-2025 **Deleted:** 2024-2025 **Deleted:** 2024-2025 Deleted: \$20 Deleted: \$24 Deleted: \$24 Deleted: \$29 Deleted: \$84 Deleted: \$138 Deleted: \$115 Deleted: Deleted: \$15/hr./ city contracted leagues. **Deleted:** \$60 per tournament court – 8 hr. day Deleted: \$60 per tournament court – 8 hr. day

Deleted: 25 Deleted: 27

OUTDOOR SPORTS FACILITIES		Resident Fee	Resident Fee	Non-Resident Fee	Non-Resident Fee	
Classification A  Classification B	non-profit single purp	oose interest groups, Feder	bs, community and volunte ral, State and County agend zation for profit or commerc		ducation institutes and	
Fields, Courts & Pools	Location	2025-2026 Fee or Charge CLASSIFICATION A	2025-2026 Fee or Charge CLASSIFICATION B	2025-2026 Fee or Charge CLASSIFICATION A	2025-2026 Fee or Charge CLASSIFICATION B	
City Soccer/Softball/ Baseball Fields (Natural turf)	Various	\$54/hr. – Adult \$28/hr. – Youth	\$64/hr. – Adult \$33/hr Youth	\$64/hr. – Adult \$28/hr. – Youth	\$75/hr. – Adult \$33/hr. – Youth	
Horseshoe Pits	Oak Park	<u>\$100/mo.</u>	\$120/mo.	\$100/mo.	<u>\$144/mo.</u>	1
Softball Field Tournament	Cabrillo Park, Dwight Murphy Park, Ortega Park, Pershing Park	\$225 per field/per 10hr. day \$158 per field/half-day	\$270 per field/per 10 hr. day \$190 per field/half-day	\$225 per field/per 10 hr. day \$158 per field/half-day	\$323 per field/per 10 hr. day \$229 per field/half-day	=
Sports Field/Court Lights	Dwight Murphy Softball, Cabrillo Softball, Pershing Park Softball	\$30/hr. per field	\$30/hr. per field	\$30/hr. per field	\$30/hr. per field	
Swimming Pool	Los Baños del Mar Swimming Pool Includes two Lifeguards.	\$184/hr.	\$221/hr.	\$184/hr.	\$264/hr.	3
Swimming Pool	Ortega Park Swimming Pool	\$110/hr.	\$132/hr.	\$110/hr.	\$158/hr.	
Tennis and Pickleball General Court Rental & Tournament Court Rental (8 courts or less)	Municipal Pershing	\$21/hr./court	\$25/hr./court	\$21/hr./court	\$30/hr./court	_
Tennis and Pickleball Instructor Rental	<u>Municipal</u>	\$250/month/1 court/4 players or less		\$250/month/1 court/4 players or less		
Tennis and Pickleball Tournament Court Rental (9+ courts.)	Municipal Pershing	\$2,000/10/hr. day	\$2,400/10/hr. day	\$2,000/10/hr. day	\$2,880/10/hr. day	

<b>Deleted:</b> 2024-2025
<b>Deleted:</b> 2024-2025
<b>Deleted:</b> 2024-2025
<b>Deleted:</b> 2024-2025
Deleted: \$52/hr.
Deleted: \$62/hr.
Deleted: \$62/hr.
Deleted: \$74hr.
Deleted: \$27/hr.
Deleted: \$27/hr.
Deleted: \$32/hr.
Deleted: \$32/hr.
Deleted: \$210
Deleted: \$252
Deleted: \$210
Deleted: \$302
Deleted: \$148
Deleted: 148
Deleted: \$178
Deleted: \$214
Deleted: \$153
Deleted: \$184
Deleted: \$153
Deleted: \$220
Deleted: \$100
Deleted: \$120
Deleted: \$100
Deleted: \$144
Deleted: \$20
Deleted: \$24
Deleted: \$20
Deleted: \$29

OUTDOOR S FACILITIES	PORTS	Resident Fee	Resident Fee	Non-Resident Fee	Non-Resident Fee						
Classification A	non-profit single purp	ion-profit organizations, community service clubs, community and volunteer service organizations, education institutes and on-profit single purpose interest groups, Federal, State and County agencies.									
Classification B	All others including pr	rivate individuals or organiz	ation for profit or commerc	ial entities.							
Fields, Courts &	Location	<u>2025-2026</u> √Fee or Charge	<u>2025-2026</u> Fee or Charge	<u>2025-2026</u> Fee or Charge	<u>2025-2026</u> Fee or Charge						
1 0013		CLASSIFICATION A	CLASSIFICATION B	CLASSIFICATION A	CLASSIFICATION B						
Tournament Restroom (2) Cleaning	Municipal	Jonco Service Hourly Rate									
Tournament Restroom Rental	Municipal	Marborg Rate									
Wading Pool	Oak Park & West Beach Wading Pools	\$84/hr.	\$101/hr.	\$84/hr.	\$121/hr.						

Deleted: 2024-2025

Deleted: 2024-2025

Deleted: 2024-2025

Deleted: 2024-2025

TENNIS & PIC	CKLEBALL				Resident Fee	Non-Resident Fee		
Activity	Location	Age Level	Registration Min/Max	Session Length	Activity Length	<u>2025-2026</u> √Fee or Charge	<u>2025-2026</u> ,Fee or Charge	
Free Play	Oak Park	All	None	July 1 – June 30	1 hr./singles 2 hrs./doubles	No Charge	No Charge	
Group Lessons – Adult	Municipal	18+	5 <u>-30</u> ,	4 weeks 3 <sub>e</sub> days	2 hrs./class 2 hrs./class	\$199/ <u>4-week</u> session \$150/ <u>3-day</u> session	\$219/ <u>4-week</u> session \$165/ <u>3-day</u> session	
Group Lessons – Youth	Municipal	4-17	5 <sub>z</sub> 30	4 weeks	1.5/hrs./class	\$125	\$138,	
League – Tennis/Pickleball	Municipal	18+	8 <u>-</u> 24 teams	₹ weeks	1 hr./match	\$75/player/session	\$83/player/session	
Tennis/Pickleball Camp	Municipal	9-17	10-20	5_days	3 hrs./day	\$210	\$231	
Player Pass - Daily (18+)	Municipal	18+	None	July 1 – June 30	N/A	\$6	N/A	
Tennis and Swim Camp	Pershing Park	8-14	10 <u>-</u> 40	5 days	7 hrs./day	<u>\$350</u>	<u>\$386</u>	
Player Pass – Daily (Youth)	Municipal	1-17	None	July 1 – June 30	N/A	Free	Free	
Tennis/Pickleball Permits – Annual (Adult)	Municipal	18-59	None	July 1 – June 30	N/A	\$146/fiscal year	\$160/fiscal year	
Tennis/Pickleball Permits – 6-month (Adult) @ 60%	Municipal	18-59	None	January 1 – June 30	N/A	<u>\$88</u>	<u>\$96</u>	
Tennis/Pickleball Permits Annual (Senior)	Municipal	60+	None	July 1 – June 30	N/A	\$131/fiscal year	\$144/fiscal year	
Tennis/Pickleball Permits – 6-month (Senior) @ 60%	Municipal, Pershing Park	60+	None	January 1 – June 30	N/A	\$79	\$86	

<b>Deleted:</b> 2024-2025	
<b>Deleted:</b> 2024-2025	
Deleted: 20	
Deleted: -	
Deleted: /	
Deleted: \$125	
Deleted: /session	
Deleted: /session	
Deleted: 8	
<b>Deleted:</b> \$150/doub	les team
Deleted: \$165/doub	les team
Deleted: ¶	[10]
Deleted: ¶  Deleted: \$325	[10]
	[10]
Deleted: \$325	[10]
Deleted: \$325 Deleted: \$358	[10]
Deleted: \$325  Deleted: \$358  Deleted: \$139	[10]
Deleted: \$325  Deleted: \$358  Deleted: \$139  Deleted: \$153	[10]
Deleted: \$325  Deleted: \$358  Deleted: \$139  Deleted: \$153  Deleted: \$85	[10]
Deleted: \$325  Deleted: \$358  Deleted: \$139  Deleted: \$153  Deleted: \$85  Deleted: \$94	[10]
Deleted: \$325  Deleted: \$358  Deleted: \$139  Deleted: \$153  Deleted: \$85  Deleted: \$94  Deleted: \$125	[10]
Deleted: \$325  Deleted: \$358  Deleted: \$139  Deleted: \$153  Deleted: \$85  Deleted: \$94  Deleted: \$125  Deleted: \$137	[10]

ADULT SPORTS						Resident Fee	Non-Resident Fee	
Activity	Location	Age Level	Registration Min/Max	Session Length	Activity Length	2025-2026 Fee or Charge	<u>2025-2026</u> ,Fee or Charge	
Beach Volleyball League 6v6	East Beach	18+	8 <u>-2</u> 4 teams	<u>€</u> weeks	1 hr./match	<u>\$540</u> /team	<u>\$594</u> /team	
Beach Volleyball League 4v4	East Beach	18+	8 <u>-</u> 24 teams	<u>6</u> weeks	1 hr./match	<u>\$400</u> /team	<u>\$440</u> /team	
Beach Volleyball League 2v2	East Beach	18+	10 <u>-</u> 100 teams	<u>€</u> weeks	1 hr./match	<u>\$200</u> /team	<u>\$220</u> /team	
Adult Beach Volleyball Classes	East Beach Volleyball Courts	16+	10_30	4 weeks	2 hrs.	\$120/beginner player \$150/intermediate player	\$132/beginner player \$165/intermediate player	
Table Tennis & Basketball Drop-in	Carrillo Street Gym	18+	2 <u>-</u> 24	Ongoing	3 hrs.	\$5/day	\$5/day	
Adult Sports League Team Fee	SBCC	18+	8 <u>-</u> 24 teams	₹ weeks	1 hr./game	\$500/team	\$550/team	

<b>Deleted:</b> 2024-2025
<b>Deleted:</b> 2024-2025
Deleted: 8
Deleted: \$240
Deleted: \$264
Deleted: 8
Deleted: \$205
Deleted: \$225
Deleted: 8
Deleted: \$150
Deleted: \$165
Deleted: /week
Deleted: ing
Deleted: /week
Deleted: /day
Deleted: 8

YOUTH SPORT	гѕ		Resident Fee	Non-Resident Fee			
Activity	Location	Age Level	Registration Min/Max	Session Length	Activity Length	<u>2025-2026</u> √Fee or Charge	<u>2025-2026</u> Fee or Charge
Basketball Camp	Carrillo Street Gym	5-11	24 <u>-</u> 40	5 days	3_hrs_	\$210,	\$231 <b>,</b>
Beach Volleyball Camp	East Beach Volleyball Courts	9-17	20_120_	5 days	3 hrs•	\$190	\$209
Beach Volleyball Classes	East Beach Volleyball Courts	8-17	8.40	4 days	1.25 hrs.	\$135	\$148
Soccer Camp	Dwight Murphy, Cabrillo, MacKenzie	4-14	15 <u>-</u> 50	5 days	3 hrs	\$210 <b>,</b>	\$231,
Sports Clinic - Soccer, Basketball	Various locations	2-12	30 <u>-</u> 120	6.days	½ hr. – 1 hr <sub>▼</sub>	\$125,	\$137 <sub>v</sub>
New Sports Camp	Various locations, sand or turf	10-14	12,30	5 days	3 <u>-7</u> hrs	\$200-600; varies based on new activity▼	\$220-660 varies based on new activity
Skating Camp	Ice In Paradise	4-12	4- <u>30</u> ,	5 days	6 hrs.	\$445	\$490
Skating <u>Lessons</u>	Ice In Paradise	3-17	4-30	<u></u> days	Various.	\$50/hr_	\$55/hr.

-	
1	<b>Deleted:</b> 2024-2025
//	<b>Deleted:</b> 2024-2025
//	Deleted: /day
//(	Deleted: /session
/(	Deleted: /session
/	<b>Deleted:</b> 8200[11]
/{	Deleted: /day
λ	<b>Deleted:</b> \$180190/session [12]
1	<b>Deleted:</b> \$198209/session [13]
Α	Deleted: Ages
1	Deleted: 3
-(	Deleted: /day
4	<b>Deleted:</b> \$125135/session [14]
Y	<b>Deleted:</b> \$137148/session [15]
1	Deleted: /day
$Y_{i}$	Deleted: /session
Y	Deleted: /session
Y,	Deleted: weeks¶ [16]
$\mathcal{Y}$	Deleted: /week
/J	Deleted: /session
/J	Deleted: /session
Ŋ	Deleted: /
$\int_{I}$	Deleted: 4-
$\langle \rangle$	Deleted: /hrs./day [17]
//[	Deleted: 192
$/\!/$	Deleted: /participant
///	Deleted: 175
$\parallel \parallel$	Deleted: /participant
₩	Deleted: 40
W	Deleted: 20
M	<b>Deleted:</b> \$425445/participant [18]
$\mathbb{N}$	<b>Deleted:</b> \$468490/participant [19]
W	Deleted: Classes
M	Deleted: 12
W	Deleted: 40
	Deleted: 20
W	Deleted: 8
1	Deleted: ½ hr. – 1hr. /day
	<b>Deleted:</b> \$18550/hr./participant [20]
l	Deleted: \$204/participant

OUTH ACTIV	ITIES					Resident Fee	Non-Resident Fee		
Activity	Location	Age Level	Registration Min/Max	Session Length	Activity Length	<u>2025-2026</u> Fee or Charge	<u>2025-2026</u> √Fee or Charge	<b>Deleted:</b> 2024-2025	
Bizzy Girls Entrepreneurship Camps	Carrillo Recreation Center	6-12	8/24	1 week	MonFri.; 9am– 4pm	\$450/session	\$495/session	Deleted: 2024-2025	
Engineering with EGO Camps	MacKenzie Center	6-12	8/24	1 week	Mon Fri.;9am-4pm	\$425/session	\$467/session		
Junior Counselor Program – Nature Camp	Chase Palm Park	13-17	1/7	2 weeks	MonFri.; 9am-4pm	<u>\$35</u> ,	\$35,	Deleted: Free Deleted: Free	
Nature Camp	Chase Palm Park	6-12	10/63	2 weeks	MonFri.; 9am-4pm	\$546/session	\$600/session		
Recreation Afterschool Program RAP)	Elementary Schools	6-12	16/80; varies based on program site	180 school days	2:30–5:30pm M, T, Th, F; 1:30–5:30pm W;16 hours of service per week	\$1.860 per school year; Option for monthly payment plan of \$186 month	N/A	Deleted: 1,610  Deleted: 161	
Prop-In Summer	Franklin	6-17	12/250	<u>7</u> weeks	MonFri.;	\$35 non-refundable	\$35 non-refundable	Deleted: ¶	[ [2
Recreation Program	Elementary School				9am-4pm	registration fee <u>for</u> qualifying families.	registration fee for qualifying families.	Deleted: 8	
						\$490 for non- qualifying families.	\$490 for non- qualifying families.	Deleted: 25	
						4	4	Deleted: \$25 non-refundable registration fee	

# CITY OF SANTA BARBARA PARKS AND RECREATION

# **City Employee Activity Fee Discount Program**

### **CARDS/PERMITS**

Cabrillo Pavilion and Fitness Center, 10 visit and monthly passes Carrillo Fitness Center, 10 visit and monthly passes Los Baños Pool, 10 visit and monthly passes	50% off 50% off 50% off
All Access Monthly Fitness Pass (Cabrillo Pavilion, Carrillo, and Los Baños)	\$50.00
Tennis and Pickleball Permit	50% off

### FITNESS INSTRUCTION (20% Discount):

Kolbe Fitness Pass (Tai Chi and Qigong)

Fitness & Dance Classes (listed below)

Jazzercise Santa Barbara

### DANCE INSTRUCTION - (20% Discount):

Country Western 2-Step Country Western Line Dance

The Parks and Recreation Director is authorized to add appropriate activities as they become available.

20% off

Indoor/Outdoor	Facility Rentals	s. and Special	I Events

#### **GENERAL USE FEES**

Security Deposit: A security deposit is charged to the following types of facility rentals and is normally refundable if everything is left in good condition and there is no damage to a facility and/or its equipment, no excessive cleaning is needed, and the terms and conditions of the rental contract were followed.

1) Indoor Facilities

Deposit amount varies by facility:

\$300 - \$1,000

2) Outdoor Facilities

In most cases, refundable security deposit amount determined by group

Up to 150 guests

\$300

Deleted: \$125 Deleted: 250

Deleted: 27

Skofield Park Overnight Camping deposit amount

\$300

3) Special Events

Deposit amount varies by event

\$250-\$10,000

Facility Monitor Fee: \$30/hr.

### Special Event Support Staff: \$52/hr.

Cleaning Fee: Vary by indoor facility and are intended to cover full custodial cost related to use. Cleaning Fees for outdoor events will be based on the venue and planned use of associated City facilities.

Setup Fee: Charged by indoor facilities for setup, takedown, and use of tables and chairs. Fees vary by facility and are intended to cover full staff cost related to setting up/breaking down these amenities.

Security Guard Fee: Required for indoor and outdoor facilities where alcohol is served.

Deleted: ¶

# POLICE DEPARTMENT FEE SCHEDULE

### ABC DAY PERMIT AND STAFF REIMBURSEMENT RATES

The City of Santa Barbara Police Department issues permits for Section 9.12 of the Municipal Code.

The charges for the event permit and late filing fee shall be as follows:

a. ABC Permit Endorsement Fee \$40.00

The charges for Police Services Reimbursement shall be as follows:

a. Police Lieutenant	\$ <u>160.00</u> per hour
b. Police Sergeant	\$ <u>125.00</u> per hour
c. Police Officer	\$ <u>93.00</u> per hour
d. Professional Staff	\$ 52.00 per hour
e. Hourly Staff	\$ 20.00 per hour
f. Police Vehicle	\$ <u>45.00</u> per hour
g. Police Motorcycle	\$.35.00 per hour

If an event requires 60 total staff hours or more or will exceed \$5,000 then a deposit of 50% of the estimated hourly expense will be required when the application for the event is filed.

Declined Check Payment Fee - If a check payment is returned by the banking institution for insufficient funds, the following fees will be assessed:

The first occurrence not to exceed \$25.00

The second and any subsequent occurrence not to exceed \$35.00

Deleted: 115.00

Deleted: 90.00

Deleted: Parking Enforcement Officer \$ 46.00 per hour...

Deleted: <#>Police Services Coordinator \$ 55.00 per hour¶

Deleted: 40.00

Deleted: 30.00

**Deleted:** Security

**Deleted:** 150.00

<sup>&</sup>lt;sup>1</sup> The services the SBPD provide are not to be construed security for the event.

### DEEMED APPROVED REGULATORY FEE

Ordinance No. 6026 as set forth in Santa Barbara Municipal Code Title 28 and Ordinance No. 6027 as set forth in Title 30 of Santa Barbara Municipal Code were adopted in November 2021 to regulate alcoholic all off sale alcoholic beverage retail establishments in the community—both new and pre-existing. Off-sale consumption licenses are issued for businesses that sell alcohol for consumption off the premises, such as liquor stores and grocery stores and convenient marts. The legislative intent behind the ordinance is for the City to curb nuisance activities at sale alcohol outlets through operational requirements and enforcement. A fee has been imposed under the ordinance that is for the costs of administering the enforcement program. The fee is applied to all off-sale alcohol establishments that either have an existing status or obtained a CUP after the effective date of this ordinance.

The annual fee is \$971 per establishment.

Declined Check Payment Fee - If a check payment is returned by the banking institution for insufficient funds, the following fees will be assessed:

The first occurrence not to exceed \$25.00

The second and any subsequent occurrence not to exceed \$35.00

# **ANIMAL CONTROL FEES**

Section 6.12.050 of the Santa Barbara Municipal Code authorizes the City Council to set fees and charges for custody or control of dogs.

Section 6.12.055 of the Santa Barbara Municipal Code authorizes the City Council to set fees and charges for the custody or control of unaltered cats.

The following fees apply to the licensing of dogs (altered and unaltered) and unaltered cats:

Unaltered Animal	<u>6 months</u>	<u>1 Y</u> ear	2,Years	3 Years
License Fee	\$ <u>45.00</u>	\$ <u>,90.50</u>	<b>\$</b> ,181.00	\$ <u>271.50</u>
Administration Fee	\$. <u>5.00</u>	\$ 6.50	\$ 8.00	\$ 10.50,
Education Fee	<u>\$_12.00</u>	<u>\$ 1<mark>2,</mark>00</u>	<u>\$_12.00</u>	<u>\$_12.00</u>
	\$ <u>,62.00</u>	\$ <u>109.00</u>	\$ <u>201.00</u>	\$ <u>294.00</u>
Unaltered Animal				
Senior Citizen Rate	6 months	<u>1,Year</u>	2,Years	3.Years
<u>(65+)</u>				
License Fee	\$ <u>22.00</u>	\$ <u>45.50</u>	\$ <u>,91.00</u>	\$ <u>,135.50</u>
Administration Fee	<u>\$ 5.00</u>	\$ 6. <u>50</u>	\$ 8.00	<u>\$ 10.50</u>
Education Fee	<u>\$_12.00</u>	\$ _12.00	\$ _12.00	\$ _12.00
	\$ <u>39.00</u>	\$ <u>,64.00</u>	\$ <u>111.00</u>	<b>\$</b> ,158.00
Altered Animal	6 months	<u>1 Year</u>	2 Years	3 Years
License Fee	\$ <u>20.00</u>	\$ <u>,30.50</u>	\$ <u>,60.00</u>	\$ .90.50
A .l ! ! . 4 4 !	Φ = 00	40.50	A 0 00	A 10 50

Altered Animal	<u>6 months</u>	<u>1 Year</u>	2 Years	3 Years
License Fee	\$ <u>20.00</u>	\$ <u>,30.50</u>	\$ <u>,60.00</u>	\$ <u>,90.50</u>
Administration Fee	<u>\$ 5.00</u>	<b>\$</b> 6.50	\$ 8.00,	\$ 10.50
	\$ 25.00	\$ 37.00	\$ 68.00	<u>\$ 101.00</u>
Altered Animal				
Senior,	<u>6</u> months	<u>1 Year</u>	2 Years	3 Years
Citizen Rate (65+)				
License Fee	\$ 12.00	\$ 15.50	\$ 31.00	\$ 45.50
Administration Fee	\$ 5.00	\$ 6.50	\$ 8.00	\$ 10.50
	<u>\$ 17.00</u>	<b>\$</b> 22.00	\$ 39.00	<u>\$ 56.00</u>

Deleted: ¶	(41)
Delete de DemiCet	[1]
Deleted: <u>Dog/Cat</u>	
Deleted: mo	
Deleted: <u>y</u>	
Deleted: <u>Y</u>	
Deleted: <u>γ</u>	
Deleted: 32.50	
Deleted: 60.00	
<b>Deleted:</b> 120.00	
<b>Deleted:</b> 180.00	
Deleted: 4.50	
Deleted: 4.50	
Deleted: 6.50	
Deleted: 8.5 10.500	[2]
Deleted: <u>10.00</u>	
Deleted: <u>0</u>	$\overline{}$
Deleted: 10	$\overline{}$
Deleted: <u>10.00</u>	$\overline{}$
Deleted: 47.00	
<b>Deleted:</b> 74.50	
<b>Deleted:</b> 136.50	
<b>Deleted:</b> 198.50	
Deleted: Dog/Cat	
Deleted: Owner (65+)	
Deleted: mo	
Deleted: <u>y</u>	
Deleted: <u>y</u>	
Deleted: <u>γ</u>	
<b>Deleted:</b> 16.50	
Deleted: 30.00	
Deleted: 60.00	
Deleted: 90.00	
Deleted: 4.50	
Deleted: 4.50	]
Deleted: 6.50	
Deleted: 8.50	
Deleted: <u>10.00</u>	$\overline{}$
Deleted: <u>10.00</u>	
Deleted: <u>10.00</u>	
Deleted: <u>10.00</u>	
Deleted: 31.00	
Deleted: 44.50	
Deleted: 76.50	
<b>Deleted:</b> 108.50	
Deleted: <u>Dog</u>	
Deleted: mo	
Deleted: <u>γ</u>	
Deleted: <u>y</u>	
Deleted: <u>y</u>	
Deleted: 15.00	
Deleted: 30.00	
Deleted: 55.00	
Deleted: 80.00	
Deleted: <u>4.50</u>	
<b>Deleted:</b> <u>4.50</u>	

Deleted: <u>6.50</u>
Deleted: <u>8.50</u>
Deleted: \$ 19.50

<b>Duplicate License</b>			
Duplicate License	<u>\$ 15.00</u>		Deleted: \$ 14.00
Administration Fee	<u>\$ 5.00</u>		Deleted: <u>\$ 4.50</u>
	\$ 20.00		Deleted: \$ 18.50
Duplicate License			Deleted: Senior Owner (65+)
Senior Citizen Rate (\$65+)			
<u>Duplicate</u> License	\$ 8.00		Deleted: Sr. Duplicate
Administrative Fee	<u>\$ 5.00</u>		Deleted: \$ 7.00
	<u>\$ 13.00</u>		Deleted: <u>\$ 4.50</u>
			<b>Deleted:</b> \$ 11.50
Late Fee	<u>\$ 25.00</u>		Deleted: \$ 25.00
Administrative Fee	<u>\$ 5.00</u>		Deleted:\$3.00
Total	<u>\$ 30.00</u>		Deleted: \$ 28.00

Education Fee: Section 6.12.058 of the Santa Barbara Municipal Code authorizes the City Council to establish a surcharge on the licenses for unaltered dogs or cats to fund educational outreach activities regarding the possible concerns with owning an unaltered pet and to foster methods to encourage City pet owners to be responsible in the ownership and maintenance of an unaltered pet.

Late Fee: Any time a payment is received after the due date, the payment shall be subject to a late fee of \$25.00 and an extra administrative fee of \$5.00, in addition to the underlying fee amount.

Deleted: 3.00

Section 6.12.100 of the Santa Barbara Municipal Code authorizes the City Council to set fees for obtaining a kennel license.

1. Kennel License and Application Fee \$250.00

# **ANIMAL REMOVAL FEES**

Section 6.24.010 of the Santa Barbara Municipal Code authorizes the City Council to set fees for the disposition of animals.

### REMOVAL AND EUTHANASIA FEES FOR CITY RESIDENTS:

- 1. The animal disposal fee for the first animal picked up at a specific address or location at a specific time shall be \$55.00.
- 2. The animal disposal fee for any additional animal picked up at the same specific address or location, at the same specific time, shall be \$10.00.
- 3. The euthanasia fee shall be \$30.00 for each animal.

### REMOVAL FEES FOR VETERINARIANS:

The animal disposal fee shall be \$50.00 for pick-up plus \$10.00 per animal.

Declined Check Payment Fee - If a check payment is returned by the banking institution for insufficient funds, the following fees will be assessed:

The first occurrence not to exceed \$25.00

The second and any subsequent occurrence not to exceed \$35.00

### CONCEALED CARRY WEAPON PERMIT PROCESSING FEES

Santa Barbara Police Department (SBPD) Concealed Carry Weapon (CCW) Application Process is authorized pursuant to California Penal Code §§ 26150, 26155.

The charges for the CCW application process shall be as follows:

1. Initial Fee	\$43 (Non-Refundable)
2. Issuance Fee	\$172 (Pending Approval)
3. Renewal Fee	See below:
a. Standard i. SBPD Processing Fee ii. Department of Justice Fee	\$25 \$52
b. Judicial i. SBPD Processing Fee ii. Department of Justice Fee	\$25 \$74
c. Custodial/Reserve Officer i. SBPD Processing Fee ii. Department of Justice Fee	\$25 \$96
Additional Fees: 4. Modification Fee	\$10

Firearms Training Fee is Not an SBPD fee - Check with Training Instructor

A psychological evaluation is required, but the fee is not a Police Department fee, and it is the responsibility of the applicant to pay the psychologist at the time of the evaluation. Check with Department approved psychologist for fee.

Declined Check Payment Fee - If a check payment is returned by the banking institution for insufficient funds, the following fees will be assessed:

The first occurrence not to exceed \$25.00

The second and any subsequent occurrence not to exceed \$35.00

The fees calculate the average cost to administer the permitting process.

Deleted: Fee includes average staff time to process

# **DANCE PERMIT FEES**

On January 29, 2008, the City Council adopted Ordinance No. 5445, entitled the Dance Permit Ordinance. The Police Department fees for dance applications, permits and appeals, pursuant to Chapter 5.20 of the Santa Barbara Municipal Code, are non-refundable and shall be as follows:

### A. NEW DANCE PERMITS:

1. Initial application for dance permit

Night Club Permit	\$1,200.00
Live Entertainment Permit	\$1,200.00
Limited Dance Permit	\$600.00

Department of Justice (DOJ) fingerprint, per owner listed on application set by DOJ.

### B. RENEWAL OF DANCE PERMIT:

1. Renewal application

Night Club Permit	\$400.00
Live Entertainment Permit	\$200.00
Limited Dance Permit (12 days a year)	\$100.00

### C. APPEALS:

<ol> <li>Appeal to Board of Fire and Police Commissioners</li> </ol>	500.00
--	--------

2. Appeal to City Council \$750.00

Declined Check Payment Fee - If a check payment is returned by the banking institution for insufficient funds, the following fees will be assessed:

The first occurrence not to exceed \$25.00

The second and any subsequent occurrence not to exceed \$35.00

# **DUI RESPONSE FEES**

The Driving Under the Influence (DUI) Emergency Response Cost Recovery Program is authorized pursuant to Government Code 53150, et seq.

The charges for DUI Emergency Response Cost Recovery shall be as follows:

a.	DUI Arrest – Call For Service	\$220.00 each
b.	DUI Arrest – Non-Injury Traffic Collision (Police)	268.00 each
C.	DUI Arrest – Injury Traffic Collision (Police)	328.00 each
d.	DUI Arrest – Traffic Collision (Fire and Police)	360.00 each
e.	DUI Arrest – Injury Traffic Collision (Fire and Police)	420.00 each

Declined Check Payment Fee - If a check payment is returned by the banking institution for insufficient funds, the following fees will be assessed:

The first occurrence not to exceed \$25.00

The second and any subsequent occurrence not to exceed \$35.00

### FALSE ALARM REGISTRATION FEES AND FINES

The City of Santa Barbara encourages alarm users and alarm companies to properly use and maintain the operational effectiveness of alarm systems in order to improve the reliability of alarm systems and reduce or eliminate false alarms.

The City of Santa Barbara hereby establishes a service fee for the annual registration and renewal of alarm systems and a schedule of penalties for false alarms processed by the Police Department

1. The fees for annual alarm system registration and renewal shall be as follows:

Annual Alarm Registration (residential and commercial)	\$50.00
Annual Renewal (residential and commercial)	\$50.00

2. The penalties for false alarm violations shall be as follows:

### Registered Alarm Users False Alarm Fines

1st and 2nd false alarms	No Charge
3rd false alarm	\$100.00
4th false alarm	\$200.00
5th and all subsequent false alarms	\$350.00

# Non-Registered Alarm Users Alarm Fines

1st false alarm	\$200.00
2nd false alarm	\$250.00
3rd false alarm	\$300.00
4th false alarm	\$350.00
5th and all subsequent false alarms	\$500.00
Mandatory Alarm Registration	\$50.00

Late Payment Fee (90 days past due)......\$25.00

Declined Check Payment Fee - If a check payment is returned by the banking institution for insufficient funds, the following fees will be assessed:

The first occurrence not to exceed \$25.00

The second and any subsequent occurrence not to exceed \$35.00

Deleted:

# PARATRANSIT SERVICE FEES

Fees processed by the City of Santa Barbara Police Department for paratransit service applications, permits and appeals pursuant to Chapter 5.29 of the Santa Barbara Municipal Code are non-refundable and shall be as follows:

<ul> <li>A. OWNER PERMITS:</li> <li>1. Initial application for a taxicab or other paratransit services</li> <li>2. Renewal application</li> <li>3. Each background investigation conducted for an owner's permit application</li> <li>4. Replacement permit, document only</li> <li>5. Change of Address, document only</li> </ul>	\$520.00 \$400.00 \$40.00 \$ 25.00 \$ 10.00
B. VEHICLE PERMITS:     1. Initial permits for taxicab or limousine taxi, for each vehicle.	.e \$ 55.00
Renewal permit for taxicab or limousine taxi, for each verification and taxicab or limousine taxi,	.e
for each vehicle	\$ 25.00
<ol><li>Replacement permit, document only</li></ol>	\$ 10.00
C. DRIVERS' PERMITS:	
Initial application	\$204.00
Renewal application for permit	\$120.00
<ol><li>Late Renewal application for permit</li></ol>	\$200.00
Replacement permit, document only	\$25.00
D. APPEALS:	
<ol> <li>Appeal of Board of Fire and Police Commissioners</li> </ol>	\$500.00
2. Appeal to City Council	\$750.00

Declined Check Payment Fee - If a check payment is returned by the banking institution for insufficient funds, the following fees will be assessed:

The second and any subsequent occurrence not to exceed \$35.00

# PARKING VIOLATION PENALTIES AND RELATED **FEES**

Assembly Bill 408, effective July 1, 1993, amended the California Vehicle Code (Vehicle Code) to decriminalize parking tickets and to eliminate criminal court procedures for the enforcement of such violations, such that the issuance, collection and enforcement of parking or standing vehicle violations became a civil matter under the California Vehicle Code.

Section 40203.5 (a) of the Vehicle Code requires the City Council to establish a schedule of parking penalties for parking violations, late payment penalties, administrative fees, and other related charges for parking violations. It is the intent of the City of Santa Barbara that the penalties established herein shall reflect a reasonable and good faith effort to establish appropriate penalties.

The parking violation penalties for the Santa Barbara Municipal Code and California Vehicle Code violations not listed below shall be \$60 if paid within 30 da the notice of violation, unless the penalty amount is set by the Vehicle Code state of California.

Municipal Code	<u>Description</u>
10.12.150(a)	Miscellaneous traffic control device
10.12.150(b)	Failure to obey posted sign
10.36.020	Vehicle parked advertising
10.40.090	No vehicle/motorcycle on beach
10.44.020	Prohibited parking
10.44.030	Emergency no parking
10.44.032	Temp no parking street work
10.44.034	Temp no parking sewer work
10.44.040	Displaying vehicle for sale
10.44.050	Broken down/wrecked vehicle
10.44.055	Operate vehicle on private prop
10.44.060	Street storage of vehicle
10.44.070	Park near Police/Fire station
10.44.080	Standing in parkways
10.44.090	Prohibited private property
10.44.100	Trains not to block street
10.44.110	Angle parking only
10.22.120	Parking parallel with curb
10.44.130	Parking on hills
10.44.140	Parking in intersection
10.44.150	Parking space markings
10.44.151	Municipal lot, traffic regulations
10.44.152	Municipal lot, parking regulations
10.44.152(h)	Municipal lot, Storage of Vehicle
10.44.160	Preferential parking
10.44.200	Unlawful parking on trailers

30 days of	Deleted: <u>55</u>
ode of the	Deleted: 60
//	Deleted: 55
///	Deleted: 55
Penalty ///	Deleted: 55
\$ <u>.65</u>	Deleted: 60
60	Deleted: 55
<b>,</b> 60 ////	Deleted: 55
<u>60</u>	Deleted: 55
<u>65</u> ////	Deleted: 55
<u>60</u>	Deleted: 55
60	Deleted: 55
<u>,60</u> ///	Deleted: 85
<u>60</u> ///	Deleted: 55
<u>60</u>	Deleted: 55
90	
<u>60</u>	Deleted: 55
60	Deleted: 55
<u>60</u>	Deleted: 55
<u>60</u> 60	Deleted: 55
<u>60</u>	Deleted: 55
60	Deleted: 55
<u>60</u>	Deleted: 55
<u>60</u>	Deleted: 55
<u>60</u>	
<u>60</u>	Deleted: 55
<u>90</u>	Deleted: 85
<u>60</u>	Deleted: 55
<u>,60</u>	Deleted: 55

			Deleted: 55
			Deleted: 55
			Deleted: 55
		/	
		//	Deleted: 55
10.44.210	Used for transporting property	<u>,60</u> ///	Deleted: 55
10.44.220	No Oversized Vehicle Parking	<u>60</u> ///	// Deleted: ———Section Break (Next Page)————
10.44.230	Parking permit required	<u>60</u> ///	Formatted Table [4]
10.44.240	No sales from vehicle	<u>60</u> ///	Deleted: 55
10.44.250	Bus parking only	<u>60</u> ///	/ / <del></del>
Municipal Code	Description	Penalty •	Deleted: 55
•			Deleted: 55
10.44.260	Curb markings	\$ <u>60</u> _//	Deleted: 55
10.44.270	No bus parking	<u>60</u> _//	/ Deleted: 55
10.46.125	Parking permit required	<u>60</u> _//	Deleted: 60
10.46.062	Permit required	<u>60</u> _//	Deleted: 65
10.46.020	Over parking time limit	<u>60</u>	
10.48.021	Chalk removal/move in block	<u>65</u>	Deleted: 60
10.48.040(b)	Red zone no stopping, parking	70	Deleted: 55
10.48.040(b)	Yellow zone commercial vehicle	<u>65</u>	Deleted:
10.48.040(b)	White zone passenger loading	<u>60</u>	Deleted: 55
10.48.040(b) 10.48.050	Green zone 15-minute limit Permission to load	<u>60</u>	Deleted: 55
10.48.060	Loading/unloading only	<u>60</u>	Deleted: 55
10.48.070	Standing in passenger loading	<u>60</u>	
10.48.080	Standing in passenger loading	60	Deleted: 55
10.48.085	Repair vehicle in street	<b>.</b> 60	Deleted: 55
10.48.090	Bus zones	<b>.</b> 60	Deleted: 55
10.48.095	Bus idling over 3 minutes	60	Deleted: 55
10.48.100	Taxi zone	60	Deleted: 55
10.48.120	Taxi stands	60	
10.48.130	Taxicab parking	<u>60</u>	Deleted: 55
10.48.140	Special event parking	<u>,60</u>	Deleted: 55
10.73.040	Carshare Permit Required	<u>60</u>	Deleted: 55
15.16.080	Recreational Vehicles-Unlawful Areas to Use	<u>60</u>	Deleted: 55
17.36.020	Parking for Certain Uses Prohibited	<u>60</u>	Deleted: 55
17.36.040(A)	72-Hour Vehicle Parking Limit Waterfront Lots	<u>,60</u>	Deleted: 55
17.36.040(B)	72-Hour Vehicle Parking Limit Harbor Lots	<u>,60</u>	
17.36.060	Oversized Vehicles in Harbor Parking Lots	<u>60</u>	Deleted: 55
17.36.080(A)	Parking in Designated Stalls Only	<u>60</u>	Deleted: 55
17.36.080(B)	Parking in Marked Stalls Only	<u>60</u>	Deleted: 55
17.36.080(C)	No Parking in Oversized Stalls	<u>60</u>	Deleted: 55
17.36.080(D)	No Parking Oversized Vehicles in Waterfront		Deleted: 55
17.26.000	Passenger Vehicle Stalls Personal Property in Parking Stalls	60	Deleted: 55
17.36.090 18.28.030(A)	Payment parking	<u>60</u> 60	
18.28.030(A)	Abandoned vehicle	135	Deleted: 55
18.28.030(C)	No parking sign/curb	<u>50</u>	Deleted: 55
18.28.030(D)	Within 15 feet of fire hydrant	70	Deleted: 55
18.28.030(E)	No parking tie down area	60	Deleted: 55
18.28.030(F)	Designated parking	60	Deleted: 130
31.20.010(B)	No Vehicle Parking State Street Promenade	60	Deleted: 55
		_ \	Deleted: 65
		`	
			Deleted: 55
			Deleted: 55

Deleted: 55

			/
			Deleted: 55
			Deleted: 65
	<b>5</b>	- "	Deleted: 60
Vehicle Code	<u>Description</u>	<u>Penalty</u>	////
21113(a)	No permit displayed	\$ <u>,60</u>	Deleted: 55
21113(c)	Not in marked stall	<b>.</b> 60	Deleted: 55
21458(a)	No parking red zone	<u>70</u>	//// <b>Deleted:</b> 55
21458(b)	Loading zone	<u>,65</u>	Deleted: 55
21461	Disobey sign or signal	<u>60</u>	Deleted: 55
22500	Prohibited parking, stopping	<u>60</u>	///>
22500(a)	Parking within intersection	<u>,60</u>	Deleted: 65
22500(b)	Parking in crosswalk	<u>,60</u>	Deleted: 55
22500(c)	Safety zone	<u>,60</u>	Deleted: 55
22500(d)	Fire Station driveway	<u>70</u>	Deleted: 55
22500(e)	Park in public/private drive	<u>,60</u>	Deleted: 55
22500(f)	Parking on sidewalk	<u>.60</u>	
22500(g)	Parking obstructing traffic	<u>60</u>	Deleted: 55
22500(h)	Double parking	<u>60</u>	Deleted: 55
22500(i)	Bus zone	<u>60</u>	Deleted: 55
22500(j)	Parking in tunnel	<u>60</u>	Deleted: 400
22500(k)	Parking on bridge	<u>60</u>	Deleted: 55
22500(L)	Wheelchair access ramp	405	, / =
22500(n)	Parking within 20' of crosswalk	<u>60</u>	Deleted: 55
22502	Tire not 18 inches from curb	<u>60</u>	Deleted: 55
225035 22504(a)	No motorcycle/moped parking Parking unincorporated roadway	<u>60</u> 60	Deleted: 55
22504(a) 22505(b)	Posted no parking State Hwy	<u>50</u>	Deleted: 400
22507.8	Spaces for the Disabled	405	Deleted: 65
22514	Within 15 feet of fire hydrant		
22515	Stop/motor/set brake	<u>70</u> <u>60</u>	Deleted: 55
22516	Person locked in vehicle	70	Deleted: 65
22517	Open door into traffic	<u>75</u>	Deleted: 70
22520	Freeway, non-emergency stop	60	Deleted: 55
22521	Park on/near railroad tracks	70	Deleted: 65
22522	Parking near sidewalk Hdcp ramp	405	
22523	Abandoned vehicle	135	Deleted: 400
22526	Intersection gridlock	<u>,80</u>	Deleted: 130
22651	Obstructing traffic	<u>60</u>	Deleted: 75
27155	No fuel cap	<u>,60</u>	Deleted: 55
4000.4(a)	Calif. Registration required	<u>,180</u>	Deleted: 55
4000(a)	Unregistered vehicle	<u>,180</u>	
4461(c)	Misuse of DP Placard	<u>405</u>	Deleted: 175
4461(d)	Misuse of DP License Plate	<u>405</u>	Deleted: 175
4463(c)	Forged, Counterfeit or False DP Placard	<u>405</u>	Deleted: 400
4464	Altered License Plate	<u>,60</u>	Deleted: 400
5200	Display license plates	<u>60</u>	Deleted: 400
5201	Position of plates	60	
5201(f)	License plate cover	<u>60</u>	Deleted: 55
5204(a)	Display license tabs	<u>,90</u>	Deleted: 55
			Deleted: 55
			Deleted: 55
			Deleted: 85

Deleted: 55

# <u>Fees</u>

Late fee (payment received after due date)	Double basic penalty (as listed above)
Administrative Fee for collection of Parking Fees	\$25 <u>.00</u>
Administrative dismissal fees	
Correctable citation sign-off fee	\$25.00
5200 and 5204 (a) violation correction	10.00
4000 (a) violation correction	10.00
4464 Altered License Plate violation correction	10.00
40226 Administrative Fee proof of disabled placard	\$25.00
On-line Credit Card Processing Fee	\$3.50
Indigent parking payment plan fee (per contract)	\$5.00
Parking payment plan fee (per contract)	\$25.00

Declined Check Payment Fee - If a check payment is returned by the banking institution for insufficient funds, the following fees will be assessed:

The first occurrence not to exceed \$25.00

The second and any subsequent occurrence not to exceed \$35.00

# Massage Establishment/ Sole Proprietor Permits

Fees processed by the City of Santa Barbara Police Department for massage establishments and sole proprietorship applications, permits and appeals pursuant to Chapter 5.76 of the Santa Barbara Municipal Code are non-refundable and shall be as follows:

A. Massage Establishment Permit: \$375.00

B. Massage Sole Proprietor Permit \$275.00

C. Appeals:

a. Appeal to Board of Fire and Police Commissioners \$500.00

b. Appeal to City Council \$750.00

Declined Check Payment Fee - If a check payment is returned by the banking institution for insufficient funds, the following fees will be assessed:

The first occurrence not to exceed \$25.00

The second and any subsequent occurrence not to exceed \$35.00

Commented [KV1]: Lori Pedersen requested this be removed

Deleted: THIS IS STILL UNDERDEVELOPMENT
WITH CITY ATTORNEY'S OFFICE¶

#### POLICE GENERAL FEES.

- The charges for the use of duplicating or copying machines, certification of records or providing services shall by as follows:
- a. Police Reports \$ 0.20 per page
- b. Police Reports retrieved from microfiche \$0.20 per page
- c. Traffic Collision Reports \$25.00 each
- d. Police Clearance Letters (Criminal History Requests) \$10.00 each (Without arrests)
- e. Police Clearance Letters (Criminal History Requests) \$25.00 each (With arrests)

f. Fingerprint Cards/LiveScan Service Rolling Fees

Non-profit \$15.00 each
All Others \$35.00 each
Additional ink card \$15.00 each
Additional rolls may be subject to fees above

g. Towed Vehicle Release \$175.00 each (Other than CVC 14601 or CVC 12500)

h. Towed Vehicle Release \$250.00 each

\*(Pursuant to 14601 CVC or 12500 CVC)

\*Pursuant to state requirements, \$75.00 of the release fee to be deposited to a separate account for the continuation of the program to apprehend unlicensed drivers.

- 2. The charges for photographic images, recordings, and other electronic files shall be as follows:
- a. Photographic images, recordings, and other electronic files provided on portable media at \$25 per portable media.
- Declined Check Payment Fee If a check payment is returned by the banking institution for insufficient funds, the following fees will be assessed:

The first occurrence not to exceed \$25.00

The second and any subsequent occurrence not to exceed \$35.00

On-line credit card processing fee \$3.50 per transaction

#### Deleted: ¶

Deleted: The City of Santa Barbara

**Deleted:** is required to provide documents, fingerprints and photographs to the public.¶

Formatted: Numbered + Level: 1 + Numbering Style: 1, 2, 3, ... + Start at: 1 + Alignment: Left + Aligned at: 0.5" + Indent at: 0.75"

**Formatted:** Numbered + Level: 1 + Numbering Style: 1, 2, 3, ... + Start at: 1 + Alignment: Left + Aligned at: 0.5" + Indent at: 0.75"

**Formatted:** Numbered + Level: 1 + Numbering Style: 1, 2, 3, ... + Start at: 1 + Alignment: Left + Aligned at: 0.5" + Indent at: 0.75"

# **DOWNTOWN PARKING FEES**

For all Downtown lots and streets except as noted:

		<u>Fee</u>		
1.	First 75 minutes once per calendar day per vehicle	Subsidized		
2.	After first 75 minutes, for each following hour or any portion thereof	Up to \$3,		Deleted: .00
3.	Maximum charge for parking in any Downtown Parking lot for one 24-hour period	\$33,		Deleted: .00
4.	Failure to surrender entrance ticket upon exiting	\$33 / Occurrence plus applicable service charge and applicable hourly parking fees		
5.	Service charge – Request for late payment of parking fees made at lot exit	\$5 <u></u> request		Deleted: per
6.	Failure to pay fees will result in the billing of a flat fee of \$33 plus service charge	\$33, plus service charge		Deleted: .00
7.	Monthly Parking in City Downtown Parking Lots 2, 3, 4, 5, 6 (Granada Garage), 7 (Library Garage), 8, 9 (Lobero Garage), 11, 12, and 13 (Depot Lot)	\$165 / month		Deleted: Nos.
8.	Monthly Parking in Lot 9 (Lobero Garage) Private Basement Level	\$180 / month		
9.	Monthly Parking in City Downtown Parking Lot 10	\$ <u>70</u> / month	<	Deleted: No.
11.	Restricted Monthly Parking in City Downtown Parking Lot 2	\$95 / month		Deleted: 10[1]
12.	Collection Surcharge for all charges unpaid after the second billing and upon assignment to a collection agency	45% of charge		<b>Deleted:</b> No.
13.	Refuse enclosure rental	\$65 ∤ month		Deleted: \$40
14.	Refuse enclosure cleaning fee	\$200 / incident		
15.	Multi-day construction staging, per space occupied or reserved 24/7	\$30 /day/space		
16.	Returned check charge	See Delinquent Check Payment Fee under Finance Administrative Fees.		
18.	Permit proximity card initiation fee	\$15		
19.	Pre-paid card initiation fee	\$15		
20.	Parking in City Carrillo Commuter Parking Lot	\$40 / month		Deleted: 21.
▼	<b>y</b>	<b>v</b>	-	Deleted: 21.  Deleted: Monthly Parking in City Cota Commuter Parking Lot
22.	Annual Residential and Visitor Parking Permit Fee	\$45,		\$70/month
				Deleted: .00

			_	
23.	Resident Temporary Guest Pass	\$5 <u>Levelicle per day</u>		Deleted: per
24.	Annual Hotel Guest Permit Fee	\$100 <u></u> set		<b>Deleted:</b> per
25.	Special Amtrak/Greyhound Passenger rate in City Depot Lot	\$10 / calendar day,		Deleted: per
26.	Flat rate Special Event entrance fee*	Minimum \$3_Maximum \$20_flat		Deleted: 24  Deleted: hours
27.	Valet parking event fee	\$100 / event		Deleted: .0/¶  Deleted: 5
28.	30-day limit for Depot Lot long term parking – vehicles subject to towing			
29.	Holiday Schedule of 11:00 a.m. – 6:00 p.m. for Presidents Day, <u>Martin Luther King, Jr. Day,</u> Memorial Day, 4th of July, Labor Day		-	
30.	Monthly Parking in City parking lot located at 217 Helena Street	\$115 / Month		
31.	Electric Vehicle Charging Station Fee	Up to \$5 / Hour		
32.	Parking in City Helena Lot	\$3 / Hour \$20 , maximum / day		Deleted: 2.00 Deleted: 15.00
33.	Bike Parking Facility Use Fee	\$22, Violation Fee Up to \$120 / Year		Deleted: per Deleted: .00
	<i>.</i>			(2.3.00
34.	Curb Painting Fee	\$250		
35.	Bicycle Parking Fob Replacement Fee	\$5 <mark>√ each</mark>		Deleted: .00
36.	Temporary Oversized Vehicle Resident or Visitor Parking Permit Fee	\$5, per day per vehicle		Deleted: .00
37.	Contractors Oversized Vehicle Parking Permit Fee – First vehicle associated with a business license	\$100 per calendar year: (July 1 – June 30) Prorated quarterly when purchased: July 1 – September 30: \$50 October 1 – December 31: \$37.50 January 1 – March 31: \$25 April 1 – June 30: \$12.50		
38.	Contractors Oversized Vehicle Parking Permit Fee – Additional vehicles associated with a business license	\$50 per calendar year: (July 1 – June 30) Prorated quarterly when purchased: July 1 – September 30: \$50 October 1 – December 31: \$37.50 January 1 – March 31: \$25 April 1 – June 30: \$12.50		
39.	Facility User Fee	\$ <u>200</u> \( \square\) Day		Deleted: 100
			J	

40.	24/7 Parking Permit	<u>Up to</u> \$250 / month		
41.	Late Fee – Monthly or Commuter Permit invoices not paid within 60 days of the due date	1.5% of balance due		
42.	Monthly fee for temporary outdoor business facilities in the State Street Promenade and the 400 and 1300 blocks of State Street as authorized under Ordinance Number, 6055	\$2 <u>/</u> square foot	_	Deleted: .00 Deleted: per
43.	Validation License Annual Fee	\$200		Deleted: o.
44.	Validation Annual Program Fee	\$300		
45.	Custom pre-paid card setup fee	\$40		
46.	Special Event Permit	Up to \$75 per event		
47.	Locals Weekender Permit	\$ <u>80</u> ∤ six months		Deleted: 100
48.	Discounted pre-paid card for persons with valid disabled parking placard or license plate	30% discount off face value Limit \$120 / month per customer		
49.	Special Event Parking Pass Initiation Fee	\$5,		Deleted: .00
50.	Parklet in the Public Right-of-Way Preliminary Application Fee	\$514,		Deleted: .00
51.	Parklet in the Public Right-of-Way License Application Fee (Initial Payment)	\$150,		Deleted: .00
52.	Parklet in the Public Right-of-Way License Application Fee (Post Design Review Fee)	\$2,350		Deleted: .00
53.	Annual license fee for parklets in the public right-of-way as authorized under Ordinance Number, 6134	\$24_/ square foot	_	Deleted: .00 Deleted: per
54.	Monthly Carrillo Legacy Permit Holder	\$40 / month		Deleted: 0.
55.	Monthly Cota Legacy Permit Holder	\$70 / month		
<u>56.</u>	Unauthorized Permit Parking Location	\$15 / incident		

Downtown Parking Lot charges are effective 24 hours a day. Charges are suspended on January 1st, Easter Sunday, the fourth Thursday in November (Thanksgiving) and December 25th (Christmas).

# **SHARED MOBILITY SERVICES FEES**

Municipal Code Chapter 10.53 establishes regulations and impound fees for operators of shared mobility service programs.

Municipal Code 10.53.040 Description Impound Fee Amount \$200

<sup>\*</sup>Special Event as determined by the Public Works Director or designee.

# Public Works Department, Engineering and Transportation Planning Fiscal Year 2026 (July 1, 2025 to June 30, 2026)

The increased fees and charges set forth in this Section of the Resolution pertaining to Public Works Department, Engineering and Transportation Planning shall become effective sixty (60) days after final adoption of the resolution approving such fees and charges,

The Santa Barbara Municipal Code § 22.60 <u>040</u> authorizes fees to be set by City Council resolution to establish fees for permits and inspections.

The Santa Barbara Municipal Code § 9.95.080 authorizes fees to be set by City Council resolution to establish application fees and annual license fees for the use of City sidewalks for outdoor dining purposes.

The Santa Barbara Municipal Code § 5.66.030 authorizes fees to be adjusted by City Council resolution for the use of City sidewalks or City modular news rack cabinets.

Payment shall precede services rendered. Refunds are not available once service/fee item is rendered.

\*=Deposit based fees shall be paid up front. Actual costs shall be charged at the hourly rates of all personnel involved (listed below) plus any outside costs.

Project Engineer - \$151/hour Real Property Agent - \$137/hour Public Works Inspector - \$135/hour Engineering Technician - \$116/hour Supervising Engineer - \$208/hour Principal Engineer - \$229/hour

#### **Public Improvement Plan Check Fees**

For plan check and review of construction plans, preparation of associated agreements, and work associated with processing securities, if required. Please note that if a project requires more than four submittals, the City may charge an hourly rate for the additional staff time beyond the third review.

Fee Item	Minimum Fee	CALCULATED FEES  Cost Increment In percentage (%) of Engineer's Estimate for each additional fee estimate or fraction thereof, to and including				Cost Increment In percentage (%) of Engineer's Estimate for each additiona estimate or fraction thereof,			
Public Improvement Plan C-	\$ <u>645</u>	or		1st	\$25,000				
1/C-3 Check Fee			15%						
		plus		Next	\$25,000				
			8%						
		plus		Next	\$50,000				
		-	3%						
		plus		In excess of	\$100,000				
		'	2%						
		plus		Additional per	\$159				
		l		hour beyond	· <del>-  </del>				
		third review							
Public Improvement Plan \$1,084 4									
Revision During Construction	hrs								
3	review)								

For projects less than \$25,000, the fee due is the greater of the minimum fee or the calculated fee. Payment shall precede services rendered, e.g. payable prior to plan check.

Deleted: 2024
Deleted: 2025
Deleted: .

Deleted: 2025

Deleted: 028

**Deleted:** Please note that as of Winter 2021 there is an emergency ordinance in place, temporarily suspending these license application fees. The temporary suspension is subject to further action.

Deleted: 614

Deleted: 151

**Deleted:** \$1,032

# **Public Improvement Inspection Fees**

Fee Item	Minimum Fee	CALCULATED FEES Cost Increment In percentage (%) of Engineer's Estimate for each additional fee estimation or fraction thereof, to and including				
Inspection of Public Improvements w/ C-1/C-3 drawings	\$ <u>645</u>	or	3.5%	1st	\$25,000	
		plus	10%	Next	\$25,000	
		plus	3%	Next	\$50,000	
		plus	2%	In excess of	\$100,000	

Payment shall precede services rendered, e.g. payable prior to permit issuance.

# **General Inspection Fees**

Fee Item	Unit	Permit Fee	
Application/Review Fee, applicable to all application types shown below	each	<u>\$102</u> ,	Deleted: \$97
Sidewalk, <10 LF	up to 10 LF	\$111,	Deleted: \$106
10 LF to 30 LF	10 to 30 LF	<u>\$225</u>	Deleted: \$214
> 30 LF	over 30 LF	<u>\$336</u> .	Deleted: \$320
Driveway Apron	each	<u>\$470</u> ,	Deleted: \$448
Replace Access Ramp	each	<u>\$444</u>	Deleted: \$423
New/Upgrade Access Ramp	each	<u>\$1,257</u> ,	<b>Deleted:</b> \$1,197
Street Light	per project	<u>\$987</u> .	Deleted: \$940
New Electrical Service (if required)		See Building Fees	
Tree (Public Works coordination)	per site	\$497	Deleted: \$473
Curb & Gutter, < 10 LF	up to 10 LF	<u>\$111</u> ,	Deleted: \$106
10 LF to 30 LF	10 to 30 LF	<u>\$225</u> ,	Deleted: \$214
> 30 LF	over 30 LF	\$336	Deleted: \$320
Excavation/Utility Repair	each	\$44 <u>4</u> .	Deleted: \$423
e.g. Street Excavation for Sewer Main Wye			
e.g. Street Excavation for Water Service			
Minor Excavation/Utility Repair	each	\$225	Deleted: \$214
e.g. Bore Pit for Sewer Lateral Repair			
Street Potholing	per five potholes	\$109	Deleted: \$104
e.g. for locating utilities			
Utility Trench, < 30 LF	up to 30 LF	\$336	Deleted: \$320
30 LF to 60 LF	30 to 60 LF	\$444	Deleted: \$423
Each additional 60 LF	per 60 LF	<u>\$111</u> ,	Deleted: \$106

Deleted: 614

e.g. new water service installation		1	
e.g. new electrical, telephone, cable service			
e.g. open trench sewer lateral replacement			
Boring Under Sidewalk	each	<u>\$225</u> ,	Deleted: \$214
Curb Outlet Drain PVC Pipe	each	<u>\$336</u> ,	Deleted: \$320
Curb Outlet Drain Cast Iron Box with Curb Work	each	<u>\$336</u> ,	Deleted: \$320
Curb Outlet Drain Steel Plate	each	<u>\$444</u> ,	Deleted: \$423
Boring for soil samples, Outside Street/Sidewalk	each	<u>\$225</u> ,	Deleted: \$214
Boring for soil samples, Inside Street/Sidewalk	each	<u>\$554</u> ,	Deleted: \$528
Groundwater monitoring/extraction well install, Outside Street/Sidewalk	each	<u>\$336</u> ,	Deleted: \$320
Groundwater monitoring/extraction well install, Inside Street/Sidewalk	each	<u>\$839</u> .	Deleted: \$799
Groundwater monitoring/extraction well abandon, Outside Street/Sidewalk	each	<u>\$554</u> .	Deleted: \$528
Groundwater monitoring/extraction well abandon, Inside Street/Sidewalk	each	<u>\$1,335</u> ,	Deleted: \$1,271
Water well installation/abandonment, Engineering review and Public Works Inspection only	per site	\$1,216 initial deposit*	<b>Deleted:</b> \$1,158
Overtime inspection (4:30 pm – 7:30 am, Saturday/Sunday)	per hour	<u>\$200</u>	Deleted: \$190

### Street Permits

Traffic Control	Unit	Permit Fee	
Temporary traffic control review and inspection			
		See table below	
Staging for construction in the public right-of-way per 90-day period	each	<u>\$1,787</u>	Deleted: \$1,702
Staging is generally for frontage improvements and does not include lane/direction closures			
Overhead pedestrian protection/scaffolding per 90-day period			
Typical Application Review	each	\$102	Deleted: \$97
Site Specific Plan Review	each	<u>\$270</u> ,	Deleted: \$257
Time Extension and Reissuance	each	\$102,	Deleted: \$97
Inspection	per permit	<u>\$780</u>	Deleted: \$743
Transportation Permit Review and Inspection	Unit	Permit Fee	
On-street parking restriction waiver (20-foot space)	per permit	<u>\$26</u> ,	Deleted: \$25
Each additional space	per additional space	<u>\$15</u> ,	Deleted: \$14
Trash bin (up to 4-yd bin/storage container)	per permit	\$83.	Deleted: \$79
Trash roll offs (12-, 22-, 40 yard)	per permit	\$83,	Deleted: \$79
Storage Pods/Shipping Containers	per permit	\$83.	Deleted: \$79
Wide/Long/Heavy Load Permit – one way	each	\$16	
Wide/Long/Heavy Load Permit – Annual permit	each	\$90	

Over-weight (>20,000 pounds per axle or >34,000 pounds for tandem axles, CVC 35550-35551) and vehicle haul routes (SBMC 10.36.040, CVC 35795(b)(1))	per permit	\$394	Deleted: \$375
Plus Inspection	per 100 trips	\$201	Deleted: \$191
Extensions and Corrections	Unit	Permit Fee	
90-day extension of work after 90 days & within 1 year of permit issuance	each	\$4 <u>39</u> ,	Deleted: \$418
90-day extension of work before 90 days of finaled permit	each	<u>\$213</u> ,	Deleted: \$203
Failure to resolve a correction notice by deadline set by inspector	each	<u>\$426</u> ,	Deleted: \$406
Correction notice without a permit	each	<u>\$426</u> ,	Deleted: \$406
Work done without a permit (SBMC 22.60.028)	each	Total fee x 2	
Emergency work done without a permit after 3 days	each	Total fee x 2	
Missed, not ready, or rescheduled inspection	each	\$225	Deleted: \$214

Temporary Traffic Control Type Fees
Typical Application (TA) per CA MUTCD
Drawing Number per CA Joint Utility Traffic Control Manual (CJUTCM)

		olume/Classifications		_	
Low Impact Traffic Control per MUTCD (TA) and CJUTCM (D)	Low Volume Road "Local"	Medium Volume Road "Collector"	High Volume Road "Arterial"		
TA-1, TA-3, TA-4, TA-6, TA-16, TA- 17, TA-28, TA-29	Each application/review fee: \$51, Inspection: \$23 \( \price day \)	Each application/review fee: \$51, Inspection: \$45 \( \)day	Each application/review fee: \$51, Inspection: \$166,/day		Deleted: \$49 Deleted: \$49
D-1, D-2, D-3, D-10, D-18, D-25, D-26, D-45, D-46, D-47					Deleted: \$49 Deleted: \$22 Deleted: \$43
Medium Impact Traffic Control per MUTCD (TA) and CJUTCM (D)	Low Volume Road	Medium Volume Road	High Volume Road		Deleted: \$158
TA-7, TA-14, TA-15, TA-18, TA-21, TA- 22, TA-23, TA- 26, TA-30, TA-35	Each application/review fee: \$51, Inspection: \$23,/day	Each application/review fee: \$201, Inspection: \$45 \( \)day	Each application/review fee: \$527, Inspection: \$166,/day		Deleted: \$49 Deleted: \$191
D-5, D-7, D-8, D-9, D-12, D-13, D-14, D-15, D-16, D-19, D-21, D-23, D-24, D-27, D-29, D-30,					Deleted: \$502 Deleted: \$22 Deleted: \$43 Deleted: \$158
D-31 High Impact Traffic Control per MUTCD (TA) and CJUTCM (D)	Low Volume Road	Medium Volume Road	High Volume Road <u>Site Specific</u> <u>Plan/Detour</u> <u>Review</u>		
TA-8, TA-9, TA-10, TA-11, TA-12, TA- 13, TA-19, TA-20,	Each application/review fee: \$201,	Each application/review fee: \$527,	Each application/review fee: \$632.50		Deleted: \$191
TA-24, A-25, TA-27, TA-33 D-4, D-6, D-11, D- 17, D-20, D-22, D- 28, D-32, D-33, D- 34, D-35, D-36, D- 37, D-38, D-39, D- 40, D-41, D-42, D- 43, D-44, D-48	Inspection: \$23 /day	Inspection: <u>\$45</u> √day	Inspection: \$135/day		Deleted: \$502 Deleted: 1896 Deleted: \$22 Deleted: \$43 Deleted: 277

Road functional classification per the Caltrans maps for Santa Barbara. See maps 10U22 (Airport), 23 & 24 (Downtown), 33 (Mesa), 34 (Waterfront) dated 3/2/2009. <a href="http://www.dot.ca.gov/hq/tsip/hseb/crs\_maps/">http://www.dot.ca.gov/hq/tsip/hseb/crs\_maps/</a>

Inspection is for the duration of the permit.

#### Public Utility Permit Fees

Annual Maintenance Permit	Unit	Permit Fee	
Franchise Utility	per year	\$4,424	Deleted: \$4213
Blanket permit for repair of existing utility lines and services. Only traffic control allowed is shoulder closure, lane shift, or parking restriction. Travel direction/street closure requires separate permit. No new construction or line replacements under blanket.  Fee is for review, inspection, and			
administration of utility work.			
New Facility Construction	Unit	Permit Fee	
Application/Review Fee, applicable to all application types shown below	each	<u>\$102</u>	Deleted: \$97
Utility Trench, < 30 LF	up to 30 LF	\$336,	Deleted: \$320
30 LF to 60 LF	30 to 60 LF	\$444	Deleted: \$423
Each additional 60 LF	per 60 LF	\$111,	Deleted: ¶ \$106
Excavation/Utility Repair	each	<u>\$444</u>	Deleted: \$423
e.g. New Vault			
Minor Excavation/Utility Repair	each	\$225,	Deleted: \$214
e.g. Bore Pit			
Street Potholing, e.g. for locating utilities	per five potholes	\$218,	Deleted: \$208
Small Cell Facility Application*	up to 5 sites	<u>\$608</u> ,	Deleted: \$579
Each additional site beyond 5	each	<u>\$122</u> ,	Deleted: \$116
Small Cell Facility New Pole Application*	each	<u>\$1,216</u>	Deleted: \$1,158
Annual Rent for Attaching to City Street Light**	each light	\$ <u>299</u>	Deleted: 293
Appeal to City Council of a Small Cell Facility Application	each	\$888,	Deleted: \$846

#### **Outdoor Dining Permit Fees**

Outdoor dining licensees shall pay an annual license fee for the renewed use of the public sidewalk for an additional year. The annual license fee shall be as shown below and shall be charged on the basis of the City's fiscal year (July 1st - June 30th). Cash security may be required per SBMC 9.95 for restoration of sidewalk and an estimate may be determined and prepared by City Engineer. Cash will be returned to the license holder in the event of license termination or when restoration of the sidewalk is adequately completed. If the sidewalk is not adequately restored, the City will use the cash to complete the work.

These fees are for staff cost recovery of processing sidewalk dining application only and does not address State Street outdoor business expansion or parklets.

Application and Inspection Fees (review and inspect w/o construction)	Unit	Permit Fee
Application fee, 1- 4 chairs	each	<u>\$608</u>

**Deleted:** proposed to be reinstated effective July 1, 2022. The fee is  $\dots$ 

Deleted: \$579

Additional fees listed elsewhere include: temporary traffic control and penalties.

\*Application fees are for review of sites by Engineering and Planning only. Additional fees for trenching or other inspections may apply.

<sup>\*\*</sup>This fee is set to raise by 2% annually and is generally included in the respective license agreements.

Application fee, 5+ chairs	each	<u>\$1,216,</u>
Amendment to ODLA (change to furniture, etc.)	each	25% of application fee
ODLA Assignment/Ownership change	each	50% of application fee
Barrier Footing Inspection	per site	<u>\$305</u> ,
Annual License Fees (prorated monthly after August 1 <sup>st</sup> )	Unit	Permit Fee
ODLA Annual Renewal Fee*	per year	<u>\$305</u> ,
·		

\*Renewal Fees are due August 1,

#### News Racks Permit Fees

News Racks Permits	Unit	Permit Fee
Annual fee for news racks (not in City owned cabinets)	per box	\$ <u>,17.35</u>
Annual fee for news racks (in City owned cabinets)	per box	\$ <u>24.04</u>
Application fee for a new news rack location	each	\$ <u>319.80</u>
Impoundment of Abandoned or News Racks otherwise in Violation of SBMC (for removal and sidewalk repair as necessary) – Must Pay Prior to Recovery	per site or	\$ <u>245.81</u>
	per hour	\$ <u>97.84</u>

The annual news rack fees may be adjusted annually for inflation by the percentage change in the Consumer Price Index (CPI) for Urban Consumer of the Los Angeles, Riverside, Orange County, as published by the Bureau of Labor Statistics. The CPI increased 3.2% from November 2023 to November 2024, so fees have been raised accordingly.

### Real Property and Land Management Fees

The below permit fees are one time application, review, document preparation, and processing fees. None of the below fees include consideration for the value of any land or professional services (e.g. appraisal). That fee determination is made after initial application. Typical types that may have consideration or professional services include: Major Encroachment Agreements, Use of City Land, and Sale and Relinquishment of Excess Public Land.

Minor Encroachment Type Permits (SBMC 10.55)	Unit	Permit Fee
Minor Encroachment permit (Recorded)	each	\$3,237
Encroachment permit for private/non-City standard elements in public right of way (Non-recorded)	each	<u>\$645</u> ,
Major Encroachment Agreements (requires Council Agenda Report)	Unit	Permit Fee
Major encroachment agreement – beyond terms/conditions of SBMC 10.55	each	<u>\$4,631</u> , initial deposit*

**Deleted:** \$1,158

Deleted: \$290

Deleted: \$290

**Deleted:** License holders may request a deferral of this fee to later in the fiscal year as approved by a Public Works manager

Deleted: 16.81

Deleted: 23.29

Deleted: 309.88

Deleted: 238.19

**Deleted:** 94.81

Deleted: 3.4

Deleted: December

Deleted: 2022

Deleted: December

Deleted: 2023

**Deleted:** \$3,083 **Deleted:** \$614

**Deleted:** \$4,631

Conceptual Council Review (partial payment for above)	each	\$3,039,	D	<b>Deleted:</b> \$2,894
Use of City Land	Unit	Permit Fee		
Lease for non-public purpose	each	\$3,647 initial deposit*		<b>Deleted:</b> \$3,473
Easement for non-public purpose	each	\$7,144,		Deleted: \$6,804
City Licenses or Easements (independent of Maps)	Unit	Permit Fee		
License or easement for public facilities on private property	each	\$3,627,	(D	Deleted: \$3,454
Railroad (UPRR) Crossing Agreements or Other	per hour	\$6,077,initial deposit*		<b>Deleted:</b> \$5,788
Vacation of Easements and Right-of-Way	Unit	Permit Fee		
Summary vacation of public easement/ROW w/o City Survey	each	\$6,077 initial deposit*		<b>Deleted:</b> \$5,788
Vacation of public easement/ROW w/o City Survey	each	\$12,155 initial deposit*		<b>Deleted:</b> \$11,576
Sale and relinquishment of excess public land	each	\$24,311 initial deposit*		<b>Deleted:</b> \$23,153
Conceptual Council Review	each	\$3,039,		<b>Deleted:</b> \$2,894

### Subdivision Map Review Fees

Final or Parcel Maps (post tentative map approval)	Unit	Permit Fee	
Parcel or Final Map and associated agreements	each	\$6,868,	Deleted: \$6,541
Urban Lot Split Parcel Maps (Senate Bill 9)	Each	\$3,704,	Deleted: \$3,528
Certificates of Voluntary Mergers	Unit	Permit Fee	
Certificate of Voluntary Merger	each	\$3,869,	Deleted: \$3,685
each additional lot over 2 lots	each additional lot	<u>\$1,089</u> ,	Deleted: \$1,037
Add for Record of Survey, if required	each	<u>\$1,391</u> ,	Deleted: \$1,325
Lot Line Adjustments (post Planning Commission)	Unit	Permit Fee	
Lot Line Adjustment Agreement	each	\$3,869,	Deleted: \$3,685
each additional lot over 2 lots	each additional lot	<u>\$1,089</u> ,	<b>Deleted:</b> \$1,037
Add for Record of Survey, if required	each	<u>\$1,391</u> ,	<b>Deleted:</b> \$1,325
Certificate of Compliance	Unit	Permit Fee	
Certificate of Compliance	each	\$3,647	Deleted: \$3,473
Conditional Certificate of Compliance	each	\$3,473, initial deposit*	
Reversion to Acreage Maps	Unit	Permit Fee	Deleted: \$3,473

Parcel or Final Map	each	\$6,077 initial deposit*	. ,
Miscellaneous, Amendments and Corrections	Unit	Permit Fee	
Map Correction, Technical Review	each	\$2,070,	Deleted: \$1,971
Map Amendment, Material Change – Requires Discretionary Review and Approval	each	\$6,077, initial deposit*	<b>Deleted:</b> \$5,788
Recorded Agreements (independent of maps, LLA etc.)	Unit	Permit Fee	
Land Development Agreement, Notice of Completion (out of Public Improvement Plan process)	each	<u>\$2,166</u> ,	<b>Deleted:</b> \$2,063
Title Covenant Rescission	each	\$3,647 initial deposit*	
Covenant, Conditions, and Restrictions Review without Map	each	\$2,431, initial deposit*	
Addressing	Unit	Permit Fee	
Change, New, or Post Office Confirmation Address Letter	each letter	<u>\$102,</u>	Deleted: \$97
Annexation Buy-In Fee (per SBMC 4.04)	Unit	Permit Fee	
Annexation Buy-In Fee (paid prior to Map recording)	per dwelling unit	<u>\$7,020</u>	Deleted: \$6,686

# Water Application Fees

Fee Item	Unit	Permit Fee
Application Fee, applicable to all water and wastewater work orders (see separate schedule for those fees), for water charged twice at time of site visit and work order issuance	each	\$102 <sub>v</sub>
Water Rights Extraction Agreement	each	No charge

# **Building Permits, Engineering Review Fees**

Fee Item	Unit	Permit Fee	
Building Plan Review w/o a Public Works Permit Includes Design Review cases requiring Engineering			
Minor projects, 1 – 4 lots/units	each	<u>\$102</u> ,	Deleted: \$97
Minor projects (structures up to 5000 SF)	each	<u>\$102</u> ,	Deleted: \$97
Major projects, > 4 lots/units	each	<u>\$406</u> ,	Deleted: \$387
Major projects, > 5000 SF structures	each	<u>\$406</u> ,	Deleted: \$387
Building Plan Review with a Public Works Permit Includes Design Review cases requiring Engineering			
Minor projects, 1 – 4 lots/units	each	<u>\$406</u> ,	Deleted: \$387
Minor projects (structures up to 5000 SF)	each	<u>\$406</u> ,	Deleted: \$387

Deleted: \$97

Major projects, > 4 lots/units	each	<u>\$973</u> ,	Deleted: \$927
Major projects, > 5000 SF structures	each	<u>\$973</u> ,	Deleted: \$927
Natural Watercourse Permits			
Improvement/Modification Review	each	<u>\$1,335</u> ,	Deleted: \$1,271
e.g. minor realignment			
e.g. converting small watercourse to pipe			
Grading Review	each	<u>\$812,</u>	Deleted: \$773
e.g. private drain outlet to creek			
Public Works Inspection	each	<u>\$780,</u>	Deleted: \$743

# **Transportation Planning Review Fees**

Traffic Model Fees (project that may use 1% capacity of impacted intersections)	Unit	Permit Fee	
Staff Contract Management	per contract	<u>\$1,050</u> ,	<b>Deleted:</b> \$1,000
Design Review/Modification Plan Check Fees			
Small Projects (1/2 hour or less)	each	<u>\$90</u> ,	Deleted: \$86
Medium Projects (1/2 hour to 4 hours)	each	<u>\$264</u> ,	Deleted: \$251
Major Projects (4 hours or more)	each	<u>\$702</u> ,	Deleted: \$669
Building Plan Review Check Fees	Unit	Permit Fee	
Small Projects (1/2 hour or less)	each	\$90,	Deleted: \$86
Medium Projects (1/2 hour to 4 hours)	each	<u>\$264</u> ,	Deleted: \$251
Major Projects (4 hours or more)	each	<u>\$702</u> ,	Deleted: \$669
Supplemental Review Fee (charged for each review after second review)	each	1/4 of current plan check fee	
Parking Design Plan Check Fees	Unit	Permit Fee	
Parking Design Waiver (SBMC 28.90.045.1)			
Small Project	each	\$90,	Deleted: \$86
Medium Project	each	<u>\$348</u> ,	Deleted: \$331
Major Project	each	<u>\$702</u> ,	Deleted: \$669
Off-site Parking Agreement (SBMC 28.90.001.18)	each	<u>\$673</u> ,	Deleted: \$641
Parking Modification Demand Analysis (SBMC 28.90.100)	each	<u>\$1,224</u> ,	<b>Deleted:</b> \$1,166
Traffic Plan Check Fees	Unit	Permit Fee	
Traffic Trip Generation Analysis	Each	<u>\$702</u> ,	Deleted: ¶ \$669
Traffic Trip Generation Analysis review	each	\$877,	Deleted: \$835
Traffic AMP Benchmark Update – per SFR unit	per unit	<u>\$91</u> ,	Deleted: \$87
Traffic AMP Benchmark Update – per MFR unit	per unit	<u>\$48</u> ,	Deleted: \$46

Traffic AMP Benchmark Update – per 1000 SF non- residential	per 1000 SF	\$204,	Deleted: \$194
Transportation Miscellaneous Review Hourly Rate to review projects outside of process (e.g., Review for a Parking Design Waiver, Site Access and Onsite Circulation, Pre-cases)	per hour	\$174 Deposit Based	Deleted: \$166

AMP=Adaptive Management Program SFR=Single Family Residence MFR=Multi Family Residence

Associated Transportation Planner - \$174,hour

**Deleted:** \$166/

# Public Works Engineering Pre-case Fees

	Unit	Permit	
General review and consultation with written report	per hour	See below	
C-1 and C-3 drawing research (electronic copy provided)	per hour	See below	
Project Engineer	per hour	\$1 <u>59</u>	Deleted: \$151
Real Property Agent	per hour	<u>\$144</u> ,	Deleted: \$137
Public Works Inspector		N/A	
Engineering Technician	per hour	<u>\$122</u> ,	Deleted: \$116
Supervising Engineer	per hour	<u>\$218</u> ,	Deleted: \$208
Principal Engineer	per hour	<u>\$240</u> ,	Deleted: \$229

# **Technology Fee**

Technology Fee	Unit	Permit
Fee covers maintenance and upgrades of software for the permit tracking and mapping system. Applies to all Public Works Permit fees except for Water and Sewer Capacity Charges, Sewer Connection Replacement by City Work Order, Sewer Lateral Connection Rehabilitation, Wide/Long/Heavy Load Permit, and Newsrack Permits assessed under a Public Works case. Building & Safety charges a similar technology fee on BLD cases.	Percentage	8% of total permit fee

<sup>\*=</sup>Deposit based fees shall be paid up front. Actual costs shall be charged at the hourly rates of all personnel involved (listed below) plus any outside costs.

#### **SEWER RATES AND FEES**

Title 14 of the Santa Barbara Municipal Code authorizes the City Council to set water and sewer service charges;

Section 14.40.010 of the Santa Barbara Municipal Code authorizes the establishment by resolution of sewer service charges; and

Title 16 of the Santa Barbara Municipal Code authorizes the City Council to control and regulate discharges into the sewer system and to establish quantity standards, fees, and controls for dischargers.

#### **I. Definitions**

Wherever used in this resolution, the following words shall have the meanings set forth beside them:

- A. "Composite sample." Two or more aliquot samples taken from the same waste stream over a period longer than fifteen (15) minutes.
- B. "Director." The Director of the City Public Works Department or his or her designated representative.
- C. "Hcf." 100 cubic feet.
- D. "Sewer" or "City sewer system." Any and all artificial conduits owned and operated by the City or any other public agency that are tributary to any wastewater treatment facility operated by the City.
- E. "Person." Any individual, partnership, co-partnership, firm, company, association, corporation, joint stock company, trust, estate, government entity, or any other legal entity, or their legal representatives, agents, or assigns. This definition includes all Federal, State, and Local government entities.
- F. "Waste." Sewage and any and all other waste substances, liquid, solid, gaseous, or radioactive, associated with human habitation, or of human or animal origin, or from any producing, manufacturing, or processing operation of whatevernature.
- G. "Wastewater." Waste or water, treated or untreated, which is discharged into or permitted to enter asewer.
- H. "Connection" or "Wye." The fitting or element of the sewer lateral that conveys the private sewage to the publicly maintained sewer.

## **II. Sewer Service Rates**

The following monthly rates and charges shall apply to use of sewers by the following categories of customers:

#### A. Residential Service Charges

1. Applicable to all accounts serving one detached dwelling unit:

## i. Fixed charge:

	Effective	Effective	Effective	Effective
	July 2, 2024	July 1, 2025	July 1, 2026	July 1, 2027
Fixed Charge	\$29.90	\$32.74	\$35.85	\$39.26

ii. Plus, charges based on the quantity of water consumed, up to the account cap:

	Effective	Effective	Effective	Effective
	July 2, 2024	July 1, 2025	July 1, 2026	July 1, 2027
Up to Cap	\$4.53/HCF	\$4.96/HCF	\$5.43/HCF	\$5.95/HCF
	No	No	No	No
Over Cap	additional	additional	additional	additional
	charge	charge	charge	charge
Cap	8 HCF	8 HCF	8 HCF	8 HCF

2. Applicable to all accounts serving two to four dwelling units, Accessory Dwelling Units served by their own City water meter, and all accounts serving a dwelling unit attached to no more than three additional dwelling units:

i. Fixed charge per dwelling unit on account:

	Effective	Effective	Effective	Effective
	July 2, 2024	July 1, 2025	July 1, 2026	July 1, 2027
Fixed Charge (per Dwelling Unit)	\$29.90	\$32.74	\$35.85	\$39.26

ii. Plus, charge based on the quantity of water consumed:

	Effective	Effective	Effective	Effective
	July 2, 2024	July 1, 2025	July 1, 2026	July 1, 2027
Volumetric Charge	\$4.53/HCF	\$4.96/HCF	\$5.43/HCF	\$5.95/HCF

3. Applicable to all accounts serving five or more dwelling units, and to accounts serving a dwelling unit attached to four or more additional dwelling units.

i. Fixed charge per dwelling unit on account:

	Effective	Effective	Effective	Effective
	July 2, 2024	July 1, 2025	July 1, 2026	July 1, 2027
Fixed Charge (per Dwelling Unit)	\$29.90	\$32.74	\$35.85	\$39.26

ii. Plus, charge based on the quantity of water consumed:

	Effective	Effective	Effective	Effective
	July 2, 2024	July 1, 2025	July 1, 2026	July 1, 2027
Volumetric Charge	\$4.53/HCF	\$4.96/HCF	\$5.43/HCF	\$5.95/HCF

- 4. A residential account serving a single detached dwelling unit that does not receive City water service shall be charged the maximum rate for the appropriate category, regardless of the quantity of water used, except to the extent that water usage for the account is reported to the City on a monthly basis by the water service provider in a manner prescribed by the City.
- 5. For residential properties that are City sewer customers but are not City water customers, and whose water service provider does not provide the City with monthly water usage data in a manner prescribed by the City, and who are classified as multi-unit residential because of the construction of additional dwelling units or accessory dwelling units that are not a part of the primary dwelling, the bill shall be calculated by multiplying the maximum bill for the single family residential class times the number of dwelling units on the property.

## B. Commercial Class

Applicable to all light commercial uses, including, but not limited to, office/professional buildings, banks, institutional and public buildings, schools, colleges, day cares, churches, retail and department stores, utilities/water companies, light manufacturing, auto sales/repair/storage, car washes, warehouses, packing plants, parks, recreation, golf courses, auditorium/stadiums, clubs/lodge halls, parking lots, nurseries and greenhouses, rest homes, common areas of condominium projects, community apartment projects, and mobile home parks; mixed use (commercial and residential) projects; industrial condos, hotels; bed and breakfasts; service stations; miscellaneous industrial uses; construction-related activities; lumber yards/mills; heavy industry; mineral processing; self-service laundry; hospitals; tasting rooms that do not manufacture alcoholic beverages onsite; shopping centers, both regional and neighborhood, and self-service laundry facilities located within multi-family housing complexes provided that the discharge characteristics are limited to wastes typical of other uses in this class, the greater of:

# 1. Quantity of water consumed:

,	Effective	Effective	Effective	Effective
	July 2, 2024	July 1, 2025	July 1, 2026	July 1, 2027
\$/HCF	\$6.56	\$7.18	\$7.86	\$8.61

Or

# 2. Charge based on water meter size:

Water Meter Size	Effective July 2, 2024	Effective July 1, 2025	Effective July 1, 2026	Effective July 1, 2027
5/8"	\$53.28	\$58.34	\$63.88	\$69.95
3/4"	\$79.92	\$87.51	\$95.82	\$104.92
1"	\$93.24	\$102.10	\$111.79	\$122.41
1 ½"	\$133.20	\$145.85	\$159.70	\$174.87
2"	\$213.12	\$233.36	\$255.52	\$279.79
3"	\$399.60	\$437.55	\$479.10	\$524.61
4"	\$666.00	\$729.25	\$798.50	\$874.36
6"	\$1,332.00	\$1,458.50	\$1,597.00	\$1,748.72
8"	\$2,131.20	\$2,333.60	\$2,555.20	\$2,797.94
10"	\$3,063.60	\$3,354.55	\$3,673.10	\$4,022.04

# C. High Strength and Industrial Class

Applicable to all high strength commercial or industrial uses, including, but not limited to, food processing establishments, including <u>coffee shops</u>; bakeries; donut shops; butchers; restaurants (including fast food restaurants); delicatessens; hotels/motels with restaurants; industrial launderers; supermarkets/grocery stores; seafood processors; dairy processors; and alcoholic beverage producers, including breweries, wineries, and distilleries. Also applicable to mortuaries, cemeteries, and mausoleums; and other commercial establishments with waste characteristics similar to those included above. The greater of:

1. Quantity of water consumed:

	Effective	Effective	Effective	Effective
	July 2, 2024	July 1, 2025	July 1, 2026	July 1, 2027
\$/HCF	\$7.23	\$7.92	\$8.67	\$9.49

Or

2. Charge based on water meter size:

Water Meter Size	Effective July 2, 2024	Effective July 1, 2025	Effective July 1, 2026	Effective July 1, 2027
5/8"	\$66.31	\$72.61	\$79.51	\$87.06
3/4"	\$99.47	\$108.92	\$119.27	\$130.59
1"	\$116.04	\$127.07	\$139.14	\$152.36
1 ½"	\$165.78	\$181.53	\$198.78	\$217.65
2"	\$265.24	\$290.44	\$318.04	\$348.24
3"	\$497.33	\$544.58	\$596.33	\$652.95
4"	\$828.88	\$907.63	\$993.88	\$1,088.25
6"	\$1,657.75	\$1,815.25	\$1,987.75	\$2,176.50
8"	\$2,652.40	\$2,904.40	\$3,180.40	\$3,482.40
10"	\$3,812.83	\$4,175.08	\$4,571.83	\$5,005.95

- D. The quantity of "water consumed" refers to the quantity of metered water service, other than through irrigation meters, provided monthly to a parcel having one or more connections to the City sewersystem.
  - Where the quantity of wastewater which enters the sewer connection(s) to a
    particular parcel is substantially less than the quantity of metered service to the
    parcel, a sewer service customer shall be charged only for the quantity of
    wastewater discharged to the sewer connections to the customer's property,
    provided the customer demonstrates annually to the satisfaction of the Director

the amount of wastewater actually discharged monthly and annually from the property to the City sewer system.

2. Where the quantity of wastewater which enters the sewer connection(s) toa particular parcel is substantially more than the quantity of metered water service to the parcel, the sewer service customer shall be charged for the quantity of wastewater actually discharged to the sewer connections to the customer's property. The customer shall demonstrate monthly to the satisfaction of the Director the amount of wastewater actually discharged monthly and annually from the property to the City sewersystem.

The above sewer charges shall be billed (i) effective the date of the sewer connection or (ii) as otherwise provided by written agreement of the customer and the Director.

E. Wastewater <u>High</u> Strength Surcharges(\$/LB)

If the City's Water Resources Laboratory determines that a customer has exceeded the high strength discharge limit for Biochemical Oxygen (BOD), Total Suspended Solids (TSS), or Ammonia, a surcharge will be assessed for each constituent in excess of its relative limit

	Effective July 2, 2024	Effective July 1, 2025	Effective July 1, 2026	Effective July 1, 2027
BOD (>750 mg/l)	\$0.30	\$0.33	\$0.36	\$0.39
TSS (>850 mg/l)	\$0.58	\$0.64	\$0.70	\$0.77
Ammonia (>90 mg/l)	\$1.37	\$1.50	\$1.64	\$1.80

F. An account holder may request a change to their customer classification by filing a written request with the Public Works Director. The request must identify the requested classification and contain a detailed statement supporting the change based on water use patterns, wastewater strength characteristics, or other sewer service characteristics. The Director will document a decision on the request in writing. Any change in classification approved by the Director will go in effect upon commencement of the next complete billing cycle. The decision of the Director is final and not subject to appeal. The Director may delegate the authority under this provision.

In the case an account classified as multi-unit residential (section II.A.2 or II.A.3) is approved to be reclassified to a single family residential account (section II.A.1), the fixed charge shall be equal to the fixed charge stated in II.A.1.i times the number of dwelling units on the account. The account cap shall be equal to the volume specified in II.A.1.ii multiplied by the number of dwelling units on the account.

#### **III. Industrial Waste Pretreatment Program Charges**

Every Person required to obtain a permit under Title 16 of the Santa Barbara Municipal Code shall be required to pay fees and charges as set forth below:

A. For each permit application submitted, a permit application fee is applicable. The fee includes application processing, site visit, verification of submitted information, permit processing, reports, and invoicing.

1. \$200.55 perpermit.

 \$124.95 additional fee will apply in the event of an incomplete application or resubmittal, a permit modification request, or if review from multiple departments is necessary.

B. Tier III – Groundwater Dischargers (in addition to permit application fee):

1. \$301.35 annual permitfee.

2. \$200.55 per resample.

C. Tier II – Non-Significant Industrial Users (in addition to permit application fee):

1. \$301.35 annual permitfee.

2. \$200.55 per resample.

D. Tier I - Significant Industrial Users (in addition to permit application fee):

1. \$2,<u>179.80</u>, annual permitfee.

2. \$200.55 per resample.

Deleted: 191

Deleted: 19

Deleted: 287 Deleted: 191

Deleted: 287

Deleted: 191

Deleted: 076

Deleted: 191

#### **IV. Sewer Service Connections**

- A. The City has three methods for the installation or replacement of sewer\_lateral connections. The three options are outlined below.
  - 1. Option 1: Standard Sewer Connection Installation/Replacement. This option and associated charges are only for the replacement of the lateral connection by the City contractor after the property owner's appropriately licensed/permitted contractor has excavated at the location of connection to the City main. The following charges cover the cost of the City's contractor to make the replacement of the fitting from the private lateral to the City sewer system and shall apply for each connection of a sewer lateral to the City sewer system, and shall be in addition to any applicable capacity charges:

Sewer Lateral Diameter	Sewer Main Diameter	Fee
	6" or 8"	\$1,100
4" or 6"	10" or greater	\$1,000
	6" or 8" (rehab)	\$1,000

Applicants for such connections shall coordinate with City staff in advance of the appointed installation time to determine required site preparations. If City staff determines that such preparation is not complete at the scheduled start time, a rescheduling fee of \$500 will be charged and the connection will be rescheduled upon payment of such fee.

2. Option 2: Complete Sewer Connection Installation/Replacement. This option and associated charges cover the complete cost of the new <u>lateral</u> connection installation or replacement, including all permits, coordination and project management, locating, excavation (up to 8 feet deep), and inspection services. The following charges shall be in addition to any applicable capacity charges:

Sewer Lateral Diameter	Sewer Main Diameter	Fee
	6" or 8"	\$8,500
4" or 6"	10" or greater	\$8,500
	6" or 8" (rehab)	\$8,500

For connections deeper than 8 feet deep, an additional \$3,000\_per four feet of depth will be added to the sewer installation fee charge.

If in the course of the scheduled wye replacement, an additional service connection is encountered and the property owner elects to replace it at the time of excavation, the additional connection may be replaced for an additional \$500 per connection, regardless of the lateral or mainsize.

- 3. Option 3: Sewer Lateral Connection Rehabilitation: For lateral connections that are in a condition eligible for rehabilitation and are on a lined sewer main, or are part of a proposed capital improvement project, a "trenchless" sewer lateral connection sealing device can be installed by the City's contractor, with Wastewater System Manager approval. The cost for installing a lateral connection sealing device, including coordination and project management by City Staff: \$2,084.25 per device.
- B. If a sewer main is damaged during installation or replacement of a lateral or during

Deleted: service

Deleted: 1,985

other similar work affecting City sewer lines, an additional fee equal to the greater of: \$306.60 per lineal foot of sewer line needing repair or replacement, or \$466.20 per hour plus the cost of materials including fifteen percent markup, shall be charged to the person(s) who caused such damage.

Deleted: 292

Deleted: 44

C. Sewer Lateral Connection Abandonments: This option and associated charges are only for the removal of the lateral connection by City contractor after the property owner's appropriately licensed/permitted contractor has excavated at the location of connection to the City main. Cost for the City's contractor to remove the lateral connection and replace it with a like piping of the City maintained sewer main is \$1,300 per abandonment on 6" or 8" sewer mains and \$1,000 per abandonment on 10" and above sewer mains.

# V. Wastewater Discharge Other Than Through an Approved Sewer Connection.

The following service charge shall apply to all discharges of wastewater permitted pursuant to Municipal Code Section 16.04.080 and 16.04.090:

- A. \$15 per 100 gallons. Charges shall be assessed on the metered discharge or on the rated capacity of the tank discharging the wastewater if no meter is available.
- B. Every Person required to obtain a temporary discharge permit under Title 16.08.120 of the Santa Barbara Municipal Code shall be required to pay fees and charges as set forth below.

A permit fee is applicable for each temporary discharge permit application submitted. The fee includes application processing, site visit, verification of submitted information, permit processing, reports, and invoicing:

- 1. \$<u>200.55</u> per permit.
- \$125 additional fee will apply in the event of incomplete application/resubmittal, permit modification request, or if review from multiple departments is necessary.
- In the event of any unplanned or emergency discharges that are not incompliance with its permit conditions, additional fees or charges may apply (See Section VI.A. Wastewater Miscellaneous Fees.)
- 4. Temporary Wastewater Discharge Permit Volume Charges

Customer Class	Effective July 2, 2024	Effective July 1, 2025	Effective July 1, 2026	Effective July 1, 2027
Commercial Class <sup>1</sup>	\$6.56/HCF	\$7.18/HCF	\$7.86/HCF	\$8.61/HCF
High Strength and Industrial	\$7.23/HCF	\$7.92/HCF	\$8.67/HCF	\$9.49

Deleted: 191

Deleted: 119

		Class <sup>2</sup>							
		(1) See Sectior activities. All Dis (2) See Sectior activities. All Dis	charges must n II.C. Sewer S	neet applicabl Service Rates	e Pretreatment for included	Standards. businesses or			
VI. Wa	stewater N	liscellaneous	Fees						
A.	application are deemed system or v	ng service charg of a property ow I necessary by Ci iolation of regula ate for a two-pe	rner, contractor cy staff to preve tions related to	r, or other app ent or mitigate the collection	licant, or wher damage to the nsystem:	e such services City collection			
		e, containment,							
	•	sewer lateral ov		•			_		
	private	oarty where that	party can clearly	be identified	: \$4 <mark>62,</mark> per hou	r.	-	Deleted: 40	
	sewer r	rate for a two-pe elated requests spection, locating	that do not co	nstitute an ei	mergency resp	onse, including		Deleted: 01	
B.	laterals using assessed for staff. Application advance of City staff de	r Inspection Feeing cured in place the lateral instruction to the lateral instruction for such lateral instruction that sugget in the such fee.	e pipe, or oth allation inspect ateral liner inst estallation time ch preparation	er lining tech ion and pre-a allation shall to determine s not complet	nology, a \$200 and post-video coordinate wi required site peatthe schedul	2.55fee will be review by City th City staff in preparations. If ed start time, a		Deleted: \$191	
C.	complete a	ral Video Reviev sewer lateral will be assessed	nspection vide	o as a condi	tion of a build			Deleted: \$96	
VII Fff	fective Date								
		: I charges specifi	ad herein shall	ha affactive o	n July 1 2025	unless otherwise		Deleted: 2024	
						water the Fiscal		Deleteu. 2024	

Deleted: 2025

Deleted: 2 Deleted: 2024

noted. With respect to wastewater rates that are based on metered use of water, the Fiscal Year <u>2026</u> wastewater rates specified herein shall commence upon the customer's first

billing cycle where all water use occurs on or after July 1, 2025.

#### **WATER RATES AND FEES**

Title 14.08 of the Santa Barbara Municipal Code authorizes the City Council to set fees for water meters and water service;

Section 14.12.010 of the Santa Barbara Municipal Code authorizes the City Council to set the rate for City water for private fire services when the use of a meter is not required; and

The City does currently and wishes to continue to have in effect a water rate structure that reflects an adequate supply of water and promotes the efficient use of such water by its customers.

#### 1 Definitions

Wherever used in this resolution the following quoted words shall have the meanings set forth below:

- "Account holder" means the person or entity responsible for payment for water service at a particular property, as shown in the City's water billingrecords.
- 1.2 "Master Meter" or "Auxiliary Master Meter" is defined in Santa Barbara Municipal Code 14.04.020
- "Base allotment" means the average monthly consumption on record with the City for the most recent complete off-peak period calculated assuming the maximum days in a monthly billing cycle, or such other level of consumption determined by the Director to represent the average monthly off-peak water usage by a particular customer. An off- peak period for any given customer shall be a period comprised of the service periods charged on bills dated January through June.
- 1.4 "Director" means the Director of the Department of Public Works, or \_ their designated representative.
- 1.5 "Dominant use" means for any meter serving multiple uses, such as an existing meter serving both a residence and a commercial establishment, the use consuming the most water on average. In cases where a meter serves more than one type of use, the meter will be classified based on the dominant use for billing purposes.
- 1.6 "HCF" means one Hundred Cubic Feet.
- 1.7 "Service" or "water service" means water provided by or through the water distribution facilities of the City.

## 2 Water Service Rates and Classifications

The following provisions shall govern all fees related to water service for metered connections to the City water system:

## 2.1 MONTHLY SERVICE CHARGES

A monthly service charge shall be collected for all connections, including City submeters, without regard to actual water use. Unless a master meter serves water directly to a dwelling unit without water passing through a City submeter, a monthly service charge shall not be collected for a City master meter. The monthly service charges shall be as follows (\$/meter/month):

Water Meter Size	Effective July 2, 2024	Effective July 1, 2025	Effective July 1, 2026	Effective July 1, 2027
5/8"	\$36.21	\$40.01	\$44.01	\$48.41
3/4"	\$52.50	\$58.01	\$63.81	\$70.19
1"	\$85.09	\$94.02	\$103.42	\$113.76
1 1/2"	\$166.55	\$184.04	\$202.44	\$222.68
2"	\$264.30	\$292.05	\$321.26	\$353.39
3"	\$573.86	\$634.12	\$697.53	\$767.28
4"	\$1,030.06	\$1,138.22	\$1,252.04	\$1,377.24
6"	\$2,121.66	\$2,344.43	\$2,578.87	\$2,836.76
8"	\$3,913.84	\$4,324.79	\$4,757.27	\$5,233.00

# 2.2 MASTER METER (AUXILARY MASTER METER) OPERATIONS AND MAINTENANCE FEE

Unless a master meter directly serves water to a dwelling unit without water passing through a City submeter, a monthly operations and maintenance fee shall be collected for master water meters, without regard to actual water use, if any, as follows (\$/meter/month):

Size of Master Meter	Effective July 2, 2024	Effective July 1, 2025	Effective July 1, 2026	Effective July 1, 2027
2"	\$54.00	\$54.86	*	*
3"	\$67.00	\$68.07	*	*
4"	\$67.00	<u>\$68.07</u>	*	*
6"	\$76.00	<u>\$77.22</u>	*	*
8"	\$80.00	\$81.28	*	*

<sup>\*</sup> Charges shall be escalated annually based on the change in the January Engineering News Record (ENR) Construction Cost Index (CCI) 20-City Average from the previous year. For example, if the January 2026, ENR CCI is 3% higher than the January 2025, ENR CCI, then the Master Meter Operations and Maintenance Fee will increase by 3% in July 2026, (start of FY27).

Deleted: *	
Deleted: *	

Deleted: 2025

Deleted: 2024

Deleted: 2025

Deleted: 26

#### 2.3 USER CLASSIFICATIONS

For the purposes of assessing metered water charges provided for below, user classifications shall be determined and corrected by Staff, using the categories below. Any meter serving multiple uses shall be classified based on the dominant use.

#### 2.3.1 Residential Single Family

Applicable to all meters serving one detached dwelling unit that is not an accessory dwelling unit.

# 2.3.2 Multifamily 1-4 Units

Applicable to all meters serving two to four dwelling units, all meters serving one attached dwelling unit, and all meters serving only an accessory dwelling unit.

#### 2.3.3 Multifamily Over 4 Units

Applicable to all meters serving five or more dwelling units.

#### 2.3.4 Commercial

Applicable, without regard to meter size, to all accounts serving mercantile buildings, motels, and other short term lodging establishments, office buildings, institutional buildings, schools, churches, and other commercial establishments. Also applicable to accounts solely serving common areas on multifamily or mixed use properties including but not limited to communal laundry rooms.

## 2.3.5 Industrial

Applicable to all meters serving laundries (other than self-service laundries), manufacturing facilities, and other industrial facilities.

#### 2.3.6 Irrigation-Potable

Applicable to meters limited to outdoor water use and subclassified as provided in subsections 2.3.6.1 through 2.3.6.4 below. All meters under this classification shall be subject to interruption upon declaration of a Stage Three Drought Condition. There shall be no connection between a meter served under this classification and any dwelling or commercial or industrial structure.

The first tier of all irrigation accounts shall be calculated using the following formula: Monthly Water Budget =  $(ETo)(.62/748)((PF \times HA)/IE))$ 

Where

ETo = Reference evapotranspiration (weather factor)

0.62/748 = Conversion factor (inches to HCF)

PF = Plant factor

HA =Square footage of irrigated area(s) IE

= Irrigation efficiency (80%)

The Monthly Water Budget shall be determined using real-time monthly ETo data from a local weather station, plant factors that relate plant type water use needs to the ETo, and irrigated area by plant type. Irrigation system efficiency is set at a constant value of 80% for all account types.

Monthly Water Budgets shall be based on irrigated area only. Accounts shall be subject to mandatory ground-truthing measurement at Staff discretion to verify measurement accuracy of irrigated areas and plant types. If ground-truthing measurements are not completed within two months after initial contact due to lack of customer response, service may be subject to suspension until irrigated landscaped areas are verified in the field.

#### 2.3.6.1 Irrigation-Agriculture

Applicable only to Potable Irrigation meters that serve bona fide commercial agricultural enterprises, including nurseries. A bona fide commercial agricultural enterprise is one that grows and sells one or more type of agricultural or horticultural products, for the purpose of producing income from the sale of these products. The amount of water made available in the first tier of metered water usage under this sub-classification shall be based on the square footage of the commercial crop area that is planted and irrigated as part of the enterprise. As a condition of the right to receive Irrigation-Agriculture service, the Director may require an Account holder to submit to the Director any documentary or other evidence necessary to establish to a reasonable degree of certainty that the property served by the meter is being used to conduct a bona fide commercial agricultural enterprise as defined above. Such evidence may include tax returns, bills of sale, or similar documents.

PFc = 75%

HAc = total crop irrigated area (square feet)

If the crop is a tree species the crop irrigated area is the number of irrigated trees multiplied by the average tree area. The average tree area is the area of a circle with a diameter equal to the average diameter of the drip line of the relevant species. An alternate method to calculate the irrigated area may be used as approved by the Director.

## 2.3.6.2 Irrigation-Recreation

Applicable only to Potable Irrigation meters that serve areas used primarily for passive or active recreational purposes, including parks, playgrounds, golf courses, school yards, and publicly owned open spaces and landscaped areas. Cemeteries also meet the parameters of this classification. The amount of water made available in the first tier of metered water usage under this sub-classification shall be based on the square footage of the irrigated area served by the meter.

HAt = total irrigated turf area (square feet) Turf PFt = 80% HAs = total irrigated shrub area (square feet) Shrub PFs = 30%

#### 2.3.6.3 Irrigation-Urban (Residential / Commercial):

Applicable to Potable Irrigation meters serving properties that are primarily residential in use or are zoned for residential use or commercial, industrial, or institutional in use. The amount of water made available in the first tier of metered water usage under this subclassification shall be based on the square footage of the irrigated area served by the meter.

HAt = total irrigated turf area (square feet)

For Residential Irrigation, HAt cannot exceed 20% of total irrigated area. If measurements are greater than 20%, the remainder square footage will be assigned to the HAs.

PFt = turf plant factor = 80%.

HAs = total irrigated shrub area (square feet)

For Commercial Irrigation, 100% of total irrigated area is considered HAs, unless a permitted exception of Water Efficient Landscape Standards has been approved.

PFs = shrub plant factor = 30%.

Plant Factor percentage allotments reflect the requirements of the City's Water Efficient Landscape Standards per SBMC 14.23.005.

#### 2.3.6.4 Bird Refuge

Upon finding that there are adequate water resources available to allow such use, the Director may also authorize the sale of up to a total of 21,780 HCF (50 acre feet) per year at the first block recreation rate for use in refilling the Andre Clark Bird Refuge.

#### 2.3.7 Recycled Water

Applicable to all meters providing recycled water.

# 2.4 METERED WATER CHARGES

In addition to all other charges imposed by Chapter 14.08 of the Santa Barbara Municipal Code, including but not limited to the monthly service charges set forth in subsection 2.1 above, water use shall be charged according to the following block rates for those user classifications defined in subsection 2.3 above. Usage shall be measured in units of 100 cubic feet (HCF).

The allocation of the City's six water sources to customer classes and tiers is based on priority level. Each tier is charged the weighted average cost of water based on the allocated sources. The highest priority customer tiers receive the least expensive sources of water, limited to that tier's percentage of each priorities' total demand times the water source (or remaining water

source remaining from a higher priority).

- 1. Tier 1 Agriculture. The highest priority use is allocated to tier 1 agriculture (Ag) for efficient agricultural purposes.
- 2. Tier 1 Residential Single Family (SFR)/Tier 1 Residential Multi-family (MFR)/Tier 1 Recreation (Rec) for essential health and safety purposes and efficient irrigation of parks and public spaces.
- 3. Tier 1 Commercial/Industrial for efficient use of commercial and industrial purposes.
- 4. Tier 2 Residential SFR/MFR and Tier 1 irrigation for efficient irrigation needs for residential/commercial with dedicated irrigation meters.
- 5. Tier 2 Ag/Tier 2 Rec/Tier 3 Residential/Tier 2 Irrigation for residential and commercial dedicated irrigation meters/ Tier 2 Commercial or Industrial for inefficient use for agricultural, recreation, residential, commercial, or industrial purposes

## 2.4.1 Single Family Residential

Monthly Usage Quantities	Rate (\$/HCF) Effective July 2, 2024	Rate (\$/HCF) Effective July 1, 2025	Rate (\$/HCF) Effective July 1, 2026	Rate (\$/HCF) Effective July 1, 2027
First 4 HCF (per dwelling unit)	\$5.49	\$6.06	\$6.67	\$7.34
Next 12 HCF (per dwelling unit)	\$15.31	\$16.92	\$18.61	\$20.47
Over 16 HCF (per dwelling unit)	\$34.90	\$38.56	\$42.42	\$46.66

## 2.4.2 Multi-Family Residential 1 - 4 Dwelling Units

Monthly Usage Quantities	Rate (\$/HCF) Effective July 2, 2024	Rate (\$/HCF) Effective July 1, 2025	Rate (\$/HCF) Effective July 1, 2026	Rate (\$/HCF) Effective July 1, 2027
First 4 HCF (per dwelling unit)	\$5.49	\$6.06	\$6.67	\$7.34
Next 4 HCF (per dwelling unit)	\$15.31	\$16.92	\$18.61	\$20.47
Over 8 HCF (per dwelling unit)	\$34.90	\$38.56	\$42.42	\$46.66

# 2.4.3 Multi-Family Residential Over 4 Dwelling Units

Monthly Usage Quantities	Rate (\$/HCF) Effective July 2, 2024	Rate (\$/HCF) Effective July 1, 2025	Rate (\$/HCF) Effective July 1, 2026	Rate (\$/HCF) Effective July 1, 2027
First 4 HCF (per dwelling unit)	\$5.49	\$6.06	\$6.67	\$7.34
Next 4 HCF (per dwelling unit)	\$15.31	\$16.92	\$18.61	\$20.47
Over 8 HCF (per dwelling unit)	\$34.90	\$38.56	\$42.42	\$46.66

# 2.4.4 Commercial

Monthly Usage Quantities	Rate (\$/HCF) Effective July 2, 2024	Rate (\$/HCF) Effective July 1, 2025	Rate (\$/HCF) Effective July 1, 2026	Rate (\$/HCF) Effective July 1, 2027
Up to 100% of base allotment	\$8.19	\$9.05	\$9.96	\$10.96
All other use	\$37.82	\$41.80	\$45.98	\$50.58

# 2.4.5 Industrial

Monthly Usage Quantities	Rate (\$/HCF) Effective July 2, 2024	Rate (\$/HCF) Effective July 1, 2025	Rate (\$/HCF) Effective July 1, 2026	Rate (\$/HCF) Effective July 1, 2027
Up to 100% of base allotment	\$8.19	\$9.05	\$9.96	\$10.96
All other use	\$37.82	\$41.80	\$45.98	\$50.58

# 2.4.6 Irrigation Agriculture

Monthly Usage Quantities	Rate (\$/HCF) Effective July 2, 2024	Rate (\$/HCF) Effective July 1, 2025	Rate (\$/HCF) Effective July 1, 2026	Rate (\$/HCF) Effective July 1, 2027
All Use within Monthly Budget	\$5.13	\$5.67	\$6.24	\$6.86
All other use	\$34.90	\$38.56	\$42.42	\$46.66

# 2.4.7 Irrigation Recreation

Monthly Usage Quantities	Rate (\$/HCF) Effective July 2, 2024	Rate (\$/HCF) Effective July 1, 2025	Rate (\$/HCF) Effective July 1, 2026	Rate (\$/HCF) Effective July 1, 2027
All Use within Monthly Budget	\$7.26	\$8.02	\$8.82	\$9.70
All other use	\$34.90	\$38.56	\$42.42	\$46.66

## 2.4.8 Irrigation Urban (Residential/Commercial)

Monthly Usage Quantities	Rate (\$/HCF) Effective July 2, 2024	Rate (\$/HCF) Effective July 1, 2025	Rate (\$/HCF) Effective July 1, 2026	Rate (\$/HCF) Effective July 1, 2027
All Use within Monthly Budget	\$15.31	\$16.92	\$18.61	\$20.47
All other use	\$34.90	\$38.56	\$42.42	\$46.66

## 2.4.9 Recycled Water

Monthly Usage Quantities	Rate (\$/HCF) Effective July 2, 2024	Rate (\$/HCF) Effective July 1, 2025	Rate (\$/HCF) Effective July 1, 2026	Rate (\$/HCF) Effective July 1, 2027
All HCF	\$6.10	\$6.74	\$7.41	\$8.15

# 3 Water Service Policies and Miscellaneous Fees

## 3.1 FAILURE TO CONNECT TO RECYCLED WATER SYSTEM

Where the Director has determined that use of recycled water is feasible at and on a particular property and has notified the account holder for the meter serving such property of this fact as described in Section 14.23.030 of the Santa Barbara Municipal Code, and thereafter the user has failed to substitute recycled water use for potable water use, the charge for provision of potable water use shall be double the otherwise applicable charge for metered water.

# 3.2 NOT USED

## 3.3 WATER CONSUMPTION ESTIMATES

If an accurate meter reading is not obtained for any reason, including but not limited to, inability to access the meter and/or meter failure, the water consumption for the time period where the water meter read is not available may be estimated. If access is the issue, then estimation may only occur after two separate attempts within one reading cycle to gain access. If a technical

meter failure is the issue, then the water consumption will not be estimated for more than 90 days, unless plumbing on the customer side must be addressed prior to meter replacement or with mutual consent of the City and the customer.

City staff will estimate <u>daily average</u> use based on the six billing periods that most closely correspond to the time frame from the prior calendar year. <u>Should there not be adequate usage history on the account to do this, staff will estimate use based on available billing periods as appropriate. <u>Staff will multiply the calculated daily average by the number of days usage data is not available to determine an estimated consumption for the reading period.</u></u>

Once the water meter is repaired or replaced, if the customer's water consumption is found to be significantly lower than the estimated consumption calculation after three full months of meter reads on the new meter, the customer may request an evaluation of the estimated consumption calculation and consideration of a billing adjustment.

#### 3.4 MISCELLANEOUS SERVICES

#### 3.4.1 Service and Administration Fees

The following miscellaneous fees related to water service shall be charged and collected upon demand:

Fee Key	Fee	Fee Amount
3.4.1.1	Service Initiation Fee	<u>\$65.00</u>
3.4.1.2	Service Restoration Fee	\$65.00
3.4.1.3	Administrative Account Transfer Fee	<u>\$20.00</u>
3.4.1.4	Declined Payment Fee	See Finance Administrative Fees
3.4.1.5	Delinquent Payment Fee (per account, per month, for any billing period in which a delinquent unpaid balance exists)	\$17.00

If a payment is returned for insufficient funds for a second time in any 12 month period, payments will only be accepted via cash, cashier's check, money order or credit card.

# 3.4.2 Fire Hydrant Upgrade Fees

Upgrade of existing fire hydrant to City standard where only the fire hydrant head needs replacement:

Fee Key	Fee	Fee Amount
3.4.2.1	Upgrade to Standard Residential Hydrant	<u>\$3,893</u>
3.4.2.2	Upgrade to Standard Commercial Hydrant	\$3,95 <u>4</u>

**Deleted:** utilize estimating functionality within the billing system to ...

Deleted: ⊺

**Deleted:** is multiplied

**Deleted:** in the reading period where the meter read

**Deleted:** Should there not be sufficient usage history on the customer's account, the last actual meter read will be used to cover the period of time the meter is in not in working order....

Deleted: \$62.00

Deleted: \$62.00

Deleted: \$19.00

Deleted: \$3,707 Deleted: \$3,766

#### 3.4.3 Flow Test Fees

Fee Key	Fee	Fee Amount	
3.4.3.1	Hydrant Flow Test	<u>\$372</u>	De
3.4.3.2	Meter Flow Test – 1" Meters and Below	\$293	De
3.4.3.3	Meter Flow Test – 1.5" and 2" Meters	\$394	De

Deleted: \$598

Deleted: \$279

Deleted: \$375

## 3.4.4 Meter Services Fees

Fee Key	Fee	Fee Amount
3.4.4.2	After Hours Turn On Fee	<u>\$131</u>

Deleted: \$124

#### 3.5 TAMPERING FEES

In addition to the fees below, reconnection fees shall be applied. Unauthorized water use via tampering may also be subject to Administrative Penalties per S.B.M.C. Section 1.28.

Fee Key	Fee	Fee Amount
3.5.1	Damaged/Missing Locks	<u>\$69</u>
3.5.2	Damaged/Missing Locking Brackets	\$186

Deleted: \$66
Deleted: \$177

#### 3.6 DAMAGE TO CITY WATER SYSTEM INFRASTRUCTURE

City shall be reimbursed for the time and material cost to repair damage inflicted on City water system infrastructure and for any water lost as a result of the damage. Any water lost as a result of damage to water system infrastructure shall be billed at the current second block Commercial rate.

# 3.7 LABORATORY ANALYSIS

City shall be reimbursed at cost for laboratory analyses performed on behalf of private parties.

# 3.8 CHANGE OF ACCOUNT HOLDER UPON TERMINATION OFTENANCY

Upon termination of utility service by an account holder who is a tenant, the property owner or agent thereof, shall automatically become the account holder, provided that the City has on file a written request from such property owner or agent authorizing such change. In the event that the account holder is transferred to a new account holder willing to take responsibility for all charges incurred after the most current bill, the Administrative Transfer Fee shall apply in lieu of the Service Initiation Fee.

# 4 Non-Metered Private Fire Services

Payable monthly, the rates for City water for private fire services when the use of a meter is not required pursuant to Section 14.12.010 of the Santa Barbara Municipal Code shall be as follows:

Size of Service	Monthly Rate Effective July 2, 2024	Monthly Rate Effective July 1, 2025	Monthly Rate Effective July 1, 2026	Monthly Rate Effective July 1, 2027
1"	\$4.67	\$5.16	\$5.68	\$6.25
1 ½"	\$6.67	\$7.37	\$8.11	\$8.92
2"	\$10.12	\$11.18	\$12.30	\$13.53
4"	\$43.86	\$48.47	\$53.32	\$58.65
6"	\$120.51	\$133.16	\$146.48	\$161.13
8"	\$252.72	\$279.26	\$307.19	\$337.91
10"	\$451.58	\$499.00	\$548.90	\$603.79
12"	\$727.20	\$803.56	\$883.92	\$972.31

Upon a determination that unauthorized use of water through a fire service or other private main connection has occurred, the Director may assess a fee for each HCF of such use at a rate equal to twice the rate for the first block allotment for Commercial customers.

## 5 Water Service Connections

All determinations of the size and location of water service connections, water main connections, and meters shall be subject to the approval of the Director. All water service connections must be installed per City standard details. If not, the customer shall be charged at a time and materials basis for the service to be brought up to City standards.

The Director may waive the fee for a service connection or main connection to the recycled water system upon a finding that such connection will promote the efficient and beneficial use of recycled water and will displace existing usage of the City's potable water supply. Fees related to water service connection to the City water system are as follows and are in addition to capacity charges established by the City Council in separate resolutions:

# 5.1 RETAIL WATER SERVICE CONNECTIONS

Fee Key	Type of Service Connection	Fee	
5.1.1	Add (1) additional 5/8" to an existing 1" service, where feasible:	<u>\$1,697</u>	<b>Deleted:</b> \$1,616
5.1.2	1" service with a 5/8" meter:	<u>\$3,784</u>	Deleted: \$3,603
5.1.3	1" service with a ¾" meter:	<u>\$3,821</u>	<b>Deleted:</b> \$3,639
5.1.4	1" service with a 1" meter:	<u>\$3,850</u>	<b>Deleted:</b> \$3,666
5.1.5	2" service with a 1 ½" meter:	<u>\$6,604</u>	<b>Deleted:</b> \$6,290
5.1.6	2" service with a 2" meter:	<u>\$6,714</u>	<b>Deleted:</b> \$6,394

5.1.7	1" service & manifold with two 5/8" meters installed at the time of manifold installation:	<u>\$3,874</u>	<b>Deleted:</b> \$3,689
5.1.8	Add (1) additional 5/8", ¾", 1" or 1 ½" meter to an existing 2" service, where feasible:	\$1,697 per meter	<b>Deleted:</b> \$1,616
5.1.9	2" service & manifold with multiple meters installed at the time of manifold installation:	<u>\$6,270</u> plus:	<b>Deleted:</b> \$5,971
5.1.10	5/8" meters (# of meters per manifold outlined in table below)	<u>\$409</u> per meter	Deleted: \$389
5.1.11	3/4" meters (# of meters per manifold outlined below)	<u>\$447</u> per meter	Deleted: \$425
5.1.12	1" meters (# of meters per manifold outlined below)	<u>\$460</u> per meter	Deleted: \$438
5.1.13	1 ½" meters (# of meters per manifold outlined below)	<u>\$749</u> per meter	Deleted: \$714
5.1.14	Over 2" service:	Sum of Connection Fee and Meter Set Fee	
5.1.15	Abandon service or fire_line up to 2"	<u>\$561</u> per service	Deleted: \$535
5.1.16	Abandon service or fire_line above 2"	Time and Materials	

Any new service installations that are greater than 4 feet deep and/or require a service trench longer than 20 feet shall be charged an additional time and materials fee.

Fees to abandon services and fire\_lines 2" and larger shall be charged at the cost of labor and materials plus overhead. The fees shall only include materials and labor for abandoning the service to the City water system. The contractor is responsible for excavation of the existing water main, traffic control, backfilling, paving and any other costs.

A water service relocation of up to 5 feet or the addition of a meter to a service connection that has an existing meter, except as provided above, shall be charged at the cost of labor and materials plus overhead, provided that installation of a new service connection is not required. Water service relocations of greater than 5 feet shall require installation of a new service connection at fees as specified herein.

1 ½", 1", ¾", and 5/8" Meter Combinations Allowed on 2" Manifolds

# of 1 1/2" Meters	# of 1" Meters	# of 3/4" Meters	# of 5/8" Meters
•		5	0
0	0	4	2
		3	3
		2	5
		1	6
		0	8
		2	0
1	0	1	1
		0	3
1	1	0	0
		1	4
0	1	1	3
U	1	2	2
		3	1
		3	0
		0	3
0	2	1	1
		2	0
0	3	0	0

# 5.2 FIRE\_LINE AND PRIVATE WATER MAIN CONNECTIONS

Payable at the time of request, fees for water service main connections to the City water system, including private fire lines and other private mains, shall be as follows and shall be in addition to any applicable fees for trench inspections and encroachment permits:

Fee Key	Connection Size	Connection Fee	
	4" Main (Or Smal	ler)	
5.2.1	2"	<u>\$1,439</u>	Deleted: \$1,370
5.2.2	4"	<u>\$2,818</u>	Deleted: \$2,684
	6" Main		
5.2.3	2"	<u>\$1,780</u>	<b>Deleted:</b> \$1,695
5.2.4	4"	<u>\$2,176</u>	Deleted: \$2,072
5.2.5	6"	<u>\$3,126</u>	Deleted: \$2,977

	8" Main		
5.2.6	2"	<u>\$1,780</u>	<b>Deleted:</b> \$1,695
5.2.7	4"	<u>\$2,222</u>	<b>Deleted:</b> \$2,116
5.2.8	6"	<u>\$2,358</u>	<b>Deleted:</b> \$2,246
5.2.9	8"	<u>\$5,373</u>	Deleted: \$5,117
	10" Main		
5.2.10	2"	<u>\$1,780</u>	<b>Deleted:</b> \$1,695
5.2.11	4"	<u>\$2,244</u>	Deleted: \$2,137
5.2.12	6"	<u>\$2,376</u>	Deleted: \$2,263
5.2.13	8"	<u>\$2,947</u>	<b>Deleted:</b> \$2,806
5.2.14	10"	<u>\$5,710</u>	Deleted: \$5,438
	12" Main		
5.2.15	2"	<u>\$1,788</u>	Deleted: \$1,703
5.2.16	4"	<u>\$2,273</u>	Deleted: \$2,164
5.2.17	6"	<u>\$2,414</u>	<b>Deleted:</b> \$2,299
5.2.18	8"	<u>\$2,973</u>	Deleted: \$2,832
5.2.19	10"	<u>\$7,289</u>	Deleted: \$6,942
5.2.20	12"	<u>\$6,360</u>	<b>Deleted:</b> \$6,057

Fees for other combinations shall be charged at the cost of labor and materials, plus overhead. The fees for water service main connections shall include only the materials (tee, valve, and valve box) and labor for tapping into the City water system. Contractor is responsible for excavation of the existing water main, traffic control, pipe extension, backfilling, paving, backflow device with in-line detector meter and any other costs. In the event the existing water main or water service main connection is damaged during attachment, an additional fee based on time and materials shall be charged to the person(s) who caused such damage.

**Deleted:** of \$225 per lineal foot of water line needing repair or replacement ...

Fee Key	<u>Fee</u>	Fee Amount
5.2.21	Damage to Water Line Fee	Employee Time and Materials

Deleted: ¶
¶
¶
Deleted: ¶
Deleted: ¶

## 5.3 REVIEW AND INSPECTION FEES

#### 5.3.1 Water Distribution

_		T T		
	Fee Key	Fee	Fee Amount	
	5.3.1.1	Plan Review Fee	<u>\$125</u> /Hour	Deleted: \$119
	5.3.1.2	Pre Work Order Inspection Fee	<u>\$93</u> /Visit	Deleted: \$150
	5.3.1.3	Inspection Fee	<u><b>\$93</b></u> /Visit	Deleted: \$150

## 5.3.2 Backflow Assemblies

Backflow assemblies are required for all private <u>fire line</u> connections and fire sprinklers, all private water main connections, all dedicated irrigation meters, and as dictated by the City building codes. Backflow devices shall be tested immediately after they are installed and then annually by a certified backflow tester. <u>Per Sections 14.21.050 and 14.21.130 of the Santa Barbara Municipal Code, the City of Santa Barbara may test a private backflow if a customer fails to test within a timely manner.</u> Payable at time of request, fees for plan review shall be as follows:

Fee Key	Description	Fee Amount			
5.3.2.1	Backflow Plan Review – Fire_lines & Private	<u>\$151</u>		-[1	Deleted: \$144
5.3.2.2	Backflow Plan Review – Retail Meters	<u>\$61</u>		-[	Deleted: \$58
5.3.2.3	Backflow Inspection – Fire lines & Private Mains	<u>\$676</u>			Deleted: \$644
5.3.2.4	Backflow Inspection – Retail Meters	<u>\$203</u>		. ⊱	Deleted: Firelines
5.3.2.5	Enforcement Fee – 3rd Notice to Test	<u>\$121</u>		$\setminus \succ$	
5.3.2.6	Enforcement Fee – Shutoff/Turn-on	<u>\$271</u>		√≻	Deleted: \$193
5.3.2.7	Supplemental Backflow Inspection Fee	<u>\$169</u> /Visit		֓֞֞֞֞֞֓֓֓֓֓֓֓֓֡֓֓֓֡֞֞֞֓֡֓֡֡֝֡֡֡֡֡֡	Deleted: \$115
5.3.2.8	Backflow Testing fee – failure to test or repair	Up to <u>\$121</u> /Test		וַ	Deleted: \$258
5 2 2 2	Backflow Installation, Repair, or Replacement –	Employee Time and		Y	Deleted: \$222
5.3.2.9	failure to install, test, or repair	Materials	· ·	Ţī	Deleted: \$115

6 Setting and Pulling of Water Meters, Temporary Fire Hydrant Meters, and Temporary Recycled Water Meters

Fees related to setting and pulling of water meters, temporary fire hydrant meters and temporary recycled water meters shall be as follows:

Deleted: ¶		
¶		

Deleted: fireline

# 6.1 METER SETTING AND PULLING

Fee Key	Description	Fee Amount	
6.1.1	5/8" meter	<u>\$230</u>	1
6.1.2	3/4" meter	<u>\$243</u>	 ſ
6.1.3	1" meter	<u>\$614</u>	1
6.1.4	1 1/2" meter	<u>\$816</u>	⊱
6.1.5	2" meter	<u>\$926</u>	0
6.1.6	3" meter and above	Employee Time and	l
		Materials	

# 6.2 METER REDUCTIONS

Fee Key	Description	Fee Amount
6.2.1	Reduction from 1" or 3/4" to 3/4" or 5/8"	<u>\$241</u>
6.2.2	Reduction from 1½" or 2" to 1½", 1", or 5/8" or 3/4"	<u>\$481</u>
6.2.3	Other reductions	Employee Time and Materials

#### 6.3 INCREASE IN METER SIZE

An enlargement of water service pipes and meters shall be charged before work order issuance at the regular charges set by Resolution pursuant to Section 14.08.050 of the Santa Barbara Municipal Code.

## 6.4 REPLACEMENT OF AN EXISTING METER WITH A METER OF LARGER SIZE

Replacement of an existing meter with a meter of larger size, where a larger service to the meter is not required:

Fee Key	Size of New Meter	Amount	
6.4.1	3/4" or 1" meter	<u>\$853</u>	Deleted: \$812
6.4.2	1½" meter	<u>\$1,341</u>	Deleted: \$1,277
6.4.3	2" meter	<u>\$1,561</u>	
A1	Other increases	Cost plus overhead	Deleted: \$1,487

# 6.5 MOBILE METERS

The following fees and deposits shall be assessed and collected for mobile meters, including temporary fire hydrant meters, and meters installed on water trucks or trailers:

Fee Key	Description	Amount
<u>6.5.0</u>	Deposit (collected prior to meter installation)	<u>\$3,390</u>
6.5.1	Any other equipment	<u>\$98</u>
6.5.2	Fee to install, remove, and complete backflow testing, or relocate a mobile meter	<u>\$153</u>
6.5.3	Fee to install and remove, or relocate a mobile recycled water meter	Time and Materials
	Fixed Monthly Service Charge	Per Section 2.1
	Metered water	For potable water, charged at the prevailing first block rate for commercial customers. For recycled water, charged at the prevailing unit rate for recycled water customers.

**Deleted:** \$2,026 **Deleted:** \$93

Deleted: \$146

Water sold via mobile water meters cannot be re-sold to any private entity or used outside of the City water service area.

A charge will be deducted from the meter deposit for the cost of any damaged or missing equipment, and for assumed water use if the meter is returned in an inoperable or damaged condition. In such cases all relevant documentation, including but not limited to, log sheets and application use estimates shall be used to estimate water use.

Per Santa Barbara Municipal Code 14.25.040, only City staff may install, remove, or relocate mobile meters on, from, or to a fire hydrant. A violation is punishable as an infraction with a penalty of \$250 to \$500.

# 7 Opt-Out Fees

A customer who opts out of the City's Automated Metering Infrastructure (AMI) system is subject to the following fees.

# 7.1 AMI Opt-Out Initial Set Up Fee

Payable for each account that is opted out of the City's AMI system.

Fee Key	Description	Amount
7.1	Initial Opt-Out Set Up Fee	<u>\$54</u>

Deleted: \$51

# 7.2 AMI Opt-Out Monthly Fee

Payable each month an account is opted out of the City's AMI system.

Fee Key	Description	Amount
7.2	Monthly AMI Opt-Out Fee	<u>\$18</u> /month

Deleted: \$17

# 8 Effective Date

The rates and charges specified herein shall be effective on July 1, 2025, unless otherwise noted. With respect to water rates that are based on metered use of water, the Fiscal Year 2026 water rates specified herein shall commence upon the customer's first billing cycle where all water use occurs on or after July 1, 2025,

Deleted: 2024
Deleted: 2025

**Deleted:** uly 2, 2024

# WATER AND WASTEWATER CAPACITY CHARGES AND POLICIES

#### 1. CAPACITY CHARGES

Water capacity charges shall be collected prior to the Public Works Director's approval to: 1) install a new City water meter and/or make a new connection to the City water system, or 2) increase the size of an existing water meter. If the property is also connected to the City's wastewater system, wastewater capacity charges shall also apply in the above instances.

Wastewater capacity charges shall be collected prior to the Public Works Director's approval to: 1) make a new connection to the City's wastewater system from a property that does not have an existing connection, or 2) commence discharge to the City's wastewater system.

Such capacity charges shall be in addition to fees assessed under other resolutions for the labor, materials, equipment, and other City costs necessary to construct the actual connection to the water or wastewatersystem.

Water capacity charges for: 1) non-residential uses, 2) newly created single family residential units, or 3) a multi-family residential dwelling unit served by a meter larger than 5/8", are as follows, per meter\*:

Meter Size	Effective July 1, 2022	Effective July 1, 2023	Effective July 1, 2024	Effective July 1, 2025	Effective July 1, 2026
5/8" meter:	\$10,248	\$10,555	\$10,827	\$11,000 <sub>+</sub>	***
3/4" meter:	\$15,373	\$15,834	\$16,243	\$16,503 <sub>*</sub>	***
1" meter:	\$25,621	\$26,390	\$27,071	\$27,504	***
1 1/2" meter:	\$51,242	\$52,779	\$54,141	\$55,007	***
2" meter:	\$81,988	\$84,448	\$86,627	\$88,013	***
3" meter:	\$153,727	\$158,339	\$162,424	\$165,023	***
4" meter:	\$256,212	\$263,898	\$270,707	\$275,038,	***
6" meter:	\$512,423	\$527,796	\$541,413	\$550,076 <sub>*</sub>	***
8" meter:	\$819,877	\$844,473	\$866,260	\$880,120	***
10" meter:	\$1,178,574	\$1,213,931	\$1,245,250	\$1,265,174 <sub>*</sub>	***

<sup>\*</sup> For multi-family residential properties in which a City-owned submeter is installed downstream of a City-owned master meter, the capacity charge shall be based on the size of the City submeter instead of the size of the City master meter.

Wastewater capacity charges for: 1) non-residential uses, or 2) newly created single family dwelling units, are as follows\*\*:

Deleted: Except as provided herein, w

Deleted: Except as provided herein, w

1	Deleted: ***
-{	Deleted: ***
-{	Deleted: ***
-(	Deleted: ***
1	Deleted: ***
1	Deleted: ***

Deleted: \*\*\*

<sup>\*\*\*</sup> See Future Year Charge Calculation subheading, below.

Meter Size	Effective July 1, 2022	Effective July 1, 2023	Effective July 1,2024	Effective July 1, 2025	Effective July 1, 20	Deleted: ¶
Single Family	\$3.744	\$3,856	\$3.955	\$4,018,	***	Deleted: ¶
Single I arrilly	φ3,744	φ3,630	φ3,933	<u>\$4,016</u>		Deleted: ***
Non-Reside	ntial			•		
5/8" meter:	\$3,744	\$3,856	\$3,955	\$4,018,	***	Deleted: ***
3/4" meter:	\$5,616	\$5,784	\$5,933	\$6,028	***	Deleted: ***
1" meter:	\$9,361	\$9,642	\$9,891	\$10,049	***	Deleted: ***
1 1/2" meter:	\$18,721	\$19,283	\$19,781	\$20,097	***	Deleted: ***
2" meter:	\$29,954	\$30,853	\$31,649	\$32,155 <sub>+</sub>	***	Deleted: ***
3" meter:	\$56,164	\$57,849	\$59,342	\$60,291,	***	
4" meter:	\$93,607	\$96,415	\$98,903	\$100,485,	***	Deleted: ***
6" meter:	\$187,214	\$192,830	\$197,805	\$200,970,	***	Deleted: ***
8" meter:	\$299,542	\$308,528	\$316,488	\$321,552	***	Deleted: ***
10" meter:	\$430,592	\$443,510	\$454,953	\$462,232	***	Deleted: ***
** Should a mi	ulti-family or sing	le-family resident	ial property requ	ire a meter size	larger	Deleted: ***

<sup>\*\*</sup> Should a multi-family or single-family residential property require a meter size larger than 5/8" to primarily serve indoor domestic capacity needs, wastewater capacity charges shall not be capped at the 5/8" meter charge and shall be determined by the Non-Residential meter sizes as reflected in the chart above. The property may be subject to a site inspection by City staff to verify water use.

# Capacity Charges for Multi-Family and Accessory Dwelling Unit Projects

Except as provided above, the water and wastewater capacity charges for newly permitted multi-family dwelling units and accessory dwelling units served by a separate and dedicated City water meter shall be calculated by multiplying the total number of newly proposed water supply Fixture Units times the applicable Fixture Unit cost as established in the tables below; provided, however, the wastewater capacity charge per dwelling unit for multi-family and accessory dwelling units shall not exceed the wastewater capacity charge for a 5/8"meter.

# Fixture Unit Costs (\$/Fixture Unit)

Svstem	Effective	Effective	Effective	Effective	Effective	
System	July 1, 2022	July 1, 2023	July 1, 2024	July 1, 2025	July 1, 2026	
Water	\$341.60	\$351.85	\$360.93	\$366.70	***	Deleted: ***
Wastewater	\$124.81	\$128.59	\$131.91	\$134.02 <sub>+</sub>	***	Deleted: ***

<sup>\*\*\*</sup> See Future Year Charge Calculation subheading, below

## Future Year Charge Calculation

Charges shall be escalated annually based on the change in the January Engineering News Record (ENR) Construction Cost Index (CCI) 20-City Average from the previous

<sup>\*\*\*</sup> See Future Year Charge Calculation subheading, below.

year. For example, if the January 2026 ENR CCI is 3% higher than the January 2025. ENR CCI, then capacity charges will increase by 3% in July 2026 (start of FY27).

#### 2. REGULATIONS REGARDING ASSESSMENT OF CAPACITY CHARGES

The following regulations shall apply to the assessment of water and wastewater capacity charges:

- A. The term "multi-family residential dwelling unit" as used herein shall mean any attached dwelling unit, including attached apartments, condominiums, and secondary dwelling units.
- B. Water and wastewater capacity charges shall not apply to:
  - 1. Water system connections for public fire hydrants, private fire hydrants, and private fire lines; and
  - 2 Common area meters to serve irrigation on multi-family residential properties.
- C. A wastewater capacity charge shall not apply to a water meter that is classified as "Irrigation" in the City billing system.
- D. Water and wastewater capacity charges shall not apply to a connection to the City's recycled water distribution system to the extent that the connection offsets existing potable water capacity.
- E. In the case of an application for a water connection to serve a parcel where connections already exist, credit shall be given for existing connections such that the water capacity charges shall be based on the net increase in metered capacity. In the case of an application for a Wastewater connection to serve a parcel where connections already exist, capacity charges shall be based on the net increase in meter capacity for non-residential meters, or in the case of residential meters, the net increase in the number of dwelling units. The credit shall only be valid when the existing connections are abandoned within six months of the installation of new services.
- F. There shall be no capacity charge assessed for the installation of a meter to serve a legally existing residential dwelling unit that is already being legally served by another City water meter when such installation is done for the purpose of providing separate metering to such dwelling unit.
- G. There shall be no capacity charge assessed for the installation of a 5/8" irrigation meter to serve existing irrigated landscaping that is already being legally served by another City water meter when such installation is done for the purpose of providing separate metering of indoor uses and irrigation. Water use history for the property must show patterns of irrigation watering for at least two years. The property may be subject to a site inspection by City staff to verify the landscaping

Deleted: 4	
Deleted: 3	
Deleted: 4	
Deleted: 5	
Deleted: ¶	[1]

Deleted: maybe

is existing and irrigated. Should a customer request an irrigation meter size larger than 5/8", the capacity charge will be calculated at the applicable fee based on the meter size as provided in Section 1, less the applicable fee for a 5/8" meter. All other applicable fees, charges, and costs shall apply.

- H. A reduction in meter size may be approved by the Public Works Director in accordance with applicable resolutions; however, there shall be no refund of capacity charges upon such reduction.
- I. When a customer voluntarily downsizes a meter, the original meter capacity will be reserved for the service connection for 12 months. If, before 12 months has elapsed from the time of the smaller meter being installed, the customer requests the original meter size to be re-installed at the same service connection, no capacity charge shall apply. If more than 12 months have elapsed, the customer will be charged the difference in capacity charge between the meter size currently installed and the size of the meter to be installed.
- J. In cases where an applicant asserts that the water or wastewater capacity charge imposed under this Resolution exceeds the reasonable cost of providing the service for which the charge is imposed, or does not reasonably reflect the proportionate benefit of existing public facilities using the methods contained herein, an applicant may appeal the determination of the capacity charge to the Public Works Director;
  - 1. Within 30 days of receipt of the invoice for capacity charges, the applicant shall submit a written notice of appeal to the Public Works Director. The notice of appeal shall set forth the grounds upon which the appeal is based, a proposed alternate capacity charge calculation, and all relevant issues, facts, information, and analysis necessary to substantiate the appeal. If an applicant fails to request a hearing before the Director prior to 30 days after, receipt of the invoice they waive their right to appeal.
  - 2 Within 21 days of receiving the appeal, the Public Works Director shall provide a written decision.
  - 3 The Public Works Director shall have the authority to continue the determination on the appeal beyond 21 days in order to request additional information from the applicant, and consider new issues and facts raised by the applicant The decision of the Public Works Director is final.
- K. The Public Works Director is authorized to establish Administrative Guidelines to determine eligibility criteria to pay capacity charges previously established in lieu of capacity charges established herein for development projects that have achieved specific milestones in the development review process.

#### Deleted: ¶

... [2]

Deleted: has

**Deleted:**, and may subsequently appeal the Public Works Director's Decision to the City Council, for determination of a different capacity charge. Appeals under this section, shall be made as follows

**Deleted:** At leaseleast 60 5 days pPrior to a water meter installationinstallation of water meters

Deleted: Account Holder

Deleted: 5

Deleted: before

Deleted: of

**Deleted:** installation

Deleted: written notice of

**Deleted:** on the appeal to the applicant.

**Deleted:** \*>The applicant may appeal the decision of the Public Works Director to the City Council by filing a written notice of appeal with the City Clerk within 10 days of the date of the Public Works Director's Decision. The notice of appeal shall set forth in detail the grounds upon which the appeal is based and provide all supplemental documents upon which the applicant intends to reply. The City Clerk shall require payment of a fee for such appeal as is provided by resolution of the City Council for the matter.

1

Prior to setting the appeal for hearing before the City Council, the Water Commission, at their soonest available meeting after the notice of¶ appeal is filed with the City Clerk, shall consider the Public Works Director's decision on the appeal and shall make a recommendation to City Council on the appeal. No new information, documents or evidence shall be filed or considered by the Water Commission.¶

Commission ¶

Within 21 days of receiving the recommendation from the Water Commission, the City Clerk shall set a date for hearing on the appeal before the City Council.

¶

At the time and place of the hearing, the City Council shall hear and receive any relevant information and document regarding the appeal. The City Council may continue the hearing from time to time as may be required, or may grant or deny the appeal, in whole or in part.¶

The decision of the City Council shall be final on the day of the decision.

**Deleted:** Those guideline will be made available for public review....

# 3 <u>REGULATIONS REGARDING RESERVED CAPACITY CHARGES FOR INACTIVE ACCOUNTS</u>

A. As system capacity continues to be reserved for inactive accounts even when connections are not in use, accounts that have been inactive for more than 6 months shall be subject to reserved capacity charges before service can be reinstated. Charges shall be determined by the following formulas:

#### 1. WATER

The current monthly service charge multiplied by the number of months that have passed since the expiration of the 6-month grace period.

### 2 WASTEWATER

For Residential Accounts: The current monthly basic charge per dwelling unit, multiplied by the number of dwelling units on the account, multiplied by the number of months that have passed since the expiration of the 6-month grace period.

For Commercial Class 1-4 Accounts: The minimum monthly service charge based on meter size, multiplied by the number of months that have passed since the expiration of the 6-month grace period.

- 3 The water monthly service charge and wastewater minimum monthly service charge shall be based on the meter size at the time of account termination.
- B. If the above calculation exceeds the current capacity charge for the meter size in question, the charge is capped at the current capacity charge amount.

Accounts that are inactive due to catastrophic circumstances, such as fire or other natural disasters, may apply for a waiver of reserved capacity charges that have accrued within 5 years of the catastrophic circumstance, subject to approval by the Public Works Director. The Public Works Director may adopt an administrative policy for implementation of this section.

**Commented [KV1]:** Reserved Capacity Charges are being retired per Water Resources.

# CITY OF SANTA BARBARA MONTHLY FRANCHISE TRASH & RECYCLING COLLECTION RATES

July 1, 2025 to June 30, 2026

#### **Small Residential Service**

Service	Rate	
Base Service Charge	<del>\$37.18</del>	\$39.91
Trash, one 32 gal Can	<del>\$11.71</del>	
Trash, 35 gal Cart	<del>\$11.71</del>	\$12.57
Trash, 65 gal Cart	<del>\$23.42</del>	\$25.14
Trash, 95 gal Cart	<del>\$35.13</del>	\$37.71
Trash Bag, each additional on regular service day	<del>\$3.40</del>	\$3.65
Trash Bags (up to 4), not on regular service day	\$ <del>19.20</del>	\$20.61
Recycling Can	<del>\$5.86</del>	
Recycling Cart, 35 gal	<del>\$5.86</del>	\$6.29
Recycling Cart, 65 gal	<del>\$11.71</del>	\$12.57
Recycling Cart, 95 gal	<del>\$17.57</del>	\$18.86
Recycling Bag, each additional on regular service day	\$0.00	\$1.00
Recycling Bags (up to 4), not on regular service day	<del>\$19.20</del>	\$20.61
Greenwaste Can	<del>\$5.86</del>	
Greenwaste Yard Waste Cart, 35 gal	<del>\$5.86</del>	\$6.29
Greenwaste Yard Waste Yard Waste Cart, 65 gal	<del>\$11.71</del>	\$12.57
Greenwaste Yard Waste Yard Waste Cart, 95 gal	<del>\$17.57</del>	\$18.86
Greenwaste Yard Waste Bag, each additional on regular service day	<del>\$0.00</del>	\$1.00
Greenwaste Yard Waste Bags (up to 4), not on regular service day	<del>\$19.20</del>	\$20.61
Greenwaste Yard Waste Dumpster, 1.5 yd	<del>\$32.51</del>	\$34.90
Greenwaste Yard Waste Dumpster, 2 yd	<del>\$43.34</del>	\$46.53
Greenwaste Yard Waste Dumpster, 3 yd	\$65.00	\$69.77
Greenwaste Yard Waste Dumpster, 4 yd	<del>\$86.69</del>	\$93.05
In-Place Additional Charge	<del>\$41.82</del>	\$44.89

#### Notes

- Small Residential Service rates apply to accounts serving 4 or fewer dwelling units.
- All Small Residential accounts are subject to a Base Service Charge that includes unlimited recycling and greenwaste yard waste in carts and cans at no extra charge.
- All service once per week. Upon approval by the Environmental Services Manager, a Small Residential account holder may receive and be billed for increased collection frequency.
- Carts not rolled to the curb on collection day are subject to "In-Place" additional charges.

July 1, 2025 to June 30, 2026

# Large Residential Service

						Numbe	er of Collections pe	r Week					Extra Pick	un (ner
Container Type	1			2	3		4	TTOOK	5		6		conf	
<del>Trash, 32 gal Can</del>	<del>\$19.81</del>		<del>\$41.60</del>	_	<del>\$63.39</del>		\$85.18		\$106.97		\$128.77		<del>\$5.45</del>	,
Trash, 35 gal Cart	\$19.81	\$20.63	\$41.60	\$43.32	\$63.39	\$66.02	\$85.18	\$88.71	\$106.97	\$111.40		\$134.10	\$5.45	\$5.67
Trash, 35 gal Cart In-Place Charge	\$5.94	\$6.19	\$12.48	\$13.00	\$19.02	\$19.81	\$25.55	\$26.61	\$32.09	\$33.42		\$40.23	ψ0.10	ψ0.07
Trash, 65 gal Cart	\$39.61	\$41.26	\$83.18	\$86.65	\$126.75	\$132.03	\$170.32	\$177.42	\$213.89	\$222.80		\$268.19	<del>\$10.89</del>	\$11.35
Trash, 65 gal Cart In-Place Charge	<del>\$11.88</del>	\$12.38	\$24.95	\$26.00	\$38.03	\$39.61	\$51.10	\$53.23	\$64.17	\$66.84	<del>\$77.24</del>	\$80.46	ψ10.00	Ψ11.00
Trash, 95 gal Cart	\$59.42	\$61.89	\$124.78	\$129.97	\$190.14	\$198.05	\$ <del>255.51</del>	\$266.13	\$320.87	\$334.21	\$386.23	\$402.29	<del>\$16.34</del>	\$17.02
Trash, 95 gal Cart In-Place Charge	<del>\$17.83</del>	\$18.57	\$37.43	\$38.99	\$57.04	\$59.42	<del>\$76.65</del>	\$79.84	\$96.26	\$100.26		\$120.69	*	*
Trash, 1.5 cubic yard Dumpster	<del>\$188.04</del>	\$195.86	\$394.88	\$411.31	<del>\$601.73</del>	\$626.75	\$808.57	\$842.20	\$1.015.42	\$1.057.64	\$1,222,26	\$1.273.09	<del>\$51.71</del>	\$53.86
Trash, 2 cubic yard Dumpster	\$250.72	\$261.14	\$526.51	\$548.39	\$802.30	\$835.65	\$1,078.10	\$1,122.90	\$1,353.89	\$1,410.16	\$1,629.68	\$1,697.41	\$68.95	\$71.81
Trash, 3 cubic yard Dumpster	<del>\$376.08</del>	\$391.71	\$789.77	\$822.59	\$1,203.46	\$1,253.47	<del>\$1,617.14</del>	\$1,684.35	\$2,030.83	\$2,115.23	\$2,444.52	\$2,546.12	<del>\$103.42</del>	\$107.72
Trash, 4 cubic yard Dumpster	<del>\$501.44</del>	\$522.28	\$1,053.02	\$1,096.79	<del>\$1,604.61</del>	\$1,671.30	\$2,156.19	\$2,245.80	\$2,707.78	\$2,820.31	\$3,259.36	\$3,394.82	<del>\$137.90</del>	\$143.63
Trash Compacted, 1.5 cubic yard Dumpster	<del>\$564.12</del>	\$587.57	\$1,184.65	\$1,233.90	\$1,805.18	\$1,880.22	\$2,425.72	\$2,526.55	\$3,046.25	\$3,172.88	\$3,666.78	\$3,819.21	\$155.13	\$161.58
Trash Compacted, 2 cubic yard Dumpster	<del>\$752.16</del>	\$783.42	\$1,579.54	\$1,645.18	\$2,406.91	\$2,506.94	\$3,234.29	\$3,368.71	\$4,061.66	\$4,230.47	\$4,889.04	\$5,092.23	\$206.84	\$215.44
Trash Compacted, 3 cubic yard Dumpster	<del>\$1,128.24</del>	\$1,175.13	\$2,369.30	\$2,467.77	\$3,610.37	\$3,760.42	\$4,851.43	\$5,053.06	\$6,092.50	\$6,345.70	\$7,333.56	\$7,638.35	<del>\$310.27</del>	\$323.16
Recycling, 32 gal Can	\$9.90		\$20.79		<del>\$31.68</del>		\$42.57		\$53.46		\$64.35		<del>\$2.72</del>	
Recycling, 35 gal Cart	<del>\$9.90</del>	\$10.32	<del>\$20.79</del>	\$21.67	<del>\$31.68</del>	\$33.02	<del>\$42.57</del>	\$44.38	<del>\$53.46</del>	\$55.73	<del>\$64.35</del>	\$67.08	<del>\$2.72</del>	\$2.84
Recycling, 35 gal Cart In-Place Charge	\$ <del>2.97</del>	\$3.10	\$6.24	\$6.50	\$9.50	\$9.91	<del>\$12.77</del>	\$13.31	\$16.04	\$16.72	\$19.31	\$20.12		
Recycling, 65 gal Cart	<del>\$19.81</del>	\$20.63	\$41.60	\$43.32	\$63.39	\$66.02	<del>\$85.18</del>	\$88.71	\$106.97	\$111.40	\$128.77	\$134.10	\$5.45	\$5.67
Recycling, 65 gal Cart In-Place Charge	<del>\$5.94</del>	\$6.19	<del>\$12.48</del>	\$13.00	<del>\$19.02</del>	\$19.81	<del>\$25.55</del>	\$26.61	<del>\$32.09</del>	\$33.42	<del>\$38.63</del>	\$40.23		
Recycling, 95 gal Cart	\$29.71	\$30.95	\$62.39	\$65.00	\$95.07	\$99.04	<del>\$127.75</del>	\$133.09	\$160.43	\$167.13	\$193.12	\$201.18	\$8.17	\$8.51
Recycling, 95 gal Cart In-Place Charge	\$8.91	\$9.29	<del>\$18.72</del>	\$19.50	<del>\$28.52</del>	\$29.71	<del>\$38.33</del>	\$39.93	<del>\$48.13</del>	\$50.14	<del>\$57.94</del>	\$60.35		
Recycling, 1.5 cubic yard Dumpster	<del>\$94.02</del>	\$97.93	<del>\$197.44</del>	\$205.65	\$300.86	\$313.38	<del>\$404.29</del>	\$421.10	<del>\$507.71</del>	\$528.82	<del>\$611.13</del>	\$636.55	<del>\$25.86</del>	\$26.93
Recycling, 2 cubic yard Dumpster	\$125.36	\$130.57	\$263.26	\$274.20	\$401.15	\$417.82	\$ <del>539.05</del>	\$561.45	<del>\$676.94</del>	\$705.08	\$814.84	\$848.71	\$34.47	\$35.91
Recycling, 3 cubic yard Dumpster	<del>\$188.04</del>	\$195.86	\$394.88	\$411.31	\$601.73	\$626.75	\$808.57	\$842.20	\$1,015.42	\$1,057.64	\$1,222.26 S	\$1,273.09	<del>\$51.71</del>	\$53.86
Recycling, 4 cubic yard Dumpster	<del>\$250.72</del>	\$261.14	<del>\$526.51</del>	\$548.39	\$802.30	\$835.65	<del>\$1,078.10</del>	\$1,122.90	<del>\$1,353.89</del>	\$1,410.16	\$1,629.68 S	\$1,697.41	<del>\$68.95</del>	\$71.81
	40.00		***		***		210.57		450.40		****		40.70	
Greenwaste, 32 gal Can Greenwaste Yard Waste, 35 gal Cart	\$ <del>9.90</del>	<b>*</b> 40.00	\$20.79	***	\$31.68	***	\$42.57		\$53.46	4== =0	\$64.35	***	\$2.72	***
. 3	\$ <del>9.90</del>	\$10.32	\$20.79	\$21.67	<del>\$31.68</del>	\$33.02	\$42.57	\$44.38	<del>\$53.46</del>	\$55.73		\$67.08	<del>\$2.72</del>	\$2.84
Greenwaste Yard Waste, 35 gal Cart In-Place Charge	\$2.97	\$3.10	<del>\$6.24</del>	\$6.50	<del>\$9.50</del>	\$9.91	<del>\$12.77</del>	\$13.31	\$16.04	\$16.72		\$20.12	<b>05.45</b>	<b>AF 07</b>
Greenwaste Yard Waste, 65 gal Cart Greenwaste Yard Waste, 65 gal Cart In-Place Charge	\$19.81	\$20.63	\$41.60	\$43.32	\$63.39	\$66.02	\$85.18	\$88.71	\$106.97	\$111.40		\$134.10	<del>\$5.45</del>	\$5.67
Greenwaste Yard Waste, 95 gal Cart	\$5.94	\$6.19	<del>\$12.48</del> <del>\$62.39</del>	\$13.00	\$19.02	\$19.81	\$25.55	\$26.61	\$32.09	\$33.42		\$40.23	<b>CO 47</b>	<b>CO 54</b>
Greenwaste Yard Waste, 95 gal Cart In-Place Charge	<del>\$29.71</del> \$8.91	\$30.95 \$9.29	\$18.72	\$65.00	\$95.07 \$28.52	\$99.04 \$29.71	\$127.75	\$133.09 \$39.93	\$160.43 \$48.13	\$167.13 \$50.14		\$201.18 \$60.35	<del>\$8.17</del>	\$8.51
Greenwaste Yard Waste, 95 gai Cart III-Flace Charge Greenwaste Yard Waste, 1.5 cubic yard Dumpster	\$8.91 \$94.02	\$9.29	\$18.72 \$197.44	\$19.50	\$300.86	\$313.38	\$38.33 \$404.29	\$39.93	\$48.13 \$507.71	\$50.14 \$528.82		\$636.55	<del>\$25.86</del>	\$26.93
Greenwaste Yard Waste, 1.5 cubic yard Dumpster	<del>\$94.02</del> <del>\$125.36</del>		\$197.44 \$263.26	\$205.65	\$401.15	\$417.82		\$421.10 \$561.45	\$676.94	\$705.08		\$848.71	\$25.86 \$34.47	\$26.93 \$35.91
Greenwaste Yard Waste, 2 cubic yard Dumpster		\$130.57	\$203.20 \$394.88	\$274.20	\$601.73		\$539.05 \$808.57						• -	\$55.86
Greenwaste Yard Waste, 4 cubic yard Dumpster	\$188.04 \$250.72	\$195.86	\$526.51	\$411.31	\$802.30	\$626.75 \$835.65			. ,		\$1,222.26	. ,	\$51.71 \$68.95	\$53.66 \$71.81
Greenwaste Taru Waste, 4 cubic yaru Dumpster	<del>\$250.72</del>	\$261.14	<del>\$5∠0.5  </del>	\$548.39	<del>\$80∠.30</del>	\$835.05	<del>\$1,078.10</del> 3	\$1,122.90	<del>\$1,353.89</del>	\$1,410.16	<del>\$1,629.68</del> \$	\$1,097.41	<del>\$08.95</del>	\$71.81
Foodscraps, 1.5 cubic yard Dumpster	\$94.02	\$97.93	\$197.44	\$205.65	\$300.86	\$313.38	\$404.29	\$421.10	\$507.71	\$528.82	\$611.13	\$636.55	\$25.86	\$26.93
Foodscraps, 2 cubic yard Dumpster	\$125.36	\$130.57	\$263.26	\$274.20	\$401.15	\$417.82	\$539.05	\$561.45		\$705.08		\$848.71	\$34.47	\$35.91
Foodscraps, 3 cubic yard Dumpster	<del>\$188.04</del>	\$195.86	\$394.88	\$411.31	\$601.73	\$626.75	\$808.57				\$1,222.26		<del>\$51.71</del>	\$53.86
	\$250.72	\$261.14	\$526.51			\$835.65			. ,	. ,	\$1,629.68	. ,	\$68.95	\$71.81
Foodscraps, 4 cubic yard Dumpster	<del>\$250.72</del>	\$261.14	<del>\$526.51</del>	\$548.39	\$802.30	\$835.65	<del>\$1,078.10</del>	\$1,122.90	\$1,353.89	\$1,410.16	\$1,629.68	\$1,697.41	<del>\$68.95</del>	\$71.81

#### Notes

- Large Residential Service rates apply to accounts serving 5 or more dwelling units.
- Carts not brought to the curb on collection day are subject to "In-Place" additional charges.
- Extra pickups for carts/cans not on regular service day are charged as "Go Back" (See Special Services).
- Extra pickups for dumpsters are on any day. Price is per pickup.
- Foodscraps service requires a minimum of 2 collections per week.

July 1, 2025 to June 30, 2026

# **Business and School Service**

						Numb	er of Collections pe	er Week							Extra Pick	kup (per
Container Type	1			2	3	3	4			5	6	;	7	,	con	t.)
Trash, 32 gal Can	<del>\$22.41</del>		<del>\$47.06</del>		<del>\$71.71</del>		<del>\$96.36</del>		<del>\$121.01</del>		<del>\$145.67</del>		<del>\$170.32</del>		<del>\$6.16</del>	
Trash, 35 gal Cart	\$22.41	\$23.01	\$47.06	\$48.32	\$71.71	\$73.63	\$96.36	\$98.94	\$121.01	\$124.25	\$145.67	\$149.57	\$170.32	\$174.88	\$6.16	\$6.33
Trash, 65 gal Cart	\$44.82	\$46.01	<del>\$94.12</del>	\$96.62	<del>\$143.42</del>	\$147.23	\$192.73	\$197.84	\$242.03	\$248.45	\$291.33	\$299.07	\$340.63	\$349.68	<del>\$12.33</del>	\$12.65
Trash, 95 gal Cart	<del>\$67.24</del>	\$69.02	<del>\$141.20</del>	\$144.94	<del>\$215.17</del>	\$220.86	\$ <del>289.13</del>	\$296.79	\$363.10	\$372.71	\$437.06	\$448.63	<del>\$511.02</del>	\$524.55	<del>\$18.49</del>	\$18.98
Trash, 1.5 cubic yard Dumpster	<del>\$212.78</del>	\$218.42	\$446.84	\$458.68	\$680.90	\$698.94	<del>\$914.95</del>	\$939.21	\$1,149.01	\$1,179.47	\$1,383.07	\$1,419.73	<del>\$1,617.13</del>	\$1,659.99	<del>\$58.51</del>	\$60.07
Trash, 2 cubic yard Dumpster	\$283.70	\$291.22	\$595.77	\$611.56	\$907.84	\$931.90	\$1,219.91	\$1,252.25	\$1,531.98	\$1,572.59	\$1,844.05	\$1,892.93	\$2,156.12	\$2,213.27	\$78.02	\$80.09
Trash, 3 cubic yard Dumpster	<del>\$425.55</del>	\$436.83	\$893.66	\$917.34	<del>\$1,361.76</del>	\$1,397.86	<del>\$1,829.87</del>	\$1,878.37	\$2,297.97	\$2,358.88	\$2,766.08	\$2,839.40	\$3,234.18	\$3,319.91	<del>\$117.03</del>	\$120.13
Trash, 4 cubic yard Dumpster	<del>\$567.40</del>	\$582.44	<del>\$1,191.54</del>	\$1,223.12	<del>\$1,815.68</del>	\$1,863.81	<del>\$2,439.82</del>	\$2,504.49	\$3,063.96	\$3,145.18	<del>\$3,688.10</del>	\$3,785.86	\$4,312.24	\$4,426.54	<del>\$156.04</del>	\$160.17
Trash Compacted, 1.5 cubic yard Dumpster	\$638.33	\$655.25	\$ <del>1,340.49</del>	\$1,376.03	\$2,042.66	\$2,096.80	<del>\$2,744.82</del>	\$2,817.58	\$3,446.98	\$3,538.35	\$4,149.15	\$4,259.13	\$4,851.31	\$4,979.90	<del>\$175.54</del>	\$180.19
Trash Compacted, 2 cubic yard Dumpster	<del>\$851.10</del>	\$873.66	<del>\$1,787.31</del>	\$1,834.69	\$2,723.52	\$2,795.71	<del>\$3,659.73</del>	\$3,756.74	\$4,595.94	\$4,717.76	<del>\$5,532.15</del>	\$5,678.79	\$6,468.36	\$6,639.82	<del>\$234.05</del>	\$240.26
Trash Compacted, 3 cubic yard Dumpster	\$1,276.65	\$1,310.49	<del>\$2,680.97</del>	\$2,752.03	\$4,085.28	\$4,193.57	<del>\$5,489.60</del>	\$5,635.11	\$6,893.91	\$7,076.65	\$8,298.23	\$8,518.19	\$9,702.54	\$9,959.72	<del>\$351.08</del>	\$360.38
Recycling, 32 gal Can	<del>\$11.21</del>		<del>\$23.54</del>		<del>\$35.87</del>		<del>\$48.20</del>		<del>\$60.53</del>		<del>\$72.87</del>		<del>\$85.20</del>		<del>\$3.08</del>	
Recycling, 35 gal Cart	<del>\$11.21</del>	\$11.50	<del>\$23.54</del>	\$24.15	<del>\$35.87</del>	\$36.80	<del>\$48.20</del>	\$49.45	<del>\$60.53</del>	\$62.10	<del>\$72.87</del>	\$74.75	<del>\$85.20</del>	\$87.40	<del>\$3.08</del>	\$3.16
Recycling, 65 gal Cart	\$ <del>22.41</del>	\$23.01	\$47.06	\$48.32	<del>\$71.71</del>	\$73.63	<del>\$96.36</del>	\$98.94	\$121.01	\$124.25	\$145.67	\$149.57	\$ <del>170.32</del>	\$174.88	<del>\$6.16</del>	\$6.33
Recycling, 95 gal Cart	\$33.6 <u>2</u>	\$34.51	<del>\$70.60</del>	\$72.47	\$107.58	\$110.43	\$144. <del>5</del> 7	\$148.39	\$181.55	\$186.35	\$ <del>218.53</del>	\$224.32	\$255.51	\$262.28	<del>\$9.25</del>	\$9.49
Recycling, 1.5 cubic yard Dumpster	<del>\$106.39</del>	\$109.21	<del>\$223.42</del>	\$229.34	<del>\$340.45</del>	\$349.47	<del>\$457.48</del>	\$469.60		\$589.73		\$709.87	<del>\$808.56</del>	\$830.00	<del>\$29.26</del>	\$30.03
Recycling, 2 cubic yard Dumpster	\$141.85	\$145.61	\$297.89	\$305.78	\$453.92	\$465.95	\$609.96	\$626.12		\$786.29			\$1,078.06		\$39.01	\$40.04
Recycling, 3 cubic yard Dumpster	<del>\$212.78</del>	\$218.42	\$446.84	\$458.68	\$680.90	\$698.94	<del>\$914.95</del>	\$939.21	\$1,149.01	\$1,179.47	\$1,383.07	\$1,419.73	<del>\$1,617.13</del>	\$1,659.99	\$58.51	\$60.07
Recycling, 4 cubic yard Dumpster	<del>\$283.70</del>	\$291.22	\$595.77	\$611.56	\$907.84	\$931.90	<del>\$1,219.91</del>	\$1,252.25	<del>\$1,531.98</del>	\$1,572.59	<del>\$1,844.05</del>	\$1,892.93	<del>\$2,156.12</del>	\$2,213.27	<del>\$78.02</del>	\$80.09
Greenwaste, 32 gal Can	<del>\$11.21</del>		<del>\$23.54</del>		<del>\$35.87</del>		<del>\$48.20</del>		\$60.53		<del>\$72.87</del>		\$85.20		\$3.08	
Greenwaste Yard Waste, 35 gal Cart	<del>\$11.21</del>	\$11.50	<del>\$23.54</del>	\$24.15	<del>\$35.87</del>	\$36.80	<del>\$48.20</del>	\$49.45		\$62.10		\$74.75	<del>\$85.20</del>	\$87.40	<del>\$3.08</del>	\$3.16
Greenwaste Yard Waste, 65 gal Cart	<del>\$22.41</del>	\$23.01	<del>\$47.06</del>	\$48.32	<del>\$71.71</del>	\$73.63	<del>\$96.36</del>	\$98.94	<del>\$121.01</del>	\$124.25		\$149.57	<del>\$170.32</del>	\$174.88	<del>\$6.16</del>	\$6.33
Greenwaste Yard Waste, 95 gal Cart	<del>\$33.62</del>	\$34.51	<del>\$70.60</del>	\$72.47	<del>\$107.58</del>	\$110.43	<del>\$144.57</del>	\$148.39		\$186.35		\$224.32		\$262.28	<del>\$9.25</del>	\$9.49
Greenwaste Yard Waste, 1.5 cubic yard Dumpster	<del>\$106.39</del>	\$109.21	<del>\$223.42</del>	\$229.34	<del>\$340.45</del>	\$349.47	<del>\$457.48</del>	\$469.60		\$589.73		\$709.87	\$808.56	\$830.00	<del>\$29.26</del>	\$30.03
Greenwaste Yard Waste, 2 cubic yard Dumpster	<del>\$141.85</del>	\$145.61	\$297.89	\$305.78	<del>\$453.92</del>	\$465.95	\$ <del>609.96</del>	\$626.12		\$786.29			\$1,078.06	. ,	<del>\$39.01</del>	\$40.04
Greenwaste Yard Waste, 3 cubic yard Dumpster	<del>\$212.78</del>	\$218.42	\$446.84	\$458.68	\$680.90	\$698.94	<del>\$914.95</del>				<del>\$1,383.07</del>	. ,			<del>\$58.51</del>	\$60.07
Greenwaste Yard Waste, 4 cubic yard Dumpster	<del>\$283.70</del>	\$291.22	\$ <del>595.77</del>	\$611.56	<del>\$907.84</del>	\$931.90	<del>\$1,219.91</del>	\$1,252.25	<del>\$1,531.98</del>	\$1,572.59	<del>\$1,844.05</del>	\$1,892.93	<del>\$2,156.12</del>	\$2,213.27	<del>\$78.02</del>	\$80.09
Foodscraps, 35 gal Cart	\$11.21	\$11.50	\$23.54	\$24.15	\$35.87	\$36.80	\$48.20	\$49.45		\$62.10		\$74.75		\$87.40	\$3.08	\$3.16
Foodscraps, 65 gal Cart	<del>\$22.41</del>	\$23.01	\$47.06	\$48.32	<del>\$71.71</del>	\$73.63	\$96.36	\$98.94	<del>\$121.01</del>	\$124.25		\$149.57	\$170.32	\$174.88	\$6.16	\$6.33
Foodscraps, 1.5 cubic yard Dumpster	\$106.39	\$109.21	\$223.42	\$229.34	\$340.45	\$349.47	\$457.48	\$469.60		\$589.73		\$709.87	\$808.56	\$830.00	<del>\$29.26</del>	\$30.03
Foodscraps, 2 cubic yard Dumpster	\$141.85	\$145.61	\$297.89	\$305.78	\$453.92	\$465.95	\$609.96	\$626.12		\$786.29			\$1,078.06		\$39.01	\$40.04
Foodscraps, 3 cubic yard Dumpster	<del>\$212.78</del>	\$218.42	\$446.84	\$458.68	\$680.90	\$698.94	<del>\$914.95</del>		. ,	. , .	\$1,383.07	. ,	* /		<del>\$58.51</del>	\$60.07
Foodscraps, 4 cubic yard Dumpster	<del>\$283.70</del>	\$291.22	\$595.77	\$611.56	<del>\$907.84</del>	\$931.90	<del>\$1,219.91</del>	\$1,252.25	<del>\$1,531.98</del>	\$1,572.59	<del>\$1,844.05</del>	\$1,892.93	<del>\$2,156.12</del>	\$2,213.27	<del>\$78.02</del>	\$80.09

#### Notes

- Dumpster Rental included in price. No credit for customer-owned dumpsters.
- Extra pickups for carts/cans not on regular service day are charged as "Go Back" (See Special Services).
- Extra pickups for dumpsters are on any day. Price is per pickup.
- · All service is in-place.
- Foodscraps service requires a minimum of 2 collections per week.

July 1, 2025 to

to June 30, 2026

# Regularly Scheduled Rolloff and Compactor Service (10-40 yd containers)

Rat	te
\$303.44	\$320.46
\$429.88	\$453.99
\$503.97	\$532.24
<del>\$379.28</del>	\$400.56
<del>\$104.01</del>	\$109.84
1.1047	1
<del>\$209.33</del>	\$221.07
\$930.35	\$982.54
<del>\$197.41</del>	\$208.48
	\$303.44 \$429.88 \$503.97 \$379.28 \$104.01 1.1047 \$209.33 \$930.35

#### Notes

- Service can be regular or on call.
- Haulers bill customers directly.

July 1, 2025

to June 30, 2026

# Special Services

Service         Charge per Incident           Exchange Cart-more than once per 3 months         \$13.95         \$14.73           Restart Service         \$26.96         \$28.47           Steam Clean Dumpster         \$82.60         \$87.23           Steam Clean Cart         \$13.95         \$14.73           Exchange Dumpster         \$82.60         \$87.23           Provide Padlock (pick up in office)         \$26.96         \$28.47           Provide Padlock (service in field)         \$72.87         \$76.96           Install Padlock on cart         \$54.00         \$57.03           Install Barlock on dumpster         \$189.24         \$168.17           Replace Key         \$10.79         \$11.40           Steam Clean Compactor         \$176.19         \$186.07           Steam Clean Rolloff         \$154.16         \$162.81           Go Back Charge/Special Pickup (up to 4 cans)         \$21.15         \$22.34           Overloaded Trash Dumpster         \$31.50         \$33.27           Overloaded Recycling Dumpster         \$14.92         \$15.76           Steam Clean Foodscraps Cart, Quarterly         \$2.32         \$2.42           Steam Clean Foodscraps Dumpster, Quarterly         \$13.75         \$14.36           Steam Clean Foodscraps Dumpster, Mon			
Restart Service         \$26.96         \$28.47           Steam Clean Dumpster         \$82.60         \$87.23           Steam Clean Cart         \$13.95         \$14.73           Exchange Dumpster         \$82.60         \$87.23           Provide Padlock (pick up in office)         \$26.96         \$28.47           Provide Padlock (service in field)         \$72.87         \$76.96           Install Padlock on cart         \$54.00         \$57.03           Install Barlock on dumpster         \$159.24         \$168.17           Replace Key         \$10.79         \$11.40           Steam Clean Compactor         \$176.19         \$186.07           Steam Clean Rolloff         \$154.46         \$162.81           Go Back Charge/Special Pickup (up to 4 cans)         \$21.15         \$22.34           Overloaded Trash Dumpster         \$31.50         \$33.27           Overloaded Recycling Dumpster         \$14.92         \$15.76           Steam Clean Foodscraps Cart, Quarterly         \$2.32         \$2.42           Steam Clean Foodscraps Cart, Monthly         \$11.61         \$12.3           Steam Clean Foodscraps Dumpster, Quarterly         \$13.75         \$14.36           Steam Clean Foodscraps Dumpster, Monthly         \$68.83         \$71.89 <t< th=""><th></th><th></th><th></th></t<>			
Steam Clean Dumpster         \$82.60         \$87.23           Steam Clean Cart         \$13.95         \$14.73           Exchange Dumpster         \$82.60         \$87.23           Provide Padlock (pick up in office)         \$26.96         \$28.47           Provide Padlock (service in field)         \$72.87         \$76.96           Install Padlock on cart         \$54.90         \$57.03           Install Barlock on dumpster         \$159.24         \$168.17           Replace Key         \$10.79         \$11.40           Steam Clean Compactor         \$176.19         \$186.07           Steam Clean Rolloff         \$154.46         \$162.81           Go Back Charge/Special Pickup (up to 4 cans)         \$21.15         \$22.34           Overloaded Trash Dumpster         \$31.50         \$33.27           Overloaded Recycling Dumpster         \$14.92         \$15.76           Steam Clean Foodscraps Cart, Quarterly         \$2.32         \$2.42           Steam Clean Foodscraps Cart, Monthly         \$11.61         \$12.13           Steam Clean Foodscraps Dumpster, Quarterly         \$13.75         \$14.36           Steam Clean Foodscraps Dumpster, Monthly         \$68.83         \$71.89           Dumpster Push Out, each 25' more than first 25'         \$11.98         \$12.51 </td <td>Exchange Cart-more than once per 3 months</td> <td><del>\$13.95</del></td> <td>\$14.73</td>	Exchange Cart-more than once per 3 months	<del>\$13.95</del>	\$14.73
Steam Clean Cart         \$13.95         \$14.73           Exchange Dumpster         \$82.60         \$87.23           Provide Padlock (pick up in office)         \$26.96         \$28.47           Provide Padlock (service in field)         \$72.87         \$76.96           Install Padlock on cart         \$54.00         \$57.03           Install Barlock on dumpster         \$159.24         \$168.70           Replace Key         \$10.79         \$11.40           Steam Clean Compactor         \$176.19         \$186.07           Steam Clean Rolloff         \$154.46         \$162.81           Go Back Charge/Special Pickup (up to 4 cans)         \$21.15         \$22.34           Overloaded Trash Dumpster         \$31.50         \$33.27           Overloaded Recycling Dumpster         \$14.92         \$15.76           Steam Clean Foodscraps Cart, Quarterly         \$2.32         \$2.42           Steam Clean Foodscraps Cart, Monthly         \$11.61         \$11.3           Steam Clean Foodscraps Dumpster, Quarterly         \$13.75         \$14.36           Steam Clean Foodscraps Dumpster, Monthly         \$68.83         \$71.89           Dumpster Push Out, each 25' more than first 25'         \$41.98         \$12.51           City Owned Trash Enclosure Rental - Monthly Fee         \$40.00	Restart Service	<del>\$26.96</del>	\$28.47
Exchange Dumpster         \$82.60         \$87.23           Provide Padlock (pick up in office)         \$26.96         \$28.47           Provide Padlock (service in field)         \$72.87         \$76.96           Install Padlock on cart         \$54.00         \$57.03           Install Barlock on dumpster         \$159.24         \$168.17           Replace Key         \$10.79         \$11.40           Steam Clean Compactor         \$176.19         \$186.07           Steam Clean Rolloff         \$154.16         \$162.81           Go Back Charge/Special Pickup (up to 4 cans)         \$21.15         \$22.34           Overloaded Trash Dumpster         \$31.50         \$33.27           Overloaded Recycling Dumpster         \$14.92         \$15.76           Steam Clean Foodscraps Cart, Quarterly         \$2.32         \$2.42           Steam Clean Foodscraps Cart, Monthly         \$11.61         \$12.13           Steam Clean Foodscraps Dumpster, Quarterly         \$13.75         \$14.36           Steam Clean Foodscraps Dumpster, Monthly         \$68.83         \$71.89           Dumpster Push Out, each 25' more than first 25'         \$11.98         \$12.51           City Owned Trash Enclosure Rental - Monthly Fee         \$40.00         \$40.00           Shopping Cart Impoundment Fee	Steam Clean Dumpster	\$82.60	\$87.23
Provide Padlock (pick up in office)         \$26.96         \$28.47           Provide Padlock (service in field)         \$72.87         \$76.96           Install Padlock on cart         \$54.00         \$57.03           Install Barlock on dumpster         \$159.24         \$168.17           Replace Key         \$10.79         \$11.40           Steam Clean Compactor         \$176.19         \$186.07           Steam Clean Rolloff         \$154.16         \$162.81           Go Back Charge/Special Pickup (up to 4 cans)         \$21.15         \$22.34           Overloaded Trash Dumpster         \$31.50         \$33.50         \$33.57           Steam Clean Foodscraps Cart, Quarterly         \$14.92         \$15.76           Steam Clean Foodscraps Cart, Monthly         \$14.61         \$12.13           Steam Clean Foodscraps Dumpster, Quarterly         \$13.75         \$14.36           Steam Clean Foodscraps Dumpster, Monthly         \$68.83         \$71.89           Dumpster Push Out, each 25' more than first 25'         \$41.98         \$12.51           City Owned Trash Enclosure Rental - Monthly Fee         \$40.00         \$40.00           Shopping Cart Impoundment Fee         \$90.00         \$90.00	Steam Clean Cart	\$13.95	\$14.73
Provide Padlock (service in field)         \$72.87         \$76.96           Install Padlock on cart         \$54.00         \$57.03           Install Barlock on dumpster         \$159.24         \$168.17           Replace Key         \$10.79         \$11.40           Steam Clean Compactor         \$176.19         \$186.07           Steam Clean Rolloff         \$154.16         \$162.81           Go Back Charge/Special Pickup (up to 4 cans)         \$21.15         \$22.34           Overloaded Trash Dumpster         \$31.50         \$33.27           Overloaded Recycling Dumpster         \$14.92         \$15.76           Steam Clean Foodscraps Cart, Quarterly         \$2.32         \$2.42           Steam Clean Foodscraps Cart, Monthly         \$11.61         \$12.13           Steam Clean Foodscraps Dumpster, Quarterly         \$13.75         \$14.36           Steam Clean Foodscraps Dumpster, Monthly         \$68.83         \$71.89           Dumpster Push Out, each 25' more than first 25'         \$11.98         \$12.51           City Owned Trash Enclosure Rental - Monthly Fee         \$40.00         \$40.00           Shopping Cart Impoundment Fee         \$90.00         \$90.00	Exchange Dumpster	<del>\$82.60</del>	\$87.23
Install Padlock on cart         \$54.00         \$57.03           Install Barlock on dumpster         \$159.24         \$168.17           Replace Key         \$10.79         \$11.40           Steam Clean Compactor         \$176.19         \$186.07           Steam Clean Rolloff         \$154.16         \$162.81           Go Back Charge/Special Pickup (up to 4 cans)         \$21.15         \$22.34           Overloaded Trash Dumpster         \$31.50         \$33.27           Overloaded Recycling Dumpster         \$14.92         \$15.50           Steam Clean Foodscraps Cart, Quarterly         \$2.32         \$2.42           Steam Clean Foodscraps Cart, Monthly         \$11.61         \$12.13           Steam Clean Foodscraps Dumpster, Quarterly         \$13.75         \$14.36           Steam Clean Foodscraps Dumpster, Monthly         \$68.83         \$71.89           Dumpster Push Out, each 25' more than first 25'         \$11.98         \$12.51           City Owned Trash Enclosure Rental - Monthly Fee         \$40.00         \$40.00           Shopping Cart Impoundment Fee         \$90.00         \$90.00	Provide Padlock (pick up in office)	<del>\$26.96</del>	\$28.47
Install Barlock on dumpster         \$159.24         \$168.17           Replace Key         \$10.79         \$11.40           Steam Clean Compactor         \$176.19         \$186.07           Steam Clean Rolloff         \$154.16         \$162.81           Go Back Charge/Special Pickup (up to 4 cans)         \$21.15         \$22.34           Overloaded Trash Dumpster         \$31.50         \$33.27           Overloaded Recycling Dumpster         \$14.92         \$15.76           Steam Clean Foodscraps Cart, Quarterly         \$2.32         \$2.24           Steam Clean Foodscraps Cart, Monthly         \$11.61         \$12.13           Steam Clean Foodscraps Dumpster, Quarterly         \$13.75         \$14.36           Steam Clean Foodscraps Dumpster, Monthly         \$68.83         \$71.89           Dumpster Push Out, each 25' more than first 25'         \$11.98         \$12.51           City Owned Trash Enclosure Rental - Monthly Fee         \$40.00         \$40.00           Shopping Cart Impoundment Fee         \$90.00         \$90.00	Provide Padlock (service in field)	<del>\$72.87</del>	\$76.96
Replace Key         \$10.79         \$11.40           Steam Clean Compactor         \$176.19         \$186.07           Steam Clean Rolloff         \$154.16         \$162.81           Go Back Charge/Special Pickup (up to 4 cans)         \$21.15         \$22.34           Overloaded Trash Dumpster         \$31.50         \$33.27           Overloaded Recycling Dumpster         \$14.92         \$15.76           Steam Clean Foodscraps Cart, Quarterly         \$2.32         \$2.42           Steam Clean Foodscraps Cart, Monthly         \$11.61         \$12.13           Steam Clean Foodscraps Dumpster, Quarterly         \$13.75         \$14.36           Steam Clean Foodscraps Dumpster, Monthly         \$68.83         \$71.89           Dumpster Push Out, each 25' more than first 25'         \$11.98         \$12.51           City Owned Trash Enclosure Rental - Monthly Fee         \$40.00         \$40.00           Shopping Cart Impoundment Fee         \$90.00         \$90.00	Install Padlock on cart	<del>\$54.00</del>	\$57.03
Steam Clean Compactor         \$176.19         \$186.07           Steam Clean Rolloff         \$154.16         \$162.81           Go Back Charge/Special Pickup (up to 4 cans)         \$21.15         \$22.34           Overloaded Trash Dumpster         \$31.50         \$33.27           Overloaded Recycling Dumpster         \$14.92         \$15.76           Steam Clean Foodscraps Cart, Quarterly         \$2.32         \$2.42           Steam Clean Foodscraps Cart, Monthly         \$11.61         \$12.13           Steam Clean Foodscraps Dumpster, Quarterly         \$13.75         \$14.36           Steam Clean Foodscraps Dumpster, Monthly         \$68.83         \$71.89           Dumpster Push Out, each 25' more than first 25'         \$11.98         \$12.51           City Owned Trash Enclosure Rental - Monthly Fee         \$40.00         \$40.00           Shopping Cart Impoundment Fee         \$90.00         \$90.00	Install Barlock on dumpster	<del>\$159.24</del>	\$168.17
Steam Clean Rolloff         \$154.16         \$162.81           Go Back Charge/Special Pickup (up to 4 cans)         \$21.15         \$22.34           Overloaded Trash Dumpster         \$31.50         \$33.27           Overloaded Recycling Dumpster         \$14.92         \$15.76           Steam Clean Foodscraps Cart, Quarterly         \$2.32         \$2.42           Steam Clean Foodscraps Cart, Monthly         \$11.61         \$12.13           Steam Clean Foodscraps Dumpster, Quarterly         \$13.75         \$14.36           Steam Clean Foodscraps Dumpster, Monthly         \$68.83         \$71.89           Dumpster Push Out, each 25' more than first 25'         \$11.98         \$12.51           City Owned Trash Enclosure Rental - Monthly Fee         \$40.00         \$40.00           Shopping Cart Impoundment Fee         \$90.00         \$90.00	Replace Key	\$10.79	\$11.40
Go Back Charge/Special Pickup (up to 4 cans)         \$21.15         \$22.34           Overloaded Trash Dumpster         \$31.50         \$33.27           Overloaded Recycling Dumpster         \$14.92         \$15.76           Steam Clean Foodscraps Cart, Quarterly         \$2.32         \$2.42           Steam Clean Foodscraps Cart, Monthly         \$11.61         \$12.13           Steam Clean Foodscraps Dumpster, Quarterly         \$13.75         \$14.36           Steam Clean Foodscraps Dumpster, Monthly         \$68.83         \$71.89           Dumpster Push Out, each 25' more than first 25'         \$11.98         \$12.51           City Owned Trash Enclosure Rental - Monthly Fee         \$40.00         \$40.00           Shopping Cart Impoundment Fee         \$90.00         \$90.00	Steam Clean Compactor	<del>\$176.19</del>	\$186.07
Overloaded Trash Dumpster         \$31.50         \$33.27           Overloaded Recycling Dumpster         \$14.92         \$15.76           Steam Clean Foodscraps Cart, Quarterly         \$2.32         \$2.42           Steam Clean Foodscraps Cart, Monthly         \$11.61         \$12.13           Steam Clean Foodscraps Dumpster, Quarterly         \$13.75         \$14.36           Steam Clean Foodscraps Dumpster, Monthly         \$68.83         \$71.89           Dumpster Push Out, each 25' more than first 25'         \$11.98         \$12.51           City Owned Trash Enclosure Rental - Monthly Fee         \$40.00         \$40.00           Shopping Cart Impoundment Fee         \$90.00         \$90.00	Steam Clean Rolloff	<del>\$154.16</del>	\$162.81
Overloaded Recycling Dumpster         \$14.92         \$15.76           Steam Clean Foodscraps Cart, Quarterly         \$2.32         \$2.42           Steam Clean Foodscraps Cart, Monthly         \$11.61         \$12.13           Steam Clean Foodscraps Dumpster, Quarterly         \$13.75         \$14.36           Steam Clean Foodscraps Dumpster, Monthly         \$68.83         \$71.89           Dumpster Push Out, each 25' more than first 25'         \$11.98         \$12.51           City Owned Trash Enclosure Rental - Monthly Fee         \$40.00         \$40.00           Shopping Cart Impoundment Fee         \$90.00         \$90.00	Go Back Charge/Special Pickup (up to 4 cans)	<del>\$21.15</del>	\$22.34
Steam Clean Foodscraps Cart, Quarterly Steam Clean Foodscraps Cart, Monthly Steam Clean Foodscraps Dumpster, Quarterly Steam Clean Foodscraps Dumpster, Quarterly Steam Clean Foodscraps Dumpster, Monthly Steam Clean Foodscraps Status Steam Clean Foodscraps Status Steam Clean Foodscraps Status Steam Clean Foodscraps Cart, Monthly Steam Clean Foodscraps Cart	Overloaded Trash Dumpster	<del>\$31.50</del>	\$33.27
Steam Clean Foodscraps Cart, Monthly  Steam Clean Foodscraps Dumpster, Quarterly Steam Clean Foodscraps Dumpster, Monthly Steam Clean Foodscraps Dumpster, Monthly S68.83 S71.89 Dumpster Push Out, each 25' more than first 25' S11.98 S12.51 City Owned Trash Enclosure Rental - Monthly Fee S40.00 Shopping Cart Impoundment Fee S90.00 S90.00	Overloaded Recycling Dumpster	<del>\$14.92</del>	\$15.76
Steam Clean Foodscraps Dumpster, Quarterly Steam Clean Foodscraps Dumpster, Monthly Steam Clean Foodscraps Strate Steam Clean Foodscraps Dumpster, Quarterly Steam Clean Foodscraps Dumpster, Monthly Steam Clean Foodscraps Dumpste	Steam Clean Foodscraps Cart, Quarterly	\$ <del>2.32</del>	\$2.42
Steam Clean Foodscraps Dumpster, Monthly\$68.83\$71.89Dumpster Push Out, each 25' more than first 25'\$11.98\$12.51City Owned Trash Enclosure Rental - Monthly Fee\$40.00\$40.00Shopping Cart Impoundment Fee\$90.00\$90.00	Steam Clean Foodscraps Cart, Monthly	<del>\$11.61</del>	\$12.13
Dumpster Push Out, each 25' more than first 25' \$11.98 \$12.51 City Owned Trash Enclosure Rental - Monthly Fee \$40.00 \$40.00 Shopping Cart Impoundment Fee \$90.00 \$90.00	Steam Clean Foodscraps Dumpster, Quarterly	<del>\$13.75</del>	\$14.36
City Owned Trash Enclosure Rental - Monthly Fee \$40.00 \$40.00 Shopping Cart Impoundment Fee \$90.00 \$90.00	Steam Clean Foodscraps Dumpster, Monthly	\$68.83	\$71.89
Shopping Cart Impoundment Fee \$90.00 \$90.00	Dumpster Push Out, each 25' more than first 25'	<del>\$11.98</del>	\$12.51
	City Owned Trash Enclosure Rental - Monthly Fee	\$40.00	\$40.00
Recycling/Composting Bin Fee City cost/Ma City cost/Mark	Shopping Cart Impoundment Fee	\$90.00	\$90.00
	Recycling/Composting Bin Fee	City cost/Ma C	ity cost/Mark
Building Permit Review Fee \$476.31 \$490.90		\$476.31	\$490.90

# WATERFRONT HARBOR SLIP, MOORING, AND USER FEES

Fees for the privilege of mooring, anchoring, or tying up vessels in any part of the Harbor or for using City Harbor facilities or services identified herein shall be as follows:

Commercial Fishing Berths	FY 2026 (Per foot)
Designated Commercial Fishing Slips	<u>\$7.37</u>
Skiff Row (Max length 15', Beam 6')	FY2026 Fee
Annual	\$300
Monthly	<u>\$50</u>
<u>Daily</u>	\$15
Mooring Permit Permittee	No Charge
Mooring Permit Fees	FY2026 Fee
Annual (Tackle Gear Not Included)	\$400
<u>Monthly</u>	<u>\$500</u>
Weekly	<u>\$200</u>
Nightly	<u>\$30</u>
Marina Berths	FY2026 Fee (Per foot)
<u>20' slips</u>	<u>\$12.67</u>
25' slips	<u>\$13.26</u>
28' slips	<u>\$13.60</u>
<u>30' slips</u>	<u>\$13.89</u>
<u>35' slips</u>	<u>\$14.51</u>
<u>40' slips</u>	<u>\$15.12</u>
43' slips	<u>\$15.48</u>
45' slips	<u>\$15.71</u>
50' slips	<u>\$16.31</u>
<u>60' slips</u>	<u>\$17.71</u>
<u>70' slips</u>	<u>\$19.22</u>
<u>80' slips</u>	<u>\$20.85</u>
<u>90' slips</u>	<u>\$22.62</u>
<u>100' slips</u>	<u>\$24.53</u>
Slip Permit Waiting List	<u>FY2026 Fee</u>
Annual Master Waiting List Renewal	<u>\$50</u>
<u>Lottery List Placement</u>	<u>\$50</u>
<u>Lottery List Renewal Fee</u>	<u>\$50</u>
<u>Visitor Vessel</u>	<u>FY2026 Fee</u>
<65' length overall	\$2.00 per foot/ plus utilities
>65' length overall	\$4.00 per foot/ plus utilities
After 14 cumulative nights	Above rates x 2 /plus utilities
Commercial fishing vessels	\$1.00 per foot/ plus utilities
Visiting Vessel Over 28 Day Cumulative Night	<u>FY2026 Fee</u>
Penalty	4400
<35' Vessels	\$100 per night
35' to 50' Vessels	\$150 per night
50' to 65' Vessels	\$200 per night
>65' Vessels	\$250 per night

Reservations	FY2026 Fee
Non-Refundable Fee Per Vessel	
In addition to Visitor Vessel Fees	\$50
Delinquent Payments	FY2026 Fee
Late Monthly Slip or Mooring Permittee	\$50 per month
Visitor Vessel or Mooring	\$15 per night
Visitor Vessel or Mooring Leaving w/o Paying Fees	x 2 amount owed
Vessel Impound Fee	\$250
Daily Storage (Impound)	Applicable Daily Visitor Slip Rate
Tie-Up on Stearns Wharf	FY2026 Fee
Commercial Use Only	\$10 per passenger
<u>Administrative</u>	FY2026 Fee
New Vessel to Slip Permit or Add Spouse	\$100
Application	
Slip Permit Exchange (Slips <5' in length)	<u>\$100</u>
Slip Permit Exchange (Slips >5' in length)	Slip Permit Transfer Fees Apply
Business Activity Permit (BAP)	FY2026 Fee
Annual Service BAP	<u>\$50</u>
Annual Boat Charter and Kayak BAP	<u>\$500</u>
BAP Expiration Beyond 30 Days	<u>\$35</u>
Slip Permit Transfer	FY2026 Fee (per foot)
<u>20' Slips</u>	<u>\$125</u>
25' Slips	<u>\$175</u>
28' Slips	\$200
<u>30" Slips</u>	\$250
35' Slips	\$425
40', 43', 45' Slips	\$600
50' and 51' Slips	\$800
>60' Slips	\$925
Designated Commercial Fishing Slip Transfer	FY2026 Fee (per foot)
<u>20' Slips</u>	<u>\$62.50</u>
25' Slips	<u>\$87.50</u>
<u>28' Slips</u>	<u>\$100</u>
<u>30" Slips</u>	<u>\$125</u>
35' Slips	\$212.50
40', 43', 45' Slips	\$300
50' and 51' Slips	\$400
>60' Slips	\$462.50
Slip Permit Waiting List Transfer Fee	FY2026 Fee (per foot)
20' Year 1	\$250
20' Year 2	<u>\$225</u>
<u>20' Year 3</u>	<u>\$200</u>
<u>20' Year 4</u>	<u>\$175</u>
<u>20' Year 5</u>	\$150
<u>25' Year 1</u>	<u>\$350</u>

Formatted: Font: Bold

Formatted: Font: Bold

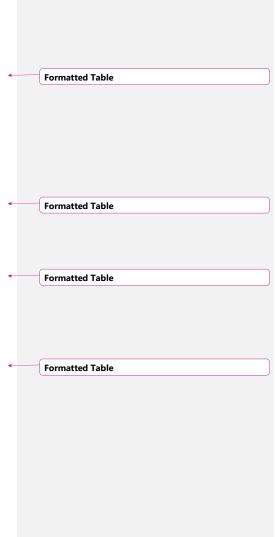
Formatted: Font: Bold

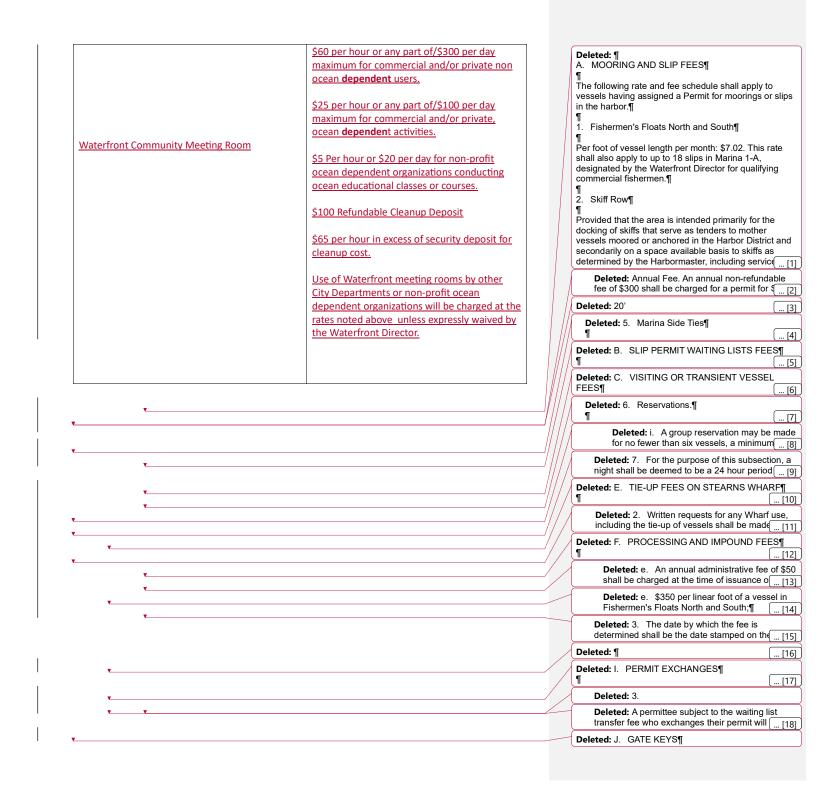
<u>Chumash Tomol Canoe</u>	No Charge		
SB Youth Foundation Racks	\$2,200 Annual		
Storage Outrigger Carioe Club RdCK	92,200 Allitudi		
Surf Ski West Beach Permit Storage Outrigger Canoe Club Rack	\$40 Monthly \$2,200 Annual		
Individual Outrigger, Sailboat, Rowing Dory, and	\$400 Annual		
Catamaran Leadbetter Beach Permit	\$400 Annual per Vessel		
Beach Permits- Seasonal	FY2026 Fee	4	Formatted Table
New Slip Permit Transfer/1 Key	No Charge		
Replacement Key (non-operational <1 Year)	No Charge		
Any additional keys card or fob style	\$100 Each		
<u>First 4 Fob-Style Keys</u>	<u>\$25 Each</u>		
First 4 Key Card Style Keys or;	<u>\$20 Each</u>		
Gate Keys	<u>FY2026 Fee</u>		
>60' Year 5	\$1,110	-	Formatted Table
<u>&gt;60' Year 4</u>	<u>\$1,295</u>		
<u>&gt;60' Year 3</u>	<u>\$1,480</u>		
>60' Year 2	<u>\$1,665</u>		
>60' Year 1	<u>\$1,850</u>		
<u>50', 51' Year 5</u>	<u>\$960</u>	-	Formatted Table
<u>50', 51' Year 4</u>	<u>\$1,120</u>		
50', 51' Year 3	<u>\$1,280</u>		
50', 51' Year 2	<u>\$1,440</u>		
<u>50', 51' Year 1</u>	<u>\$1,600</u>		
<u>40', 43', 45' Year 5</u>	<u>\$720</u>	•	Formatted Table
40', 43', 45' Year 4	<u>\$840</u>		
40', 43', 45' Year 3	<u>\$960</u>		
<u>40', 43', 45' Year 2</u>	<u>\$1,080</u>		
<u>40', 43', 45' Year 1</u>	<u>\$1,200</u>		
<u>35' Year 5</u>	<u>\$510</u>	-	Formatted Table
<u>35 Year 4</u>	<u>\$595</u>		
<u>35' Year 3</u>	<u>\$680</u>		
<u>35' Year 2</u>	<u>\$765</u>		
<u>35' Year 1</u>	<u>\$850</u>		
<u>30' Year 5</u>	<u>\$300</u>		
30 Year 4	<u>\$350</u>		
30' Year 3	<u>\$400</u>		
30' Year 2	<u>\$450</u>		
30' Year 1	\$500		
28' Year 5	\$240		
28' Year 4	\$280		
28' Year 3	\$320 \$320		
28' Year 1 28' Year 2	\$400 \$360		Formatted Table
25' Year 5	\$210		
25 Year 4	\$245		
25' Year 3	\$280		
25' Year 2	<u>\$315</u>		

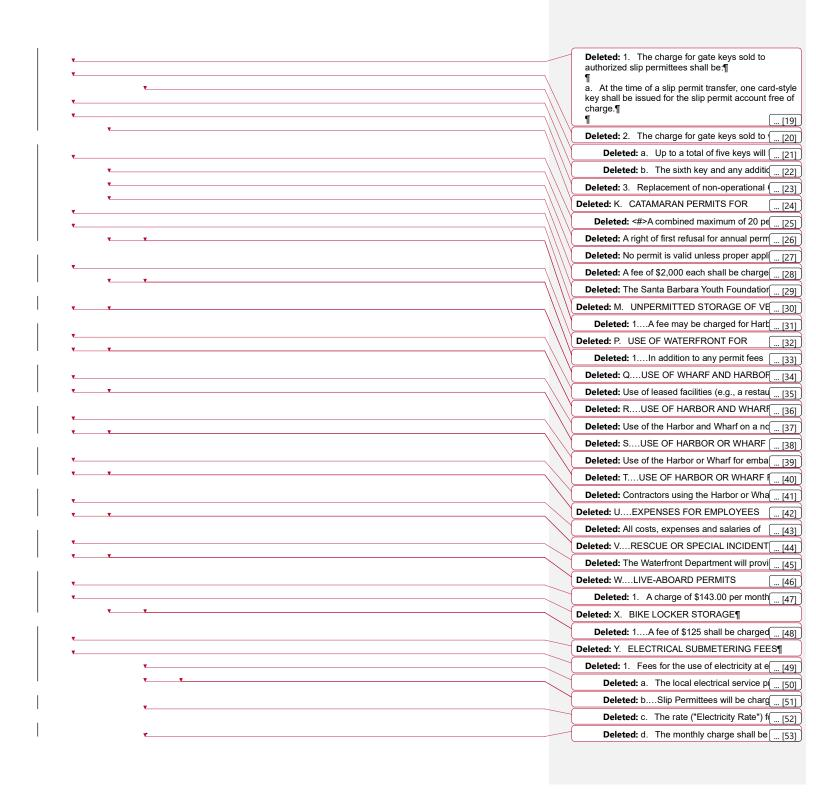
Unpermitted Vessel Daily Fee	\$50
Wharfage and Dockage	FY2026 Fee
City Pier for purpose of vessel repair or supply	\$.50 per linear foot
Hoists One and Three	\$.50 per 10 Minutes
Hoist Two	\$.50 per 10 Minutes
Hoist Four/Stiff-Leg	\$.75 per 10 Minutes
Non-Emergency Harbor Patrol Services	FY2026 Proposed Fee
Non-Emergency Harbor Patrol Services	
	Rate to be administered based on current Waterfront hourly service rates for labor and
	equipment
Use of Waterfront for Commercial Activity	FY2026 Fee
Waterfront Workforce Support or Control	Based on Established Hourly or Salary Rates
Movie Feature Filming	\$1,500 per day
TV, Movie or Commercial Filming	\$1,200 per day
Commercial Photography (still)	\$500 per day
Commercial Displays or Demonstrations	\$500 per day plus 20% of gross sales
Aquatic Activity or Exhibit	\$100 per day
Commercial classes, activities, or educational	\$50 Per Day
programs- 3 hours Max per Day	No share with valid de surrentation
Student Film or Still Photoshoot	No charge with valid documentation
Hankan O Castand Fastival Fast Vandan Casa	Line to 6225 of the EUC For
Harbor & Seafood Festival Food Vendor Space with Electricity	Up to \$225 plus EHS Fee
Harbor & Seafood Festival Food Vendor Space	Unito \$200 plus EHS Ego
without Electricity	Up to \$200 plus EHS Fee
Harbor & Seafood Festival Craft Vendor Space	Up to \$225
with Electricity	<u> </u>
Harbor & Seafood Festival Craft Vendor Space	Up to \$200
without Electricity	
Nautical Swap Meet Vensor Space	<u>\$25</u>
Use of Waterfront for Private Non-Commercial	FY2026 Fee
Activity	
Private Events- Corporate and Individual, in	Capacity up to 50 people : \$108 per hour
Waterfront Facilities (Harbor or Stearns Wharf) 2	Capacity up to 150 people: \$143 per hour
hour minimum	
Cruise Ship Visits	<u>FY2026 Fee</u>
Embarking/Debarking of Cruise Ship Passengers	\$15 per passenger
<500 Cruise Ship Passengers	\$7,500 per visit
Cruise Ship Cancellation (31 Days or More Prior to	No Charge
Call)	
Cruise Ship Cancellation (15-30 Days Prior to Call)	\$2,500
Cruise Ship Cancellation (14 Days or Less Prior to	\$6,500
Call for Ships with a passenger capacity of 1,000	
or less passengers)	
Cruise Ship Cancellation (14 Days or Less Prior to	<u>\$7,500</u>
Call for Ships with a passenger capacity of 1,001	
to 2,000 passengers)	

4	Formatted Table
+	Formatted Table
4	Formatted Table
	Tomattee Table

	All costs, expenses and salaries of Department employees specifically incurred because of
	special activity permitted shall be borne by the
	permittee in addition to any permit fee.
Printed Pages	<u>FY2026 Fee</u>
Harbor Patrol Incident Reports, Leases, Permits	\$.20 per page
and other miscellaneous documents	
<u>Live Aboard Permits</u>	<u>FY2026 Fee</u>
Monthly	\$143
Annual Inclusion and Maintenance of Live-Aboard	<u>\$50</u>
Wait List	
Bike Locker Storage [Live-Aboards Only]	<u>FY2026 Fee</u>
Annual Bike Storage Locker	<u>\$150</u>
Monthly Prorated Fee	<u>\$20</u>
Annual Inclusion and Maintenance of Bike Locker Wait List	\$50
Electrical Marina Submetering	FY2026 Fee
Monthly	\$0.16 per KWh per vessel
Fresh Water and Ice for Vessels	FY2026 Fee
Water	\$15.50 per thousand gallons, w/ Wharfage
Water Minimum Charge	\$15.50
Ice	\$.20 per LB. 200 LB minimum
Return Checks for NSF or Other	FY2026 Fee
NECULI CHECKS TO 1935 OF OTHER	
-	\$25
Meeting Room Rentals	FY2026 Proposed Fee
Meeting Room Rentals	FY2026 Proposed Fee \$75 per hour or any part of/\$500 per day
Meeting Room Rentals	FY2026 Proposed Fee \$75 per hour or any part of/\$500 per day maximum for commercial and/or private non
Meeting Room Rentals	FY2026 Proposed Fee \$75 per hour or any part of/\$500 per day
Meeting Room Rentals	\$75 per hour or any part of/\$500 per day maximum for commercial and/or private non ocean dependent uses.
Meeting Room Rentals	FY2026 Proposed Fee \$75 per hour or any part of/\$500 per day maximum for commercial and/or private non
Meeting Room Rentals	\$75 per hour or any part of/\$500 per day maximum for commercial and/or private non ocean dependent uses.  \$30 per hour or any part of/\$150 per day
Meeting Room Rentals	\$75 per hour or any part of/\$500 per day maximum for commercial and/or private non ocean dependent uses.  \$30 per hour or any part of/\$150 per day maximum for commercial and/or private, ocean dependent activities.
Meeting Room Rentals  Marine Center Classroom	\$75 per hour or any part of/\$500 per day maximum for commercial and/or private non ocean dependent uses.  \$30 per hour or any part of/\$150 per day maximum for commercial and/or private, ocean dependent activities.  \$10 Per hour or \$50 per day for non-profit
	\$75 per hour or any part of/\$500 per day maximum for commercial and/or private non ocean dependent uses.  \$30 per hour or any part of/\$150 per day maximum for commercial and/or private, ocean dependent activities.  \$10 Per hour or \$50 per day for non-profit ocean dependent organizations conducting
	\$75 per hour or any part of/\$500 per day maximum for commercial and/or private non ocean dependent uses.  \$30 per hour or any part of/\$150 per day maximum for commercial and/or private, ocean dependent activities.  \$10 Per hour or \$50 per day for non-profit
	\$75 per hour or any part of/\$500 per day maximum for commercial and/or private non ocean dependent uses.  \$30 per hour or any part of/\$150 per day maximum for commercial and/or private, ocean dependent activities.  \$10 Per hour or \$50 per day for non-profit ocean dependent organizations conducting
	\$75 per hour or any part of/\$500 per day maximum for commercial and/or private non ocean dependent uses.  \$30 per hour or any part of/\$150 per day maximum for commercial and/or private, ocean dependent activities.  \$10 Per hour or \$50 per day for non-profit ocean dependent organizations conducting ocean educational classes or courses.  \$100 Refundable Cleanup Deposit  \$65 per hour in excess of security deposit for
	\$75 per hour or any part of/\$500 per day maximum for commercial and/or private non ocean dependent uses.  \$30 per hour or any part of/\$150 per day maximum for commercial and/or private, ocean dependent activities.  \$10 Per hour or \$50 per day for non-profit ocean dependent organizations conducting ocean educational classes or courses.  \$100 Refundable Cleanup Deposit
	\$75 per hour or any part of/\$500 per day maximum for commercial and/or private non ocean dependent uses.  \$30 per hour or any part of/\$150 per day maximum for commercial and/or private, ocean dependent activities.  \$10 Per hour or \$50 per day for non-profit ocean dependent organizations conducting ocean educational classes or courses.  \$100 Refundable Cleanup Deposit  \$65 per hour in excess of security deposit for
	\$75 per hour or any part of/\$500 per day maximum for commercial and/or private non ocean dependent uses.  \$30 per hour or any part of/\$150 per day maximum for commercial and/or private, ocean dependent activities.  \$10 Per hour or \$50 per day for non-profit ocean dependent organizations conducting ocean educational classes or courses.  \$100 Refundable Cleanup Deposit  \$65 per hour in excess of security deposit for cleanup cost.
	\$75 per hour or any part of/\$500 per day maximum for commercial and/or private non ocean dependent uses.  \$30 per hour or any part of/\$150 per day maximum for commercial and/or private, ocean dependent activities.  \$10 Per hour or \$50 per day for non-profit ocean dependent organizations conducting ocean educational classes or courses.  \$100 Refundable Cleanup Deposit  \$65 per hour in excess of security deposit for cleanup cost.  Use of Waterfront meeting rooms by other
	\$75 per hour or any part of/\$500 per day maximum for commercial and/or private non ocean dependent uses.  \$30 per hour or any part of/\$150 per day maximum for commercial and/or private, ocean dependent activities.  \$10 Per hour or \$50 per day for non-profit ocean dependent organizations conducting ocean educational classes or courses.  \$100 Refundable Cleanup Deposit  \$65 per hour in excess of security deposit for cleanup cost.  Use of Waterfront meeting rooms by other City Departments or non-profit ocean







Deleted: Z. CHARGES FOR DELIVERY OF FRESH WATER AND ICE TO VESSELS¶

¶
1. Rates for fresh water delivered to vessels at floats, wharves or piers in the Santa Barbara Harbor shall be

as follows:

| Deleted: a. \$15.50 per thousand gallons,

including wharfage.¶

b. \$15.50 is the minimum charge.¶

**Deleted:** 2. The fee for ice shall be \$0.15 per pound, 200 pounds minimum.¶

## **Deleted:** AA. RETURNED CHECK FEE¶

A returned check fee equal to fees charged by the City Finance Department shall be charged to the maker of any check that is not honored by the bank due to nonsufficient funds or other reasons.¶

#### Deleted: BB. MEETING ROOM FEES¶

Fees for the use of the Marine Center Classroom, Waterfront Community Meeting Room, or Waterfront Conference Room shall be:¶

\$50 per hour/\$200 per day maximum for commercial and/or private non-ocean related users.

¶
2. \$25 per hour/\$100 per day maximum for commercial and/or private, ocean related activities.¶

3. \$25 per hour/\$100 per day maximum for non-profit and educational institutions where food and/or drinks are consumed.¶

¶

4. \$15 per hour/\$50 per day maximum for non-profit and educational institutions where food and/or drinks are not consumed.¶

¶

5. Use of Waterfront meeting rooms by other City Departments will be charged at the rates noted above in #3 and #4 unless expressly waived by the Waterfront Director.¶

1

6. There will be no charge for non-profit ocean related organizations with the Waterfront Director's approval.¶

Deleted: 7. A refundable security deposit of \$100 is required from all room users unless expressly waived by the Waterfront Director. Any cleaning costs in excess of the security deposit will be charged to the user. The cleaning fee will be charged at \$45 per hour. Any room damage will be charged to the user.¶

#### WATERFRONT PARKING FEES AND HOURS OF OPERATION

Santa Barbara Municipal Code Section 10.44.152 provides for the establishment of fees in municipally owned parking lots, and the Board of Harbor Commissioners of the City of Santa Barbara has recommended adoption of the fees charged for Waterfront Parking as set forth below.

- A. PARKING FEES AND HOURS OF OPERATION IN THE WATERFRONT AREA PARKING LOTS
  - Fees for parking in the La Playa East and La Playa West Lots shall be \$3.50
    per hour with a maximum charge of \$20.00 per vehicle during one day's
    hours of operation. Dates and Hours of operation are subject to the
    conditions of the Joint Powers Agreement between the City and Santa
    Barbara City College.
  - 2. Fees for parking at the Cabrillo East, Cabrillo West, Harbor West, Garden Street, Leadbetter, Harbor Valet Lot, and Palm Park Parking Lots shall be \$3.50 per hour with a maximum charge of \$20.00 per vehicle during one day's hours of operation. A Self-Pay Parking Management System shall operate year-round. Hours of operation for all Waterfront Area Parking Lots including Stearns Wharf from 8:00 a.m. to 10:00 p.m. daily, including weekends and holidays.
  - The fee for parking at the Harbor Parking Lot shall be \$3.50 per hour with a maximum charge of \$20.00 per vehicle per 24 hours of parking. Hours of operation are 24 hours per day, year-round.
  - 4. The City Administrator or his/her designee may make minor adjustments to fee collection, hours of enforcement, and operation for efficient administration and may change enforcement and collection when inclement weather, emergencies, or special events so dictate.
  - 5. Annual parking permits exempting permit holders from hourly parking fees at all Waterfront Parking Lots, except Stearns Wharf, shall be available to the general public at a rate of \$145.00 per calendar year. Annual parking permits shall only be issued for vehicles not exceeding the size limitations set forth in Chapter 17.36 of the Municipal Code. The City Administrator or his/her designee may grant written waivers to the vehicle size limitation provided in Chapter 17.36 of the Municipal Code for parking in the Harbor Parking Lot, based on ocean-related or ocean-dependent priority need. Vehicle owners granted a waiver must purchase one ocean dependent parking permit equal in cost to one general parking permit or one slip permittee annual parking permit plus a \$50.00 Oversized Vehicle fee.
  - Parking permits exempting Harbor slip permittees from parking fees shall be available at \$145.00 per calendar year with a limit of one parking permit per slip permit. All slip permittee parking permits issued under this section

shall require proof of California vehicle registration in slip permittee's name prior to issuance.

- 7. <u>In the event a parking permit is lost, stolen, or damaged, a \$20.00 replacement permit fee will be charged per occurrence.</u>
- 8. The charge for boat trailers using the launch ramp shall be \$3.50 per hour with a maximum charge per trailer of \$8.00 per 24 hours of parking. Such charges shall be in addition to charges applied to the towing vehicle.
- 9. A wash-down fee of \$1.00 for 5 minutes will be charged at the launch ramp.
- The charge for a boat trailer exiting a parking lot without a time dated parking ticket shall be \$32.00 (four times the maximum daily boat trailer charge).
- An entry fee not to exceed \$20.00 may be charged under special circumstances or for special events where it is anticipated that charging on entry will be more efficient than collecting the fee on exit. The Waterfront Director is authorized to make the determination.
- Fees for an oversized vehicle parking in Leadbetter, Harbor West, Garden Street, or the Palm Park lot shall be double the normal parking fee charged for regular sized vehicles in those lots.
- B. MAXIMUM 72-HOUR PARKING LIMIT FOR VEHICLES IN THE HARBOR PARKING LOT
  - 72-Hour Restriction Exceptions In accordance with Santa Barbara Municipal Code Section 17.36.
  - 2. Long Term Parking Payment of Fees: Any person wishing to park a vehicle in the Harbor Parking Lot over the 72-Hour limit, may be allowed to do so if the vehicle owner has a valid Waterfront slip permittee's parking permit or the vehicle owner registers with the Waterfront Parking Office prior to leaving the vehicle in the Harbor Parking Lot.
  - 3. In the event a vehicle is parked, stopped, or left standing in the Harbor Parking Lot in excess of a consecutive period of 72 hours without a valid slip permittee parking permit, and has not registered with the Waterfront Parking Office in advance, the vehicle may be cited and any member of the Police Department authorized by the Chief of Police may remove the vehicle from the Harbor Parking Lot in the manner and subject to the requirements of the Vehicle Code.
  - The Waterfront Director shall post appropriate notices at the entrances to the Harbor Parking Lot advising the public of the requirements of this Resolution.

**Deleted:** All vehicles parking in the above-defined lots are subject to all applicable State and Municipal ordinances and codes.

#### Deleted: ¶

11. Fees and charges in all Waterfront Parking Lots shall be calculated based on the number of regular sized parking stalls used or any fraction thereof.¶

Deleted: 12

Deleted: 13

#### C. STEARNS WHARF PARKING FEES

#### 1. Stearns Wharf Parking Fees

- a. 90 Minutes of free parking upon entry onto Stearns Wharf per one day's hours of operation. After the 90-minute free parking period, fees of \$4.00 per hour or part of an hour are applicable as stated in Section C 1. Paragraph (b). Persons with disabilities who display valid disabled placards or plates will receive 2 ½ hours (150 minutes) of free parking. After the 2 ½ hour free parking period, fees of \$4.00 per hour or part of an hour are applicable as stated in Section C 1. Paragraph (b).
- b. The rate for parking a motor vehicle on Stearns Wharf shall be \$4.00 per hour or fraction thereof with a maximum charge of \$40.00 per vehicle during one day's hours of operation.

### D. ALL PARKING LOTS

- Fee for failure to surrender entrance ticket upon exiting shall be \$60.00 per occurrence at Stearns Wharf and Harbor Parking Lots.
- All vehicles must park within the boundaries of marked parking stalls.
   Vehicles parked horizontally, diagonally, or across existing marked parking stalls shall be subject to citation.
- 3. The owner of a vehicle parked in a Waterfront Parking Lot operated by a Self-Pay Parking Management System not properly displaying a valid Self-Pay receipt or displaying an expired receipt shall be subject to a fee penalty as follows:
  - a. Vehicles not exceeding size limitations as set forth in Santa Barbara Municipal Code 17.36 shall be charged \$30.00 per violation.
  - b. Oversized vehicle exceeding the size limitations as set forth in Santa Barbara Municipal Code 17.36 shall be charged \$50.00 per violation.
- 4. The fee to reserve parking stalls for Events shall be \$25.00 per parking stall, per day in all Waterfront parking lots, except Stearns Wharf where the fee shall be \$45.00 per parking stall, per day. A \$300.00 refundable clean-up deposit shall be required for all caterer vehicles and equipment operating in a Waterfront Parking Lot. Approval of an Event parking reservation is at the sole discretion of the Waterfront Director. Additional information regarding Events can be found in the Department's Event Parking Reservation General Guidelines & Policy.

#### **COMMERCIAL CANNABIS BUSINESSES** Commented [BB1]: 3% across board changes **SCHEDULE OF FEES** Application Fee \$7,111 Deleted: 6,904 Initial Year Compliance Fee for all Commercial Businesses with the exception of \$7,927 Deleted: 7,697 Manufacturers Initial Year Compliance Fee for Manufacturers \$9,771 Deleted: ,9487 \$<u>7,511</u> Annual Permit Renewal Fee for all Commercial Businesses with the exception Deleted: 7,292 of Manufacturers Annual Permit Renewal Fee for Manufacturers \$9,355 **Deleted:** 9,083 Minor Permit Amendment \$<u>908</u> Deleted: 882 \$3,028 Major Permit Amendment Deleted: 2,940 Deleted: 5,292 Relocation Request \$<u>5,451</u>

### **CITY CLERK FEES**

# **CERTIFICATION FEE**

A fee is charged for the certification of public records. **COPYING CHARGES** California Government Code Section 6253(b) allows an agency to charge a copying fee covering the direct cost of duplication. General Photocopying (See the General Copy Fee section under Finance Administrative Fees) California Government Code Section 81008 allows an agency to charge fees for the copying and/or retrieval of statements filed pursuant to the Political Reform Act. Campaign Statements/Statements of Economic Interest, Photocopying ..\$0.10/image Retrieval of Statements which are 5 or more years old......\$5.00 COUNCIL MEETING VIDEO DUPLICATION A fee is charged for the duplication of a Council meeting video. Blank CD or DVD ...... \$1.50 DOMESTIC PARTNERSHIP REGISTRY City Council Resolution No. 97-055, adopted June 3, 1997, established administrative procedures and a fee schedule for the registration of domestic partnerships. Filing of Affidavit of Domestic Partnership .......\$35.00 Filing of Statement of Termination .......\$10.00

Confirmation of Registration of Domestic Partnership in another community ... \$25.00

# **INITIATIVE FILING FEE**

The California Elections Code requires the proponents of any initiative petition to file with the City Clerk a Notice of Intent to circulate petitions and to pay a fee. (Elections Code section 9202.)

Notice of Intention Filing ......\$200.00

The filing fee for the Notice of Intention will be refunded to the filer if, within one year of the filing, the City Clerk certifies the sufficiency of the petition.

### **LIFE CERTIFICATES**

A fee is charged to complete a Life Certificate.

Life Certificate.....\$3.00

# MUNICIPAL CODE COPIES, UPDATE SUBSCRIPTIONS

Fees are charged for the printing and mailing of Municipal Code copies and updates.

Deleted: 640

Deleted: 125

Deleted: 200

Deleted: 220

Deleted: 125

Deleted: 00

# CITY TV VIDEO DUPLICATION FEES

The City of Santa Barbara televises and videotapes public meetings and produces video programs of public interest, copies of which are available to the public upon request.

Video duplication/download fee	\$ 2	24.00
Blank DVD or Blu-Ray Disc	\$	1.00
8 qb Flash Drive	\$	6.00

**Commented [KV1]:** No proposed fee changed submitted for FY26.

# FINANCE ADMINISTRATIVE FEES

Per Section 2.23.040 of the City of Santa Barbara Municipal Code, the Finance Department is responsible for administration of matters pertaining to accounting and reporting of fiscal affairs for the City. In administering these matters, the following fees will be established:

Local governments are permitted, but not required, to accept credit and/or debit cards as a form of payment. As a convenience to our customers, the City of Santa Barbara facilitates the use of credit cards.

Effective July 1, 2024, a (4%) managed service fee will be applied to all credit card purchases made for municipal services and programs through the City of Santa Barbara. This fee will apply specifically to credit card payments made to the City for programs and services such as utility billing payments made through electronic means, and various other City permits and program fees. This fee will help offset third party payment processor credit card payment fees and is not revenue to the City.

We appreciate your understanding and continued support.

Declined Check Payment Fee - If a check payment is returned by the banking institution for insufficient funds, the following fees will be assessed:

The first occurrence	not to exceed \$25
The second and any subsequent occurrence	not to exceed \$35

# General Copy Fees:

Up to 11x17 black and white	\$0.10 per page
Up to 11x17 color	\$0.20 per page

Delinquency Fee: \$15.00 per account, per month, for any billing period in which a delinquent unpaid balance exists.

# **BUSINESS PERMIT FEES**

Pursuant to the Municipal Code sections noted below, the City has established the following schedule of fees for business permits. These fees are intended to recover the costs associated with the administration, enforcement, and regulation of businesses operating within the City, and are necessary to ensure compliance with applicable laws and ordinances.

Circus/Carnival Permit	Municipal Code Chapter 5.72	\$150.00
Coin Operated Device Permit	Municipal Code Chapter 5.64	\$100.00
Firearm Dealer License	Municipal Code Chapter 9.36	\$130.00
Fortune Teller Permit	Municipal Code Chapter 5.40	\$260.00
Handbill Distribution Permit	Municipal Code Chapter 5.24	\$10.00
Pedicab Operator Permit	Municipal Code Chapter 5.28	\$180.00
Pedicab Owner Permit	Municipal Code Chapter 5.28	\$180.00
Secondhand Dealer/Pawnbroker License	Municipal Code Chapter 5.44	\$210.00
Table on Public Sidewalk Permit	Municipal Code Chapter 5.09	\$10.00
Tobacco Retailer License	Municipal Code Chapter 9.21	\$50.00
Towing Permit	Municipal Code Chapter 5.30	\$210.00

### **HUMAN RESOURCES FEES**

The City of Santa Barbara provides fingerprints and background check services to the public.

The charges for providing these services shall be as follows:

• LiveScan Service Rolling Fees

\$35.00 Rolling Fee, \$32.00 DOJ Livescan Fee \$17.00 FBI Livescan Fee \$3.00 Printing Fee

\*Additional or other fees may apply based on Department of Justice Applicant Fingerprint Processing Fees, found here: https://oag.ca.gov/fingerprints/forms

Deleted: <#>The City of Santa Barbara tests applicants for City positions. In some cases, the number of applicants for examinations exceeds one hundred, greatly exceeding the number of position vacancies. The costs for conducting exams with greater than one hundred applicants are a significant expenditure.¶

¶ The Assistant City Administrator may establish a charge of \$10.00 per applicant for examinations where the number of applicants is expected to exceed 100 applicants.¶

**Deleted:** Fingerprint Cards/ **Deleted:** \$15.00 Non-profit

Deleted: All Others

Deleted: \$15.00 for each additional ink card